

Barwon Timber is one of the few mills capable of making custom cutters to produce bespoke and restoration architraves and timber profiles. We do this at our Geelong Mill.

**Barwon Timber** is capable of machining a number of timber profiles in a range of species at our Geelong mill.

Barwon Timber has a number of standard architrave and skirting profiles. If you require something not in our folio, we are capable of machining bespoke architraves, skirtings and timber profiles.

Fore more information, please contact our timber or showroom sales teams. Profiles shown in this folio are not to scale and sizing may vary.

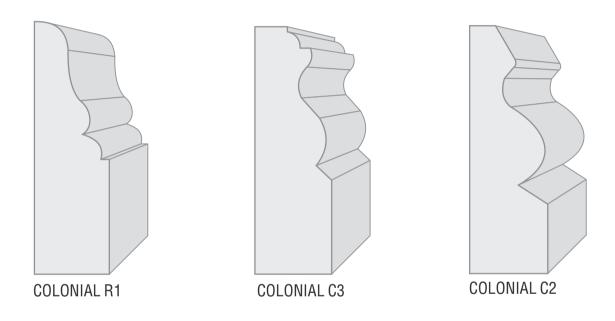
50 Fellmongers Road, Breakwater 3219

ph 03 5229 0080

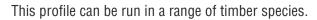
enquiries@barwontimber.com.au



## colonial

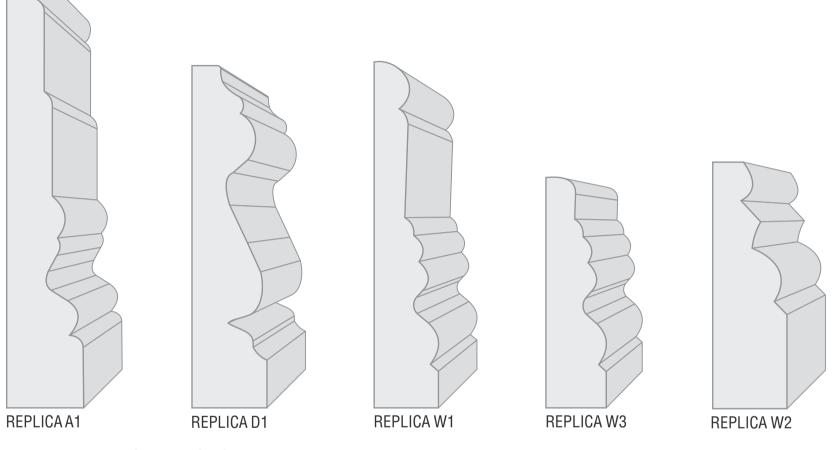


<b>PROFILE</b>		65 x 19	85 x 19	90 x 19	135 x 19	140 x 19	185 x 19	190 x 19	215 x 19	215 x 19
COLONIAL	R1									
COLONIAL	C2									
COLONIAL	C3									
HARDWOOD										
PINE										

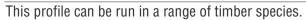




# replica

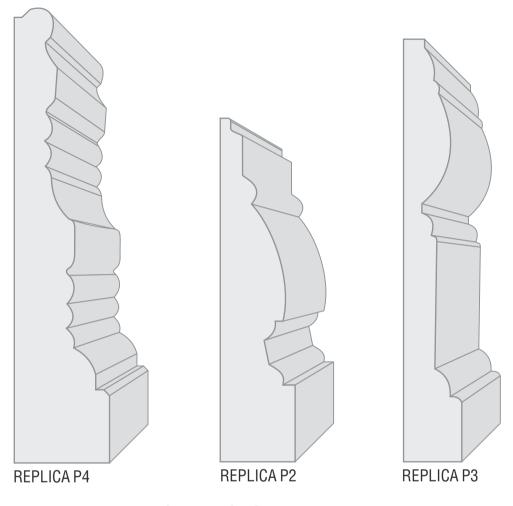


PROFILE		65 x 19	85 x 19	90 x 19	115 x 19	135x19	140 x 19	190 x 19	215 x 19
REPLICA	A1								
REPLICA	D1								
REPLICA	W1								
REPLICA	W2								
	W3								
HARDWOOD									
PINE									





# replica

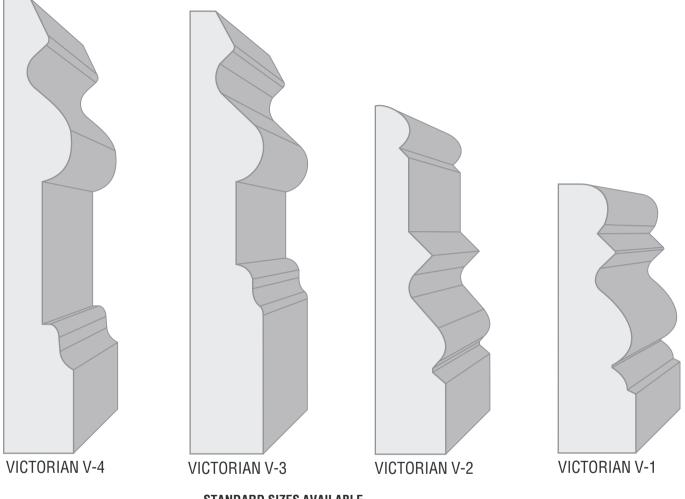


### STANDARD SIZES AVAILABLE

PROFILE		85x19	90x19	135x19	140x19	190x19	215x19	120x28
REPLICA	P2							
REPLICA	P3							
REPLICA	P4							
HARDW00D								
PINE								



## victorian

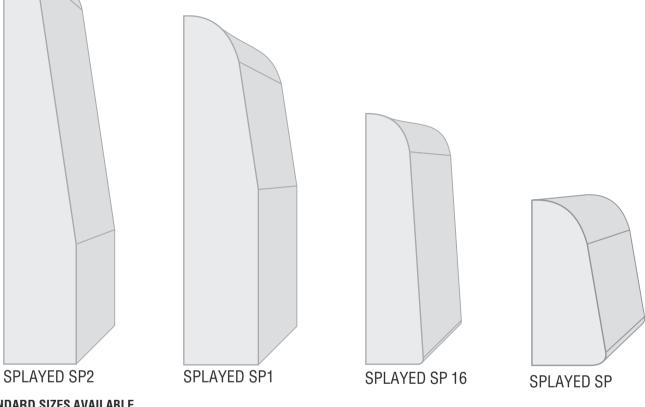


### STANDARD SIZES AVAILABLE

PROFILE		65x19	85x19	90x19	135x19	140x19	190x19	215x19	240x19
VICTORIAN	V-1								
VICTORIAN	V-2								
VICTORIAN	V-3								
VICTORIAN	V-4								
HARDWOOD									
PINE									

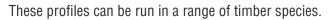


## lambs tongue & splayed



### **STANDARD SIZES AVAILABLE**

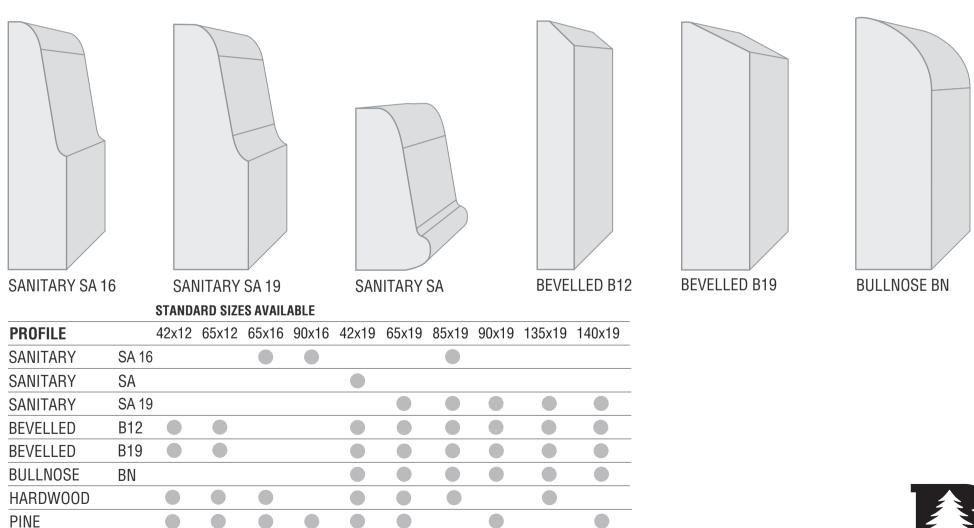
PROFILE		42x19	65x19	85x19	90x19	135x19	140x19	185x19	190x19
SPLAYED	SP								
SPLAYED	SP 1								
SPLAYED	SP 2								
SPLAYED	SP 16	6							
LAMBS TONGUE	EL1								
HARDW00D									
PINE									



LAMBS TONGUE L1

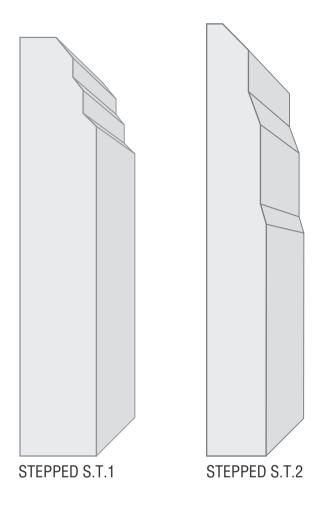


## sanitary, bullnose & bevel



These profiles can be run in a range of timber species.

## stepped

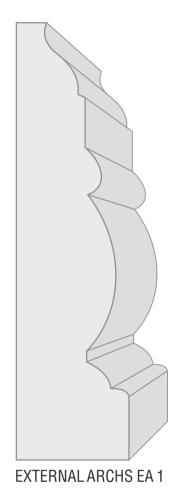


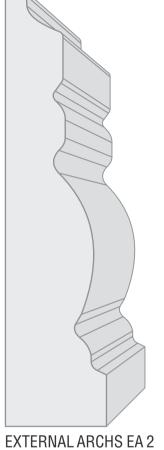
### STANDARD SIZES AVAILABLE

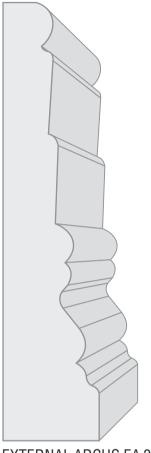
PROFILE		65x19	85x19	90x19	115x19	135x19	140x19	185x19	190x19
STEPPED	S.T.1								
STEPPED	S.T.2								
HARDWOOD									
PINE									



# external architraves







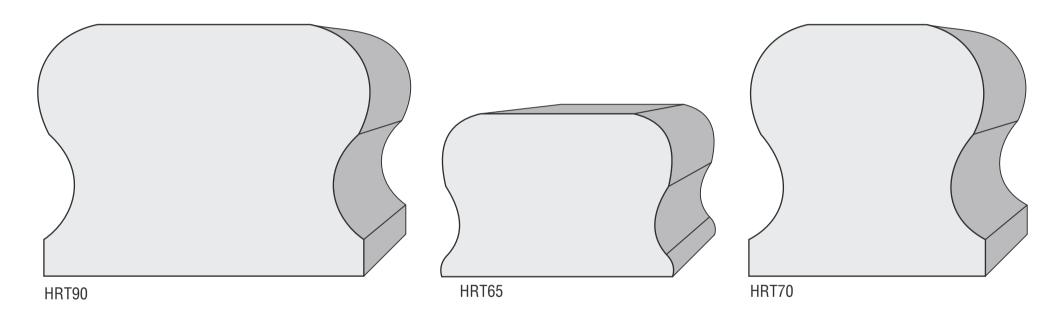
EXTERNAL ARCHS EA 3

### STANDARD SIZES AVAILABLE

01111121112 01220111111212
115 x 28 130 x 28
• •



## handrail

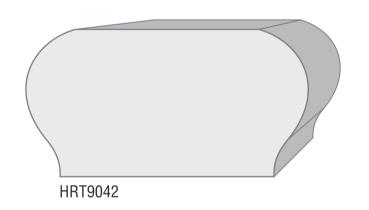


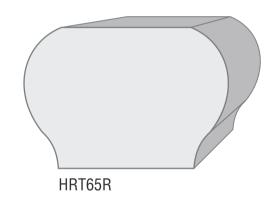
### STANDARD SIZES AVAILABLE

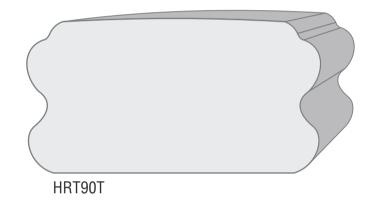
PROFILE	63x42	65x42	70x70	85x70	90x70
HRT90					
HRT65					
HRT70					
TREATED PINE					
OREGON					
HARDWOOD					



## handrail





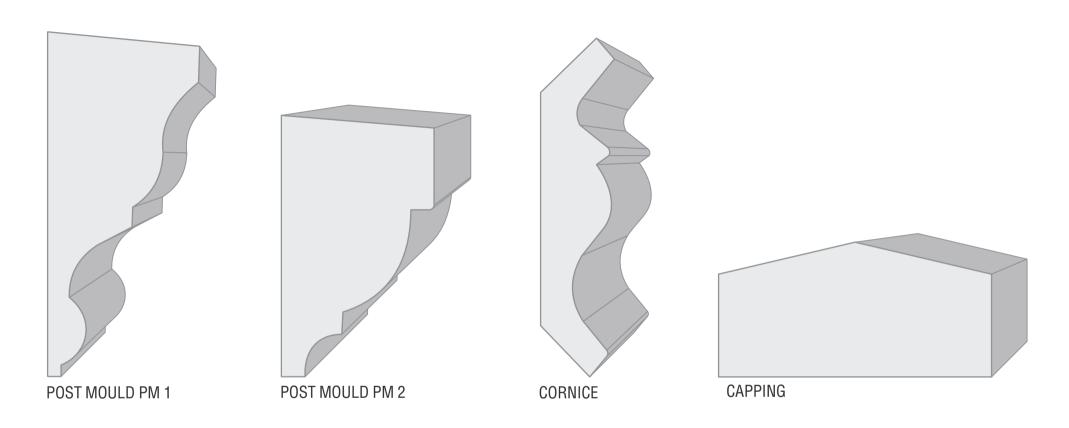


### **STANDARD SIZES AVAILABLE**

PROFILE	63x42	65x42	85x42	90x42
HRT9042				
HRT65R				
HRT90T				
TREATED PINE				
OREGON				
HARDW00D				



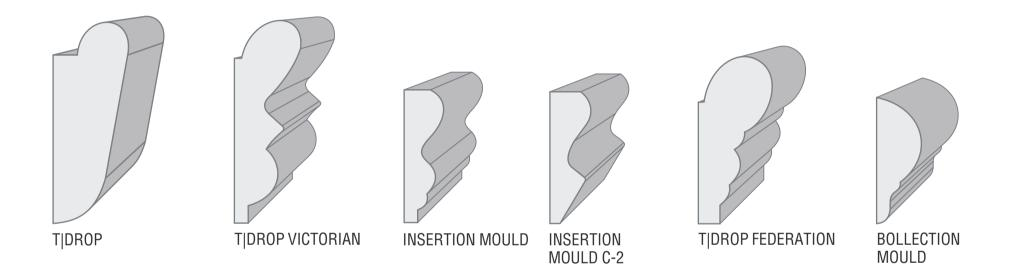
# post mould, cornice & capping



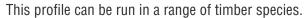
PROFILE	65x42	90mm	85x32	85x42	90x42	110x42
POST MOULD PM1   PINE   CEDAR						
POST MOULD PM2   PINE   CEDAR						
CORNICE   PINE   HARDWOOD   CEDAR						
CAPPING   TREATED PINE						
CAPPING   OREGON						



## picture rail

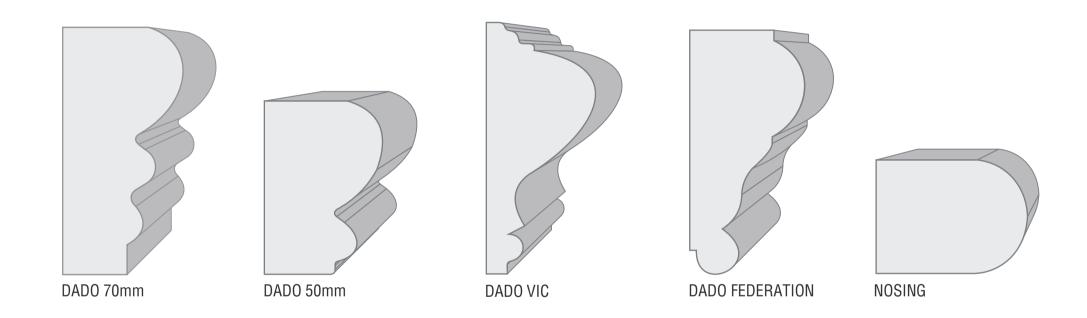


PROFILE		18x11	19x12	33x10	35x10	34x12	42x19	51x17	51x19
T DROP PIC. RAIL   PI	NE   HWD   CEDAR								
T DROP VIC. PIC. RAIL   PI	NE   HWD   CEDAR								
T DROP FED. PIC. RAIL   PI	NE   HWD   CEDAR								
INSERTION MOULD   PI	NE   HWD   CEDAR								
INSERTION MOULD C-2   PI	NE   HWD   CEDAR								
BOLLECTION MOULD   PI	NE								
BOLLECTION MOULD	HWD								

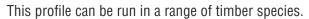




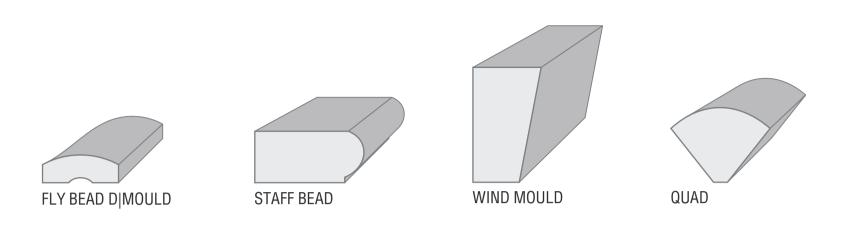
# dado & nosing

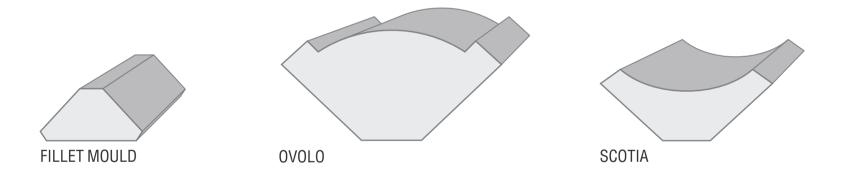


	40x30	45x30	60x30	64x30	65x28	65x30
PINE   HWD   CEDAR						
PINE   HWD   CEDAR						
PINE   HWD   CEDAR						
PINE   HWD   CEDAR						
PINE   HWD   CEDAR						
	PINE   HWD   CEDAR   PINE   HWD   CEDAR   PINE   HWD   CEDAR	PINE   HWD   CEDAR   PINE   HWD   CEDAR	PINE   HWD   CEDAR   PINE   HWD   CEDAR   PINE   HWD   CEDAR   PINE   HWD   CEDAR	PINE   HWD   CEDAR   PINE   HWD   CEDAR   PINE   HWD   CEDAR   PINE   HWD   CEDAR	PINE   HWD   CEDAR   PINE   HWD   CEDAR   PINE   HWD   CEDAR   PINE   HWD   CEDAR	PINE   HWD   CEDAR   PINE   HWD   CEDAR   PINE   HWD   CEDAR









PR0FILE PR0FILE		12mm	28x13	30 x 18	19mm	30mm	40mm
WINDMOULD	HWD   CEDAR						
QUAD	PINE   HWD   CEDAR						
FILLET MOULD	PINE   HWD   CEDAR						
FLY BEAD D MOULD							
STAFF BEAD							
SCOTIA							
OVOLO							



