HANDMADE IN GERMANY











Exhibition at area30, Löhne

SCHOCK INVENTED THE GRANITE SINK

Even after more than 35 years, 80% of all granite sinks made in the world today are manufactured using SCHOCK methods - that's 2 million granite sinks a year.

SCHOCK PREMIUM DESIGN

SCHOCK's material technology enables the realisation of exceptional designs. Premium sinks from SCHOCK have won numerous design awards over the years.

SCHOCK MATERIAL TECHNOLOGY

Since the invention of the granite sink, SCHOCK materials have been continually refined and set new standards. This innovative spirit is reflected in more than 90 patents.

SCHOCK MATERIAL - HARDER THAN GRANITE

The special SCHOCK production method makes CRISTALITE®® and CRISTADUR[®] ensure optimum safety when handling fresh food.

PROHYGIENIC21 - THE HYGIENE STANDARD

The patented surface quality of CRISTALITE[®] and CRISTADUR[®] ensure optimum safety when handling fresh food.

SCHOCK DIRT-REPELLENT EFFECT

The material's fine structure means dirt that could be a breeding ground for bacteria finds it impossible to stick to the surface.

Headquarters, Regen 👝

HANDMADE IN GERMANY





4

Dirt-repellent effect The dirt simply runs off.



Odour-free Leaves the surface free of smells. LGA 5421357

SCHOCK



Heat Resistant Up to 180°C



Food-safe Absolutely safe material. LGA 5631024



ProHygienic 21 Guaranteed, patented surface quality from SCHOCK.



Stain-resistant Food stains cannot

PRODUCT BENEFITS

SCHOCK sinks are up to 80% natural quartz sand. CRISTADUR® and CRISTALITE® have been specially developed for the demands of the kitchen. The rigours of everyday use vanish with hardly a trace.



CRISTADUR[®]EXTREME **CROSS-LINKED**





The sink and surrounding area is statistically the most frequently used part of the kitchen, so the rigours a sink has to withstand as people go about their daily chores are obviously especially great. But transportation to the customers is also a challenge for the packaging owing to the weight of the sink.

By ingraining a special fibreglass product in the bottom of the sink, SCHOCK has been able to increase the material's impact resistance several times over, with the organic fibres cross-linking the quartz casting compound even better and affording the material greater elasticity.

The effect can be compared with the difference between concrete (tough) and reinforced concrete (tough and flexible). Developed in-house by the materials research team, the technology is patent pending.

Formula, ingredients and production

SCHOCK

Filler: microfine quarz sand (about 0,03-0,3mm)

Glossy Surface

6

- Colour Purity
- Unbeatable easy to clean
- Binder: high quality, highly networked acryl
- Glossy surface and dirt repellent effect
- Other ingredients: colour paste
- Dirt repellent effect

Colour Purity









OVERALL SINK SIZE L1140mmx460mm

INCLUDED ACCESSORIES



OPTIONAL RECOMMENDED TAP

COLOUR OPTIONS

PD150B PD150S PD150W PD1500BZ MAGMA STONE POLARIS BRONZE

Conos Pro Tap 528006 4 Star Flow Rate 6L/min





SCHOCK WEMBLEY WD200

1160mm x 510mm

- Incredibly spacious with two large sinks.
- Designed with straight lines and appeal, this sink fits perfectly into any style of kitchen offering exceptional strength and durability.
- Pictured in Millenial Cliff.
- Taphole optional.

Optional Accessories (see page 19): (01)(23)(53)



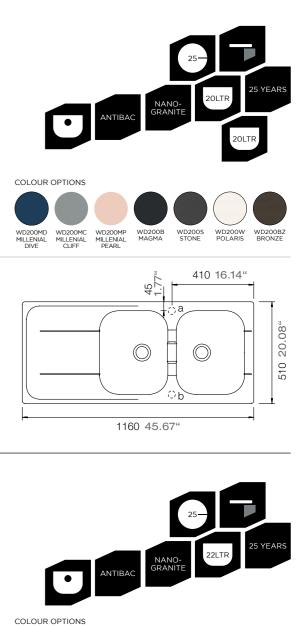
SCHOCK WEMBLEY WD100



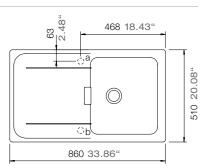
860mm x 500mm

- Exceptional material properties thanks to the CRISTADUR® dirt repellent effect.
- Pictured in Millenial Pearl
- Taphole optional.


Optional Accessories (see page 19): (01)(23)(53)







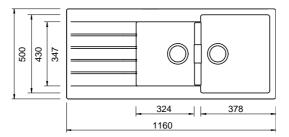
9



1160mm x 500mm

- Incredibly spacious with two large sinks and a sizable draining board.
- Designed with straight lines and appeal, this sink fits perfectly into any style of kitchen offering exceptional strength and durability.
- Pictured in Rouge.
- Taphole optional.

Optional Accessories (see page 19): (01) (23) (53) (48) (49)





SCHOCK **SIGNUS D100**



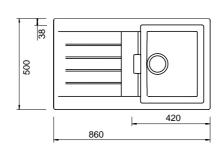
860mm x 500mm

- Exceptional material properties thanks to the CRISTADUR® dirt repellent effect.
- Pictured in Stone.
- Taphole optional.

Optional Accessories (see page 19): (01) (23) (53) (46) (47)









SCHOCK **HORIZONT N200**



860mm x 500mm

- Unique, patented designer overflow rounds off the modern look.
- The narrow design is perfectly suited to the modern kitchen suites in city and studio apartments offering exceptional strength and durability.
- Pictured in Polaris.
- Taphole optional.

Optional Accessories (see page 19): (01) (23) (37) (53) (48) (49)



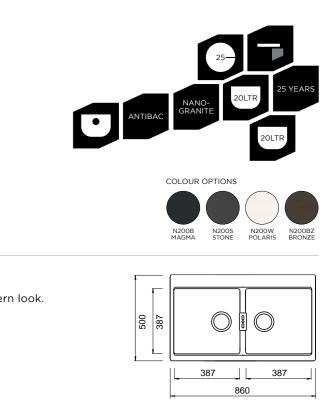
SCHOCK **HORIZONT N200U**

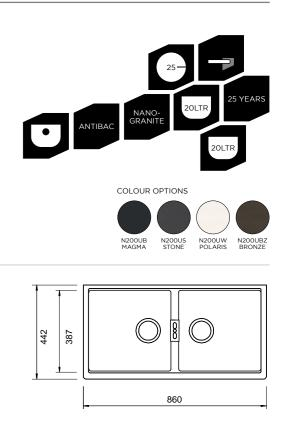


860mm x 442mm

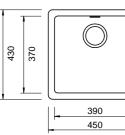
- A smooth design, straight lines to suit contemporary kitchen style.
- Remarkably easy to clean virtually impossible for dirt to stick to the surface thanks to the CRISTADUR® dirt repellent effect.
- Pictured in Bronze.

Optional Accessories (see page 19): (01) (37) (53) (48) (49)

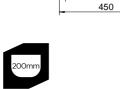










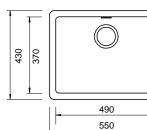


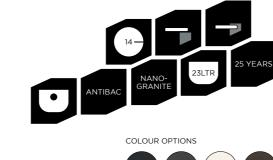




450mm x 430mm Optional Accessories: (see page 19) 03 44 01 54 53







SCHOCK **SOHO N120**

130 370 N120B MAGMA N120S STONE N120W N120BZ POLARIS BRONZE

COLOUR OPTIONS

N150S STONE

N150W POLARIS

N150BZ BRONZE

N150B

550mm x 430mm Optional Accessories: (see page 19) 03 44 01 54 53

- Remarkably easy to clean dirt finds it virtually impossible for dirt to stick to the surface thanks to the CRISTADUR dirt repellent effect.
- Offers exceptional strength and durability. Pictured in Stone.



SCHOCK **SOHO N150**

550mm x 430mm **Optional Accessories:** (see page 19) (03) (44) (55) (53)

- The smart external dimensions mean you can create a premium-quality look even in the smallest of kitchens with the undermount option.
- Stain resistant and inert. Pictured in Magma.

310 28 152 550



SCHOCK **SIGNUS N-100XL**

195mm

790mm x 500mm

- This modern sink has been designed due to the trend towards very large, deep bowls.
- The combination of classic design and ultra-modern materiality creates an exceptionally high-grade sink.
- The dimensions are perfectly suited to the modern kitchen in city and studio apartments.
- Taphole optional
- Pictured in Bronze.

Optional Accessories (see page 19): (01) (23) (53)



SCHOCK **SIGNUS N-100XLY**



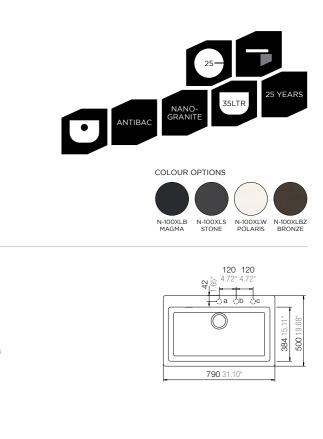
790mm x 454mm

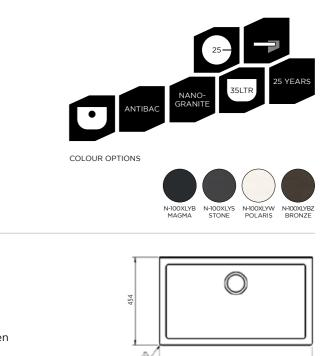
- This modern sink has been designed due to the trend towards very large, deep bowls.
- The combination of classic design and ultra-modern materiality creates an exceptionally high-grade sink.
- The dimensions are perfectly suited to the modern kitchen in city and studio apartments.
- Pictured in Magma.

Optional Accessories (see page 19): (01)(53)

• The smart external dimensions mean you can create a premium-quality look even in the smallest of kitchens with the undermount option. • Stain resistant and inert. • Pictured in Bronze.







14

EXTREMELY TOUGH AND SCRATCH-RESISTANT BYGIENE PROTECTION SYSTEM OPTIMUM EASE OF CARE MANNE IN CERMINI MADE IN CERMIN COLOUR-FAST AND FOOD-SAFE

CRISTALITE

CRISTALITEO® - a milestone in the granite sink market, the on-trend material from Schock, known around the world as the classic granite sink material. The new generation of the classic is a real winner, boasting improved attributes and an attractive range of colours.

Formula, ingredients and production

Filler: fine guarz sand (about 0.3-0.8mm) with special rounded grain shape from Germany

• Robustness and resistance

Binder: highest quality acryl

• Supreme everyday driving qualities through UV resistance and food authenticity

Production: use of polished, smoothed matted nickel shells back shrinkage effect produces high surface quality

• Low molding of surfaces

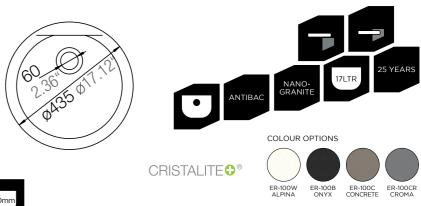




Optional Accessories: (see page 19) (01) (23)

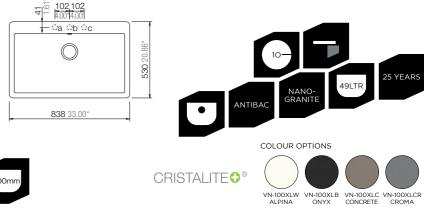
extremely durable.





SCHOCK EURO ER100 435mm x 435mm





SCHOCK VIRTUS VN100XL

838mm x 530mm

(see page 19) (01)

Optional Accessories:

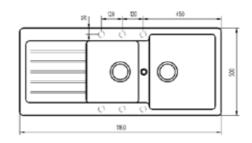
- laundry applications.
- Stain resistant. Pictured in Croma.



1160mm x 500mm

- The combination of classic design and ultra-modern materiality creates an exceptionally high-grade sink range. The quartz particles in CRISTALITE® PLUS provide longlasting protection against wear and make this sink range extremely durable.
- Taphole optional.
- Pictured in Onyx.

Optional Accessories (see page 19): (23)(01)





TYPOS TD100



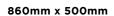
CRISTALITE®





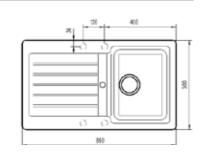


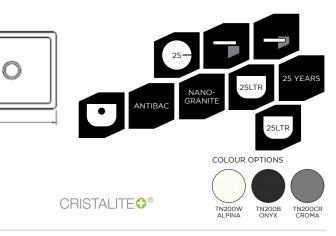




- The combination of classic design and ultra-modern materiality creates an exceptionally high-grade sink range. The guartz particles in CRISTALITE® PLUS provide longlasting protection against wear and make this sink range extremely durable.
- Taphole optional.
- Pictured in Alpina.

Optional Accessories (see page 19): 23 (01)





• The combination of classic design and ultra-modern materiality creates an exceptionally high-grade sink range. The quartz particles in CRISTALITE® PLUS provide long-lasting protection against wear and make this sink range

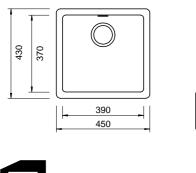
• Taphole optional for inset applications • Pictured in Onyx.

• The smart external dimensions mean you can create a premium-quality look even in the smallest of kitchens with the undermount option. • Stain resistant. • Pictured in Concrete.

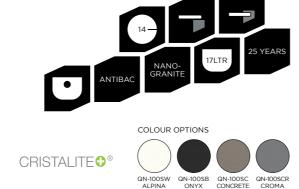
• Incredibly spacious bowl that can be used in both kitchen and







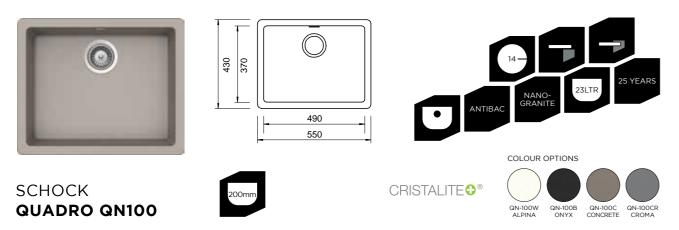
200mm



450mm x 430mm Optional Accessories: (see page 19) (03) (44) (01)

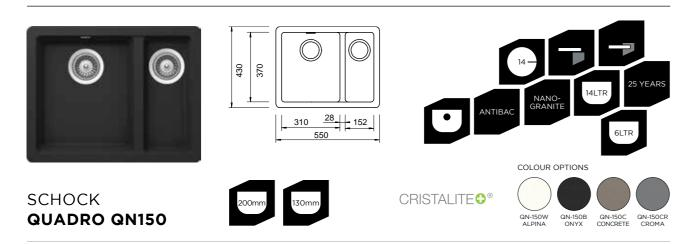
even in the smallest of kitchens with the undermount option.Stain resistant. • Pictured in Croma.

• The smart external dimensions mean you can create a premium-quality look



550mm x 430mm Optional Accessories: (see page 19) (03) (44) (01)

- Remarkably easy to clean dirt finds it virtually impossible for dirt to stick to the surface.
- Offers exceptional strength and durability. Pictured in Concrete.



860mm x 430mm

Optional Accessories: (see page 19) $\bigcirc 3 \bigcirc 44$

• The smart external dimensions mean you can create a premium-quality look even in the smallest of kitchens with the undermount option.

(37) 629064 BLACK GLASS CHOPPING BOARD (44) CBB386S CUTTING BOARD (46) 629371RG TRIM KIT ROSE GOLD (SUITABLE FOR D100) 629371BN TRIM KIT BRUSHED NICKEL (SUITABLE FOR D100) (47) (48) 629373RG TRIM KIT ROSE GOLD (SUITABLE FOR D200 + N200) (49) 629373BN TRIM KIT BRUSHED NICKEL (SUITABLE FOR D200 + N200) 54 629309RG/ 629309BN ROSE GOLD/ BRUSHED NICKEL TRIM KITS (SUITABLE FOR N100S/N120) 55 629320RG/ 629320BN ROSE GOLD/ BRUSHED NICKEL TRIM KITS (SUITABLE FOR N150) 50 629018 EASY CARE CLEANING KIT (5) 629019 EASY CARE BRIGHTENER (SUITABLE FOR WHITE SINKS) 53 629099 PRO CARE SET (SUITABLE FOR CRISTADUR SINKS)

ACCESSORIES

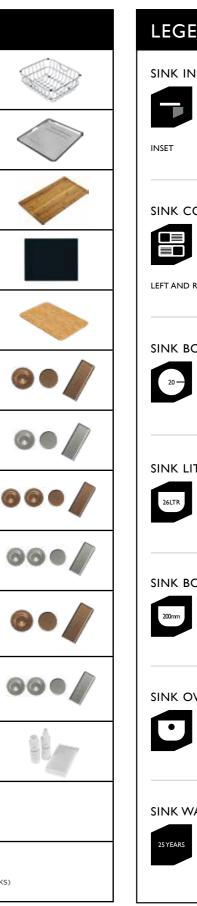
01 **DR006** STAINLESS STEEL DISH RACK

3 SLCB SLIDING BAMBOO CUTTING BOARD

03 DTA23 DRAIN TRAY

18

• Stain resistant. • Pictured in Onyx.





VICTORIA

Abey Head Office 57-81 Abey Rd Cobblebank Ph.039747 7777 Selection Gallery 335 Ferrars St Albert Park Ph: 03 8696 4000

NEW SOUTH WALES

Abey Selection Gallery 1E Danks St Waterloo Selection Gallery Ph: 02 8572 8500

QUEENSLAND

Office 33-35 Blue Eagle Dr Meadowbrook Ph: 07 34405500 Selection Gallery 94 Petrie Tce Brisbane Ph: 07 3369 4777

WESTERN AUSTRALIA

Selection Gallery 12 Sundercombe St Osborne Park Ph: 08 9446 8255

NORTHERN TERRITORY Ph: 1800 809 143

SOUTH AUSTRALIA Ph: 1800 809 143

TASMANIA Ph: 1800 809 143



www.abey.com.au