BARBELL STANDARD

Weight Plate Tree Bar Storage

Assembly Instructions



Package Contents

| | QTY | Description | | QI |
|---|-----|------------------|--------------|--------|
| Α | 2x | 24" legs | F | 8 |
| В | 1x | 20" base | G | 8 |
| С | 1x | 49.5" Upright | н | 8 |
| D | 2x | A-brackets | I | 4 |
| Е | 2x | Rectangle plates | J | 6 |
| | | | Κ | 6 2 |
| | | 0 | EARBELL STAN | • |

GGG⁴

TΥ Description

- 8x Bolts (15mm)
- Washers Зx
- Зx Hex nuts
 - Rubber feet 4x
 - Caps 6x
 - Wrenches (15mm) 2x

EK Not Pictured

IMPORTANT NOTE

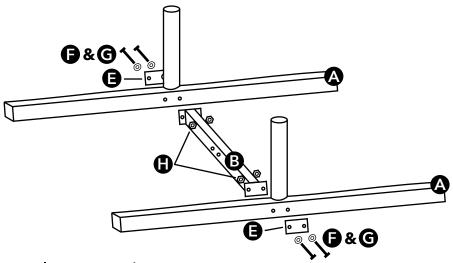
D

Load weights low and on both sides of the tree if you intend to store more than 250 pounds of plates for extended periods of time.

Items needed for Step 1:

| 2 x | А | 2 x | E | 4 x | I |
|------------|---|------------|---|------------|---|
| | | | | | |

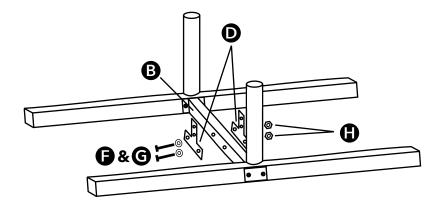
1x B 4x F, G, H 2x K



Instructions

Place washers **G** on bolts **F**. Put two bolts through each plate **E**. Bolts of one **E** pass through one of **A** and then through one side of **B**. Attach nuts **H** to bolts. Repeat for other side. Attach all four rubber feet **I** to ends of **A**. Ensure the legs are level, loosen **H** to adjust as needed.

Items needed for Step 2:2xD2xF, G, H2xK

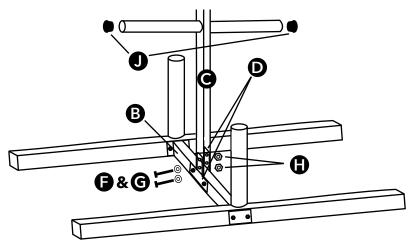


Instructions

Place washers **G** on bolts **F**. Place the two bolts through one of the plates **D**. Pass the two bolts through **B** (assembled Step 1), then through the other **D**. Tighten nuts **H loosely** (you'll tighten them in the next step).

Items needed for Step 3:

- 1x C 6x J
- 2x F, G, H 2x K



Instructions

Place washers **G** on bolts **F**. Rest **C** to sit level on **B**, directly in between the two loosely fastened **D**. Place the bolts through **D**, then **C**, and then out through the other **D**. Fasten nuts **H**, tightly, and then tighten the two loose nuts from Step 2. Insert all caps **J** into **C**.

Load up your weight tree and share

- 1. Load up your plates and bar/s
- 2. Snap some pictures
- 3. Show us your setup!

Storage Overview

6" Top Posts

- **12** 2.5 lb plates (each)
- 9 5 lb plates (each)
- 6 10 lb plates (each)

8" Middle Posts

- **12** 10 lb plates (each)
- 6 25 lb plates (each)
- 5 35 lb plates (each)

10" Bottom Posts

- 7 25 lb plates (each)
- 7 35 lb plates (each)
- 7 45 lb plates (each)

Olympic Bar Holders

- **2** 2" Olympic Bars



RBE/

PUNATE