

# **T40**

Performance may be reduced depending

size and composition, integration of tow

arm tools with cart providing adequate

Revolutionary Easy Exchange Battery

weight transfer, and other factors.

on the type of cart being towed, cart wheel

### Electric Walkie Tugger

Improve safety and productivity by reducing the strain involved in the transport of common industrial carts.

#### **TOWING CAPACITY**

1800kg

**EASY EXCHANGE Lithium Battery System** 24v 20AH battery fits into on-board dock and external 110V 10A charger.

#### **TRAVEL SPEED**

Variable from 0 to 4.8 km/h empty Variable from 0 to 3.2 km/h loaded

#### **WEIGHT**

283kg

#### **TIRES / CASTERS**

**DRIVE** 

(2) 2x 250x85 Pneumatic rubber tires

Stability casters

(2) 1x 250x85 polyurethane

#### **DRIVE**

24-Volt DC 0.5 PS

S2 60 minute rated electric drive motor with heavy duty transaxle housing.

#### **BRAKE**

Electromagnetic brake.

#### **CONTROLS & FEATURES**

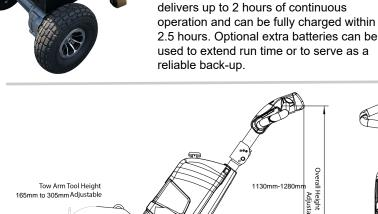
Ergonomic control head with (3) height adjustments accommodates different size operators. Wrap around hand guard, dual butterfly travel controls with infinitely variable forward and reverse travel control, reversing switch, key switch, battery discharge indicator and horn as standard equipment.

#### 180 DEGREE ARTICULATING TOW ARM

Spring loaded tow arm articulates for easy turning and comes with both a pin style and frame grab tools for easy integration with many common industrial carts.

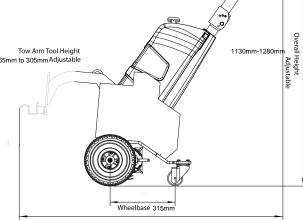




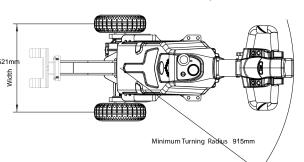


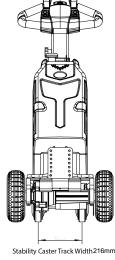
**PERFORMANCE** 

**DUTY CYCLE** 









Drive Tire Track Width 429mm

## Maximum gradeability 3% Loaded

10% Unloaded

