EICHHOLTZ **HE**

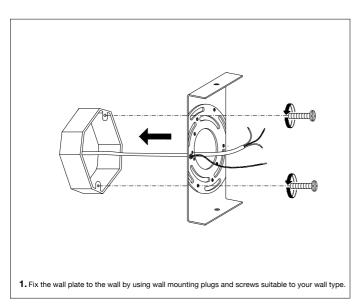
Assembly instruction

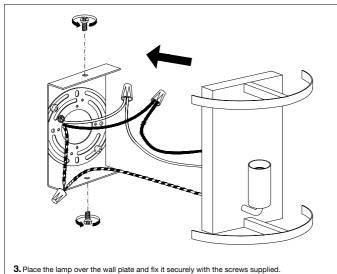
115668UL Wall Lamp Blason Single

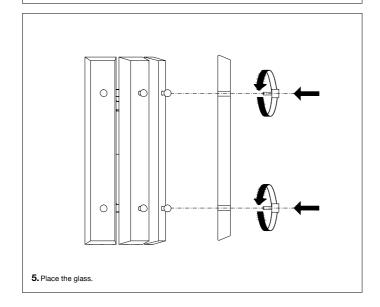
Attention!

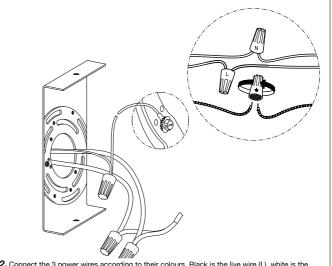
Turn off the electricity supply at the main circuit panel before installing. Do not connect the electricity supply until your luminaire is fully assembled and installed. **Care instructions:**

Wipe with a soft cloth, do not use chemicals or abrasive cleaning materials.









2. Connect the 3 power wires according to their colours. Black is the live wire (L), white is the neutral wire (N) and brass wire is the earth wire (±).

