Item type

Wall lamp

Item name

Romeo

Item no 113549UL **Attention!** Do not connect your luminaire to electricity until it is fully assembled.

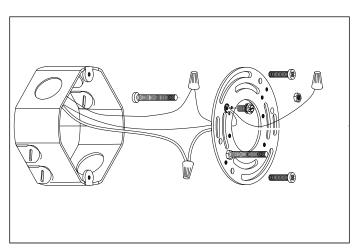
Care instructions:

Wipe with a soft dry cloth, do not use chemicals or abrasive cleaning materials.

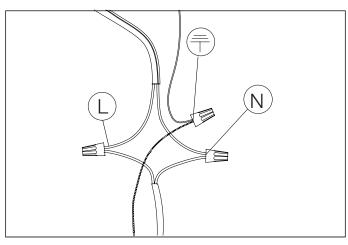
Eichholtz B.V.

Delfweg 52 2211 VN Noordwijkerhout The Netherlands

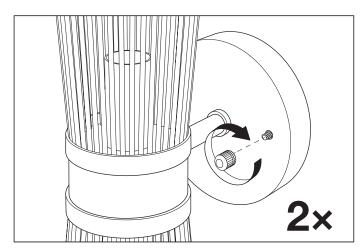
- ★ www.eichholtz.com
- service@eichholtz.com
- **L** +31 (0)252 515 850



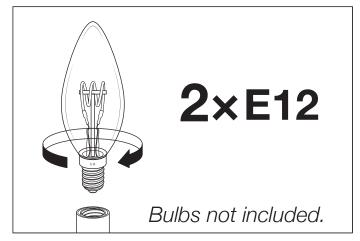
 Fix the wall plate to the wall by using wall mounting plugs and screws suitable for your wall type.



2. Connect the 3 wires according to their colours. Brown is the live wire, blue is the neutral wire, green/yellow is the earth wire.



3. Fix the lamp securely with the knobs.



Carefully place the bulbs in the fittings. Do NOT turn the bulbs further than necessary, to prevent damage to the fitting.