## Item type

Ceiling Lamp

# Item name

Bagatelle

## Item no

112859UL

**Attention!** Do not connect your luminaire to electricity until it is fully assembled.

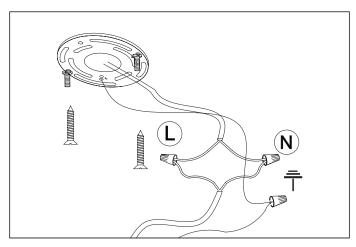
## Care instructions:

Wipe with a soft dry cloth, do not use chemicals or abrasive cleaning materials.

## Eichholtz B.V.

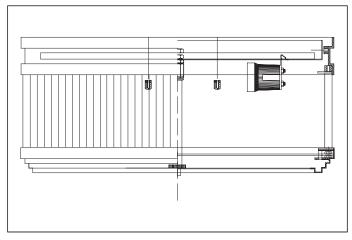
Delfweg 52 2211 VN Noordwijkerhout The Netherlands

- ♠ www.eichholtz.com
- service@eichholtz.com
- +31 (0)252 515 850

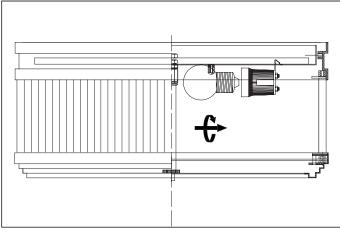


 Fix the ceiling plate to the ceiling by using wall mounting plugs and screws suitable for your wall type.

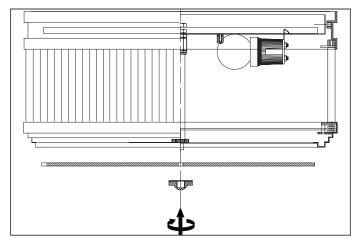
Connect the 3 wires according to their markings.



2. Place the lamp over the ceiling plate and fix it with the nuts.



3. Place the bulbs



4. Place the glass and fix it with the finial.