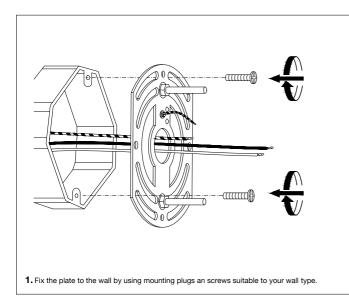
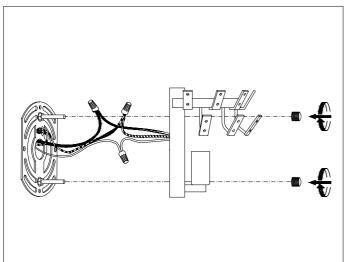
EICHHOLTZ H

112426UL Wall Lamp Italo

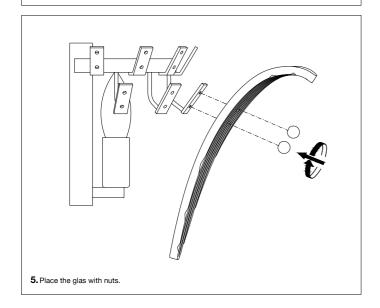
Attention! Do not connect your luminaire to electricity until it is fully assembled.

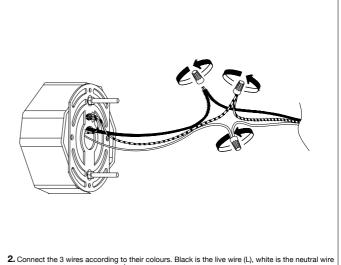
Care instructions: Wipe with a soft dry cloth, do not use chemicals or abrasive cleaning materials.





3. Place the lamp over the wall plate and fix it securely with the nuts supplied.





(N) and brass is the earth wire $(\frac{1}{2})$.

