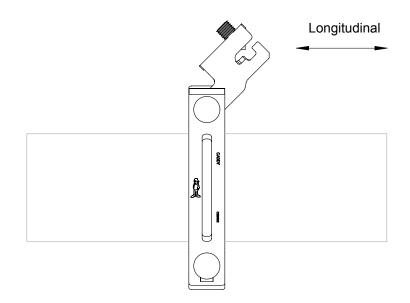
CSBXXXX Sway Brace Fitting

EG F	-inish*	Service Pipe Size		
Part Number	Article Number	NPS (in)	mm**	
CSB0100	404516	1	25	
C\$B0125	404517	1-1/4	32	
C\$B0150	404518	1-1/2	38	
C\$B0200	404519	2	50	
C\$B0250	404520	2-1/2	65	
C\$B0300	404521	3	80	
CSB0400	404522	4	100	
C\$B0500	404523	5	125	
C\$B0600	404524	6	150	
CSB0800	404525	8	200	
CSB1000	404526	10	250	
CSB1200	404551	12	300	



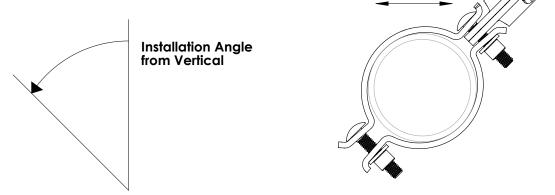
Lateral

Sway Brace assemblies are intended to be installed in accordance with NFPA®-13 and the manufacturer's installation instructions.

The required type, number, and size of fasteners used for the structure attachment fitting shall be in accordance with NFPA-13.

*Part numbers and article numbers are for EG only. Other coatings available. Contact customer service for availability.

**Metric pipe sizes are not UL listed.



WARNING

- 4.
- RNING: nVent products shall be installed and used only as indicated in nVent product instruction sheets and training materials. Instruction sheets are available at <u>www.nVent.com</u> and from your nVent customer service representative. nVent products must never be used for a purpose other than the purpose for which they were designed or in a manner that exceeds specified load ratings. All instructions must be <u>completely</u> followed to ensure proper and safe installation and performance. Improper installation, misuse, misapplication or other failure to completely follow nVent's instructions and warnings may cause product malfunction, property damage, serious bodily injury and/or death, and void your warranty. Products that are manufactured using spring steel components shall be used only in a non-corrosive indoor environment. All pipe supports, hangers, intermediate components and structural attachments must ONLY be used as described herein and are NEVER to be used for any other purpose. 6.

NOTE: All load ratings are for static conditions and do not account for dynamic loading such as wind, water or seismic loads, unless otherwise noted.

- The customer is responsible for:

a. Conformance to all governing codes. b. The integrity of structures to which the products are attached, including their capability of safely accepting the loads imposed, as evaluated by a qualified engineer. c. Using appropriate industry standard hardware as noted above.

CFS544_E

SAFETY INSTRUCTIONS: All governing codes and regulations and those required by the job site must be observed. Always use appropriate safety equipment such as eye protection, hard hat, and gloves as appropriate to the application.



nVent, nVent CADDY, nVent ERICO Cadweld, nVent ERICO Critec, nVent ERICO, nVent ERIFLEX, and nVent LENTON are owned by nVent or its global affiliates. All other trademarks are the property of their respective owners. nVent reserves the right to change specifications without prior notice.

TECHNICAL SUPPORT: www.nVent.com

1 OF 4

© 2016-2020 nVent All Rights Reserved

INSTRUCTION SHEET

	U	L® Loads (Listed for	⁻ Sway Braces) Ibs (N)				
EG Finish*	Lateral							
Part Number	Youngstown Tube Fire Flow	Bull Moose Eddy Wheatland Me Flow Flow		Sch 10 Service Pipe	Sch 40 Service Pipe			
CSB0100	N/A	N/A	N/A	1,885 (8,385)	1,885 (8,385)			
CSB0125	N/A	1,885 (8,385)	1,885 (8,385)	1,885 (8,385)	1,885 (8,385)			
CSB0150								
CSB0200								
CSB0250	1,885 (8,385)							
CSB0300								
CSB0400								
CSB0500	N/A	N/A	N/A	1,885 (8,385)	1,885 (8,385)			
CSB0600	N/A	N/A	1,885 (8,385)	1,885 (8,385)	1,885 (8,385)			
CSB0800	N/A	N/A	N/A	1,885 (8,385)	1,885 (8,385)			
CSB1000	N/A	N/A	N/A	1,909 (8,492)	1,909 (8,492)			

UL® Loads (Listed for Sway Braces) lbs (N)							
EG Finish*	Longitudinal						
Part Number	Youngstown Tube Fire Flow	Bull Moose Eddy Flow	Wheatland Mega Flow	Sch 10 Service Pipe	Sch 40 Service Pipe		
CSB0100	N/A	N/A	N/A	1,090 (4,849)	1,090 (4,849)		
CSB0125	N/A	680 (3,025)	680 (3,025)	680 (3,025)	680 (3,025)		
CSB0150	1,090 (4,849)						
CSB0200	1.270 (/ 00 4)						
CSB0250	1,370 (6,094)						
CSB0300	1,431 (6,365)						
CSB0400	1,772 (7,882)	1,772 (7,882)	1,772 (7,882)	1,772 (7,882)	1,772 (7,882)		
CSB0500	N/A	N/A	N/A	1,772 (7,882)	1,772 (7,882)		
CSB0600	N/A	N/A	1,772 (7,882)	1,772 (7,882)	1,772 (7,882)		
CSB0800	N/A	N/A	N/A	1,772 (7,882)	1,772 (7,882)		
CSB1000	N/A	N/A	N/A	1,909 (8,492)	1,909 (8,492)		

A) UL Listed for use with Lightwall Service Pipe, Schedule 10, and Schedule 40 Service Pipe, for use with 1 to 2 NPS Schedule 40 brace pipe.

B) *Part numbers and article numbers are for EG only. Other coatings available. Contact customer service for availability.



www.nVent.com

nVent, nVent CADDY, nVent ERICO Cadweld, nVent ERICO Critec, nVent ERICO, nVent ERIFLEX, and nVent LENTON are owned by nVent or its global affiliates. All other trademarks are the property of their respective owners. nVent reserves the right to change specifications without prior notice. TECHNICAL SUPPORT:



EG Finish*		Service Pipe Size		FM Horizontal Load Ratings Ibs (N)				Pipe Schedule
Part								
Number	Number	Inch	mm	30° - 44°	45° - 59°	60° - 74°	75° - 90°	
CSB0100		1	25	1,490 (6,628)	2,110 (9,386)	2,580 (11,476)	2,900 (12,900)	LW, 10, 40
CSB0125		1 - 1/4	32		1,960 (8,719)	2,400 (10,676)		
CSB0150		1 - 1/2	40	1,380 (6,139)			2,690 (11,966)	
CSB0200		2	50					
CSB0250		2 - 1/2	65	1,440 (6,405)	2,030 (9,030)	2,490 (11,076)	2,790 (12,411)	
CSB0300	Lateral	3	85					
CSB0400	Lateral	4	100	1,390 (6,183)	1,970 (8,763)	2,420 (10,765)	2,710 (12,055)	
CSB0500		5	125					
CSB0600		6	150	1,460 (6,494)	2,060 (9,163)	2,520 (11,210)	2,830 (12,588)	
CSB0800		8	200	1 330 (5 914)	1,880 (8,363)	2 300 (10 231)	2,580 (11,476)	0.188, 40
CSB1000		10	250	1,330 (3,718)		2,300 (10,231)		
CSB1200		12	300	1,680 (7,470)	2,370 (10,540)	2,910 (12,940)	3,260 (14,500)	
CSB0100		1	25	1,290 (5,738)	1,240 (5,516)	1,260 (5,605)	1 100 (6 228)	IW 10 40
CSB0125		1 - 1/4	32				1,400 (0,220)	
CSB0150		1 - 1/2	40	1,200 (5,338)		2 180 (0 407)	2,250 (10,008)	
CSB0200		2	50		1,820 (8,096)	2,100 (7,077)	2,230 (10,008)	
CSB0250		2 - 1/2	65	1,320 (5,872)	1,020 (0,070)		2,500 (11,121)	
CSB0300	Longitudinal	apaitudinal <u>3</u> 80		2 100 (0 7 42)	2,500 (11,121)			
CSB0400	Longhoanna	4	100	1,300 (5,783) 1,	1,790 (7,962)	52) 2,190 (9,742)	2,630 (11,699)	
CSB0500	_	5	125					
CSB0600		6	150	1,410 (6,272)	1,950 (8,674)		2,680 (11,921)	
CSB0800		8	200	1,400 (6,228)	1,920 (8,541)	2,350 (10,453)	3) 2,640 (11,743)	0.188, 40
CSB1000		10	250	1,400 (0,220)				
CSB1200		12	300	1,600 (7,110)	1,860 (8,270)	2,240 (9,960)	2,590 (11,520)	

Notes:

FM approved when used with 1", 1-1/4" or 2" (DN25, DN32, DN40, DN50) NPS Schedule 40, GB/T 3091, EN 10255 (Heavy), AS 1074 (Heavy) or JIS G3454 brace pipe. 1.

Load ratings for Schedule 40 above may also be applied to AS 1074 (Heavy), GB/T 3091, EN 10255 (Heavy) and 2. JIS G3454 pipe.

Load ratings for Schedule 40 above may also be applied to AS 1074 (Meduim), GB/T 3091, EN 10255 (Medium or 3.

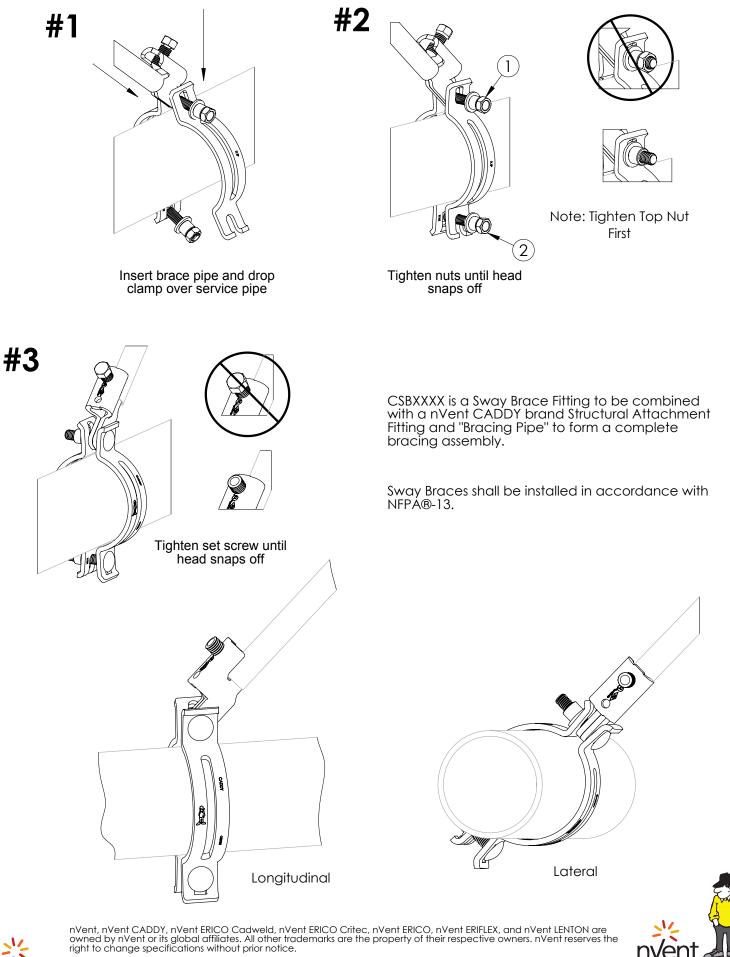
Heavy), JIS G3452, FM approved Thinwall, and Schedule 40 pipes unless otherwise indicated. Load ratings for LW above refers to FM Approved Lightwall Pipe, commonly referred to as "Schedule 7". These ratings may also be applied to A1074 Lightwall, EN 10255 L, EN 10220, and GB/T 8163 pipe unless otherwise 4. specified.

5.

Load ratings for "0.188 wall" above may be applied to any thicker walled pipe unless otherwise specified. *Part numbers and article numbers are for EG only. Other coatings available. Contact customer service for 6. availability.









www.nVent.com

CFS544_E

TECHNICAL SUPPORT:

© 2016-2020 nVent All Rights Reserved

4 OF 4

