Katoenshop Guide



Leave it better

than you find it



Limited-time campaigning

Concept

Katoenshop aims to enable small businesses, creators, non-profits, start-ups, anyone who don't want to take risks by investing, to have their merchandise produced.

The biggest issue with producing your merchandise is investing before selling and stocking. This means you estimate how much you can sell, order that amount, and hope that you guessed right.

With limited-time campaign, you decide your profit margin, duration, and the concept of your campaign, share it with your people, pre-sell the minimum production amount on katoen.shop, we produce and ship it. No stock, no risk, no waste.

Applications

Printing

We use two printing techniques; screen printing and DTG (direct to garment). The size and color profile of your design together with the garments you choose determines which printing technique would be used.

DTG (Direct to garment) is a full-color printer that can also print white ink.

Print area: A4 (210 x 297 mm) **Colors: No color limitations**

Screen printing is a printing technique where a stencilled design is transferred onto a flat surface using a mesh screen and ink.

Print area: A3 (297 x 420 mm) Colors: 2 colors

Embroidery

Embroidery is process of forming designs with machine needlework on garment.

Application area: A7 (74 x 105 mm) Colors: 2 colors

Important: The width of the design can't exceed 28 cm wide for women's clothing.

How to create a campaign with Katoenshop

Step 1	Design your apparel. Create your artwork	
Step 2	Select your garment model and colours	
Step 3	Decide on your profit margin	
Step 4	Decide how long you'd like to campaign (7-21	
Step 5	Deliver artwork & campaign description	
Get in touch with us and we'll launch your campaign!		

Additional Info

Base price	Price per item including one applicat promotion and all the handling, excl.
Application	Up to two colour screen printing or Up to two colour embroidery or Full-colour DTG printing
Extras	Extra application + 2,50 Extra colour + 2,50 Ink change (screen printing) + 2,00
Amount	Minimum order amount for a campai 25 pieces. For socks the minimum or
Artwork	Files need to be vector for screen pr If your artwork needs to be printed i be vector, then it needs to be at lec transparent background.
Delivery	Approx. 15 working days after the co of the items depend on the product workload.

katoen · shop

ampaign ends. Delivery tion plan and seasonal

printing and embroidery. in full-colour, and can't ast 300 ppi with

aign to be successful is order amount is 50 pairs.

excl. VAT per item

tion, online support, I. VAT and shipping.

-21 days)



25,00


Price per item ex. vat.

- + your profit margin (5,00)

- + extra colour (2,50)

- + extra application (2,50)
- + one application (included in base price)





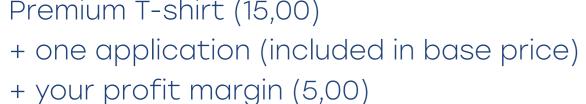
Price per item ex. vat.

Premium T-shirt (15,00)

+ extra application (2,50)

+ your profit margin (5,00)

20,00



+ one application (incl. in base price)

- Premium T-shirt (15,00)

















When you create your campaign, you're free to decide your margin.



Price per item ex. vat.









For the sake of giving this example sheet, we defined profit margin as 5,00 euros ex vat.

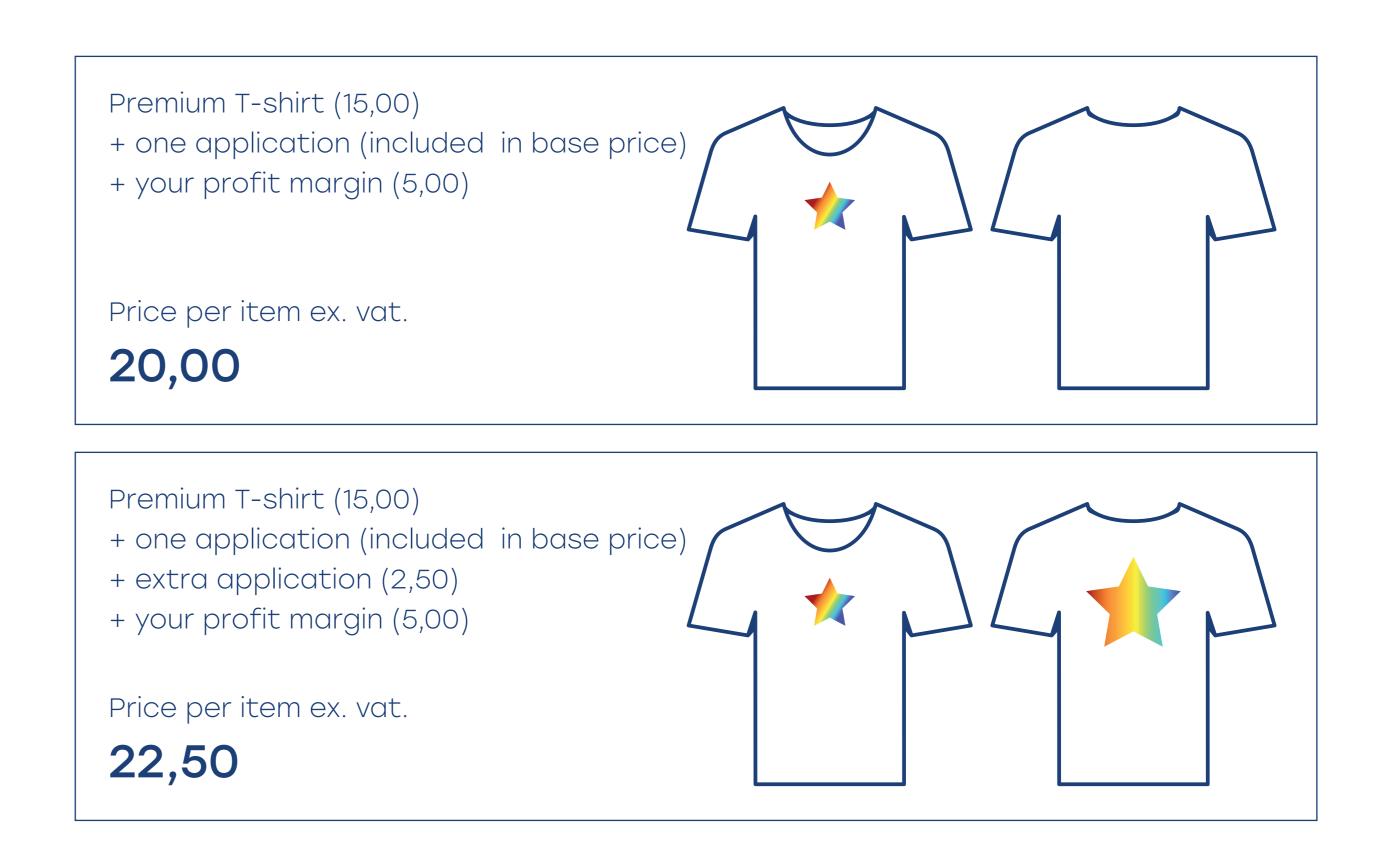









Pricing & Possibilites DTG printing



Customisation example:

One colour logo embroidered on the left chest and extra design on the back. Premium

t-shirts, black and white. Black designs on white shirts, white designs on black shirts. Premium T-shirt (15,00) + one application (included in base price) + extra application (2,50) + ink change (2,00) + your profit margin (5,00)



katoen · shop