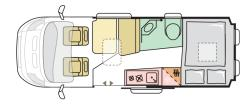
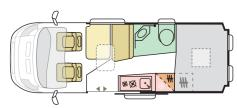
Twin Campervan Axess 600 SPB







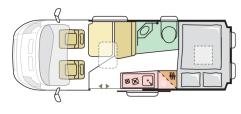


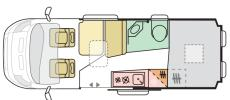
Vehicle	
FIAT Ducato LWB MR	✓
9 Speed full automatic gearbox	✓
2.3 litre Multijet 3 Power, 4 cylinder engine	✓
Maximum Power: 160hp/119kW @ 3500rpm	✓
Maximum Torque: 400Nm @ 1500rpm	✓
Fuel Tank: 90L diesel + 19L AdBlue	✓
5 year / 200,000km Fiat Australia Warranty	✓
24/7 Roadside Assistance (FIAT Professional 1800 870 712)	✓
Dimensions & Weights	
Body length (mm)	5998 (19'8")
Total width (mm)	2050 (6'9")
Total height (mm)	2780 (9'1")
Internal height (mm)	1900 (6'3")
Gross Vehcile Mass (kg)	4250*
Tare weight (kg) - reservoirs empty	2890*
Kerb weight (kg) - reservoirs full	3110*
Payload (kg) - based on kerb weight	1140*
Seat belted positions	4
Sleeping positions	2
Chassis Equipment	
ESC (Electronic Stability Control) system with ABS (Anti-Lock Braking System)	✓
Electronic Brakeforce Distribution (EBD)	✓
Traction + (Traction Control System)	✓
Roll-Over Mitigation and Hill Holder	✓
Alloy wheels 16" Ducato	✓
Tyre size (includes full size spare)	225/75 R16 CP
Drivers Cabin	
Cabin seats with double armrest upholstered in Adria textile	✓
Swiveling cabin seats adjustable in height and deepness	✓
Cruise control with speed limiter capability	✓
Driver and co-driver airbags	✓
Display with digital clock and trip computer	✓
Uconnect® radio with 7-inch touchscreen & wireless AppleCar Play	✓
Steering wheel controls and Bluetooth®	✓
Privacy blind set to driving cabin windows	✓
Central locking including sliding entry door	✓
Halogen headlights with double parabolic lens	✓
Reversing camera utilising the 7-inch touchscreen	✓
Exterior	
Sliding side entry door with mosquito net and door stopper	✓
Tinted windows with integrated privacy blinds	✓
Roof hatch 70x50cm in living space	✓
Cassette awning, wind-out style	3.9 x 2.5m
Electric entrance step at side sliding door with engine start auto-retract	✓

Twin Campervan Axess 600 SPB









Interior	
Sleeping area, aft bed with fold-up slatted frame & mattress (L x W, cm)	196 x 145/140
Forward facing front dinette incorporating 2x swivel front cab seats	✓
Child restraint anchors	2
Table extension to front dinette	✓
Double floor in dinette area	✓
Head supports to forward facing dinette seats	✓
Two-toned upholstery including matching driving cabin seats	✓
Kitchen	
Cooktop with 12V starter, includes 2x burners and hinged glass cover	✓
Kitchen sink with flickmixer & glass cover	✓
Fridge Thetford compressor 12V	150 litres
Microwave Camec 900W	25 litres
Fire extinguisher 1kg dry chem & smoke alarm	✓
Bathroom	
Innovative swiveling shower wall in ensuite	✓
Vanity cabinet with hand basin and flickmixer	✓
ABS shower compartment linings & shower tray with separate shower faucet	✓
Cassette toilet with electric flush	18 litres
Plumbing	
Truma UltraRapid Gas/240V hot water system	14 litres
Fresh water tank	100 litres
Grey water tank	70 litres
Pressurised town water connection	✓
Standard water filler (key lock)	✓
Electrical	
House battery, 1x 100Ah deep cycle, fully sealed	√
Battery charger, 25 Amp	
LED lights throughout	✓
USB power sockets in living room and bedroom	✓
240V double power points throughout	✓
External power socket with 12V, USB and TV aerial connection	✓
External LED light under awning	✓
Heating/Cooling	
Air conditioning 2.4kW Truma Aventa Comfort reverse cycle roof top	✓
Gas Equipment	
Gas cylinders	2x 4.0kg
External BBQ gas bayonet point	√
Audio/Video	<u> </u>
19" HD LED TV/DVD (mounted in living area)	
Winegard Sensar antenna	· /

^{*}Weights & measurements are indicative only.

Note: Specifications can change due to continuous improvement and are subject to change without notice.