



## **LED Specifications** - Made in **USA**

Light Source: CREE X Series LED (dimmable)

Wattage/Lumens: 4w - 285 lumen (=20w MR16 halogen)

5w - 380 lumen (=35w MR16 halogen)

6w - 430 lumen (=50w MR16 halogen)

Beam Spread: 45°

Color Temperature: 2700K (Halogen Warm White)

Dimmable: Yes TRIAC dimming to <10% Typical

CRI: 85 Typically

Input Voltage: 11v to 13v Vac

IP61 Moisture Resistant: Fully Potted PC board

Overload Protection: Built in monitor w/ auto-dimming

LED Life (L70): 50,000 hours average

Warranty: Limited 5 year against defects

## Fixture Specifications - Assembled in USA

Material: Cast Brass threaded body

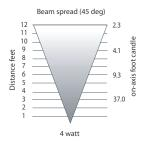
Shroud: Separate-adjusts to 6.5 - 8" L- 360°
Finish: Aged Bronze - naturally oxidized

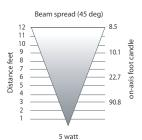
Lead: Clear-tempered glass
Lead: 2 ft. of 18/2 wire

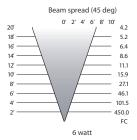
Stake: 1/2" NPT heavy duty PVC

Warranty: Limited Lifetime on fixture and finish

Rating: Harsh coastal rated









The fixture that establishes a new industry standard.



**CAST BRASS!** 

Removable shroud.
Threaded & sealed body!

949.874.4455 Page 3 www.lightinginnovationsinc.com lightinginn1@dslextreme.com