# PRODUCT ID: 49035

Outdoor Blank-out LED Direct-view Sign

#### MODEL

TCL1010RG-B738TS/12-24VDC



### **DIMENSIONS**

10" H x 10" W x 2.5" D (est. 3.495 lbs)

## **CLASS**

CLASS: TCL Series

Control Method: Switch (not included) or external relay.

#### CONSTRUCTION

Cabinet: 1-piece, corrosion resistant, extruded aluminum frame, 2.5" deep. Face Material: 1/8" impact resistant, smoke-tinted polycarbonate (5109)

Faces: Single Faced Sign Finish: Duranodic Bronze Mounting Channel: None

## **ELECTRICAL**

Flashing: Not Included Input Voltage: 12-24 VDC
UL/cUL Listed: Listed for wet locations

#### MESSAGE

Illumination: Super bright direct view LEDs. Message blanks out when off. Sign Messages: See message table below

MESSAGE	LED/COLOR	HEIGHT	AMPS
Х	Red Wide Angle LED	8.375"	0.480-0.240
Right Arrow	Green Wide Angle LED	8.375"	0.747-0.373

NOTE: Above messages are independently controlled.

#### Signal-Tech

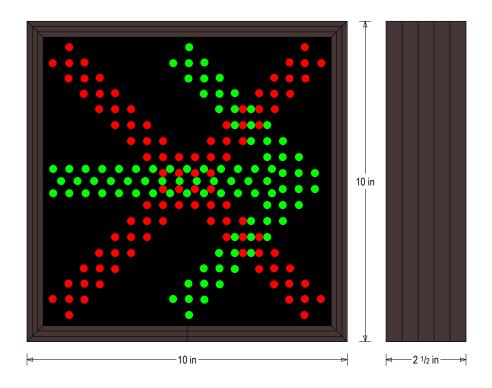
4985 Pittsburgh Ave. Erie, PA 16509 Phone: (877) 547-9900

Fax: (814) 835-2300 Email: sales@signal-tech.com


Website: www.signal-tech.com Proudly Made in the USA


# **Product View**

NOTE: Sign image may not exactly represent the finished product. For illustration purposes only.



## Sample Display Options







Copyright (C) 2021 Signal-Tech