# PRODUCT ID: 49031

Outdoor Blank-out LED Direct-view Sign

MODEL TCL1010RG-B472TS/120-277VAC



DIMENSIONS 10" H x 10" W x 2.5" D (est. 3.298 lbs)

CLASS CLASS: TCL Series Control Method: Switch (not included) or external relay.

### CONSTRUCTION

Cabinet: 1-piece, corrosion resistant, extruded aluminum frame, 2.5" deep. Face Material: 1/8" impact resistant, smoke-tinted polycarbonate (5109) Faces: Single Faced Sign Finish: Duranodic Bronze Mounting Channel: None

#### ELECTRICAL

Flashing: Not Included Input Voltage: 120-277 VAC UL/cUL Listed: Listed for wet locations

#### MESSAGE

Illumination: Super bright direct view LEDs. Message blanks out when off. Sign Messages: See message table below

MESSAGELED/COLORHEIGHTAMPSXRed Wide Angle LED8.375"0.048.0.021Left ArrowGreen Wide Angle LED8.375"0.075.0.032

NOTE: Above messages are independently controlled.

Signal-Tech 4985 Pittsburgh Ave. Erie, PA 16509 Phone: (877) 547-9900 Fax: (814) 835-2300 Email: sales@signal-tech.com Website: www.signal-tech.com

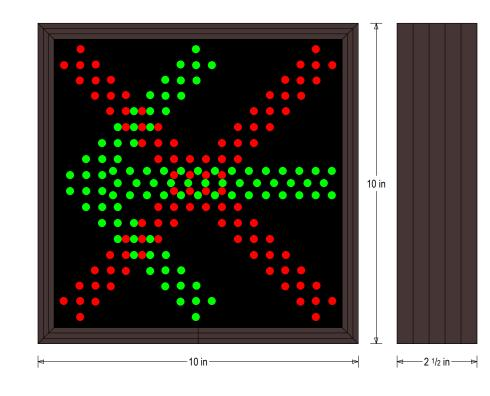


Proudly Made in the USA


Copyright (C) 2021 Signal-Tech

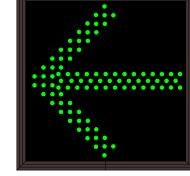
## **Product View**

NOTE: Sign image may not exactly represent the finished product. For illustration purposes only.



### Sample Display Options







08182020 | DP