T (LOGIC 5.0) TROLLEY OPERATOR

SECTION 08 71 13

KEY FEATURES

STANDARD APPLICATION Recommended for standard-lift sectional overhead doors in standard

duty-cycle commercial applications

RATED DUTY CYCLE Standard-duty: Up to 25 cycles/hour and up to 90 cycles/day

(using continuous-rated motor)

OPERATOR SPEED 11-12 Inches per second

LIMIT SETTINGS Mechanical

EMERGENCY DISCONNECT FOR MANUAL OPERATION Emergency release rope and handle

EMERGENCY DISCONNECT WITH AUTO-RECONNECT Reconnects when tension is removed from emergency release rope

PROGRAMMING Control function selector dial/tactile buttons

CIRCUIT BOARD Solid-state Logic 5.0 circuit board

TIMER-TO-CLOSE Programmable in 1 second and 15 second increments up to 68 minutes, standard

CLUTCH Standard adjustable friction clutch

 MID-STOP
 Programmable

 RUN TIME PROTECTION
 Maximum run timer

 MOTOR REVERSE ACTION PROTECTION
 Delay-on-reverse circuit

MOTOR OPERATOR WALL CONTROL 3-Button Control Station with Maintenance Alert System (MAS)

TROLLEY TRACK Dual L-rail trolley track

PUSH BUTTON STATION 3-Push button station (Open/Close/Stop)

SPECIFICATIONS

RADIO RECEIVER Security+ 2.0® technology standard on-board with tri-band frequency; accepts up to (90)

single-button or (30) 3-button remote controls plus up to (30) wireless keypads or an unlimited

number of DIP switch remotes

VOLTAGE CONNECTIONSSingle-phase: 115V/230V dual voltage; 3-phase: 208V/230V/460V dual voltage; 3-phase: 575V single voltage

CONTROL CIRCUIT 5VDC NEC class 2

DRIVE REDUCTION Belt/chain & pulley; first-stage heavy-duty 5L V-belt; second #41 chain; #48 (for 1/3 and 1/2 HP) and

#41 (for 3/4 and 1 HP) output chain on trolley

BEARINGS/BUSHINGS Industrial ball bearings on output shaft; heavy-duty oil-filled bushings on reduction shafts

BRAKE Standard on 3/4 and 1 HP operators: optional on 1/2 HP; not available on 1/3 HP

CONSTRUCTIONNEMA 1 type electrical box; heavy-duty 11-gauge steel frame with durable powder coat finish;

all reduction sprockets drilled and pinned to shafts

TROLLEY ROLLER CHAIN #48 on 1/3 and 1/2 HP; #41 on 3/4 and 1 HP

WARRANTY 2 years

INSTALLATION FEATURES

MAXIMUM DOOR HEIGHT 24 feet standard with additional capability* **MAXIMUM DOOR WIDTH** 22 feet standard with additional capability*

MAXIMUM ALLOWABLE SQUARE FOOTAGE 640 square feet

INTERNET CONNECTIVITY myQ[®] Technology enables remote monitoring and control of the commercial door via a smartphone,

tablet, or computer**

This commercial door operator must feature constant pressure to close or be equipped with an external monitored entrapment protection device. Use only LiftMaster monitored entrapment protection devices itemized on the accessory page of the operators installation manual to meet UL 325 requirements.

* Contact us at Specs@LiftMaster.com for additional capabilities.

**LiftMaster Internet Gateway and myQ app required.

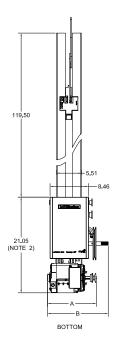


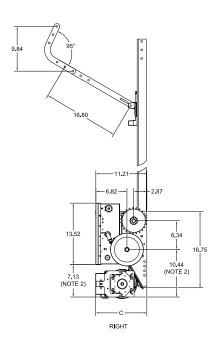


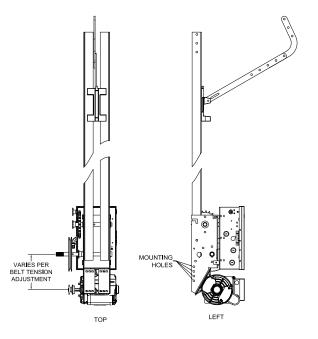
T (LOGIC 5.0) TROLLEY OPERATOR

SECTION 08 71 13

DIMENSIONS









OPERATOR DIMENSION TABLE									
НР	PHASE	DIMENSIONS							
		Α	В	С					
1/2	1	10-3/4"	13-3/8"	(NOTE 2)					
3/4	1	11-9/32"	13-27/32"	(NOTE 2)					
1	1	11-29/32"	14-15/16"	(NOTE 2)					
1/2	3	11-5/16"	13-15/16"	(NOTE 2)					
3/4	3	11-5/16"	13-15/16"	(NOTE 2)					
1	3	11-5/16"	13-15/16"	(NOTE 2)					

CAPACITY

MAXIMUM DOOR AREA (SQ. FT.)									
STANDARD SECTIONAL		_	24 ga. 22 ga. Steel	20 ga. Steel	16 ga. Steel	1			
		Fiberglass	Aluminum Doors	Wood Doors	_	_			
		_	_	24 ga. Steel Insulated	20 ga. Steel Insulated	16 ga. Steel Insulated			
НP	1/3	310	285	260	175	125			
	1/2	400	350	320	250	200			
	3/4	560	500	450	325	275			
	1	640	625	560	400	310			

Notes:

- 1. Dimensions A,B & C may vary per motor manufacturer specification revisons and special modifications to the operator.
- 2. Dimension will vary per belt tension adjustment approx. "C" dimension is 12/14"

On steel insulated doors, a 24-gauge back panel is assumed. If a heavier back panel is supplied, use the next higher HP rating. Recommended max duty cycles: 25 per hour, up to 90 per day.

