

Mid-rise with our most generous fit from waist to knee. Straight from knee to leg opening.

Mid-rise with room to move without being baggy. Straight fit from knee to leg opening.

STRAIGHT SLIM

## 5 .11 Tactical® Long Sleeve Shirt



 $\label{eq:mid-rise} \mbox{Mid-rise straight fit from waist to thigh, slight taper to leg} \\ \mbox{opening.}$ 





Mid-rise with our most generous fit from waist to knee. Straight

Mid-rise with room to move without being baggy. Straight fit from knee to leg opening.

STRAIGHT SLIM



Mid-rise straight fit from waist to thigh, slight taper to leg. opening.




 $\label{eq:mid-rise} \mbox{Mid-rise with our most generous fit from waist to knee. Straight} \\ \mbox{from knee to leg opening.}$ 

 $\label{eq:mid-rise} \mbox{Mid-rise with room to move without being baggy. Straight fit from } \\ \mbox{knee to leg opening.}$ 



Mid-rise straight fit from waist to thigh, slight taper to leg opening.



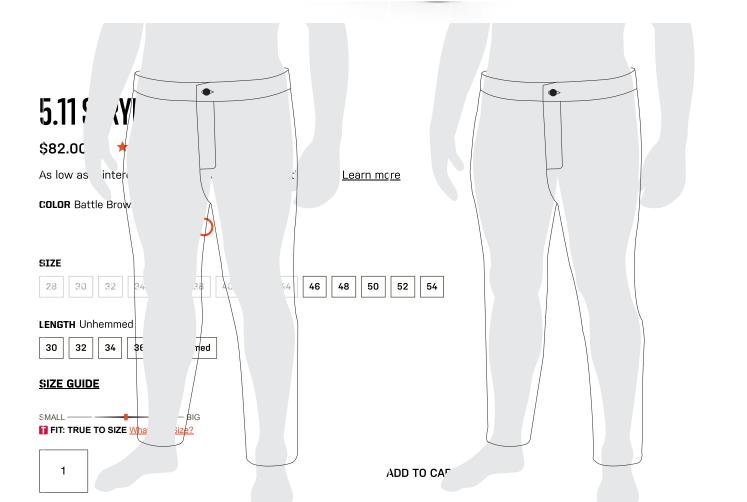
 $\label{eq:mid-rise} \mbox{Mid-rise with our most generous fit from waist to knee. Straight} \\ \mbox{from knee to leg opening.}$ 

d-rise with room to move without being baggy. Straight fit from knee to leg opening.

STRAIGHT





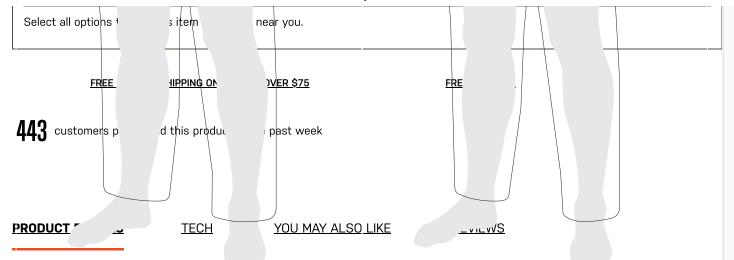


## **OR PICK UP IN STORE**

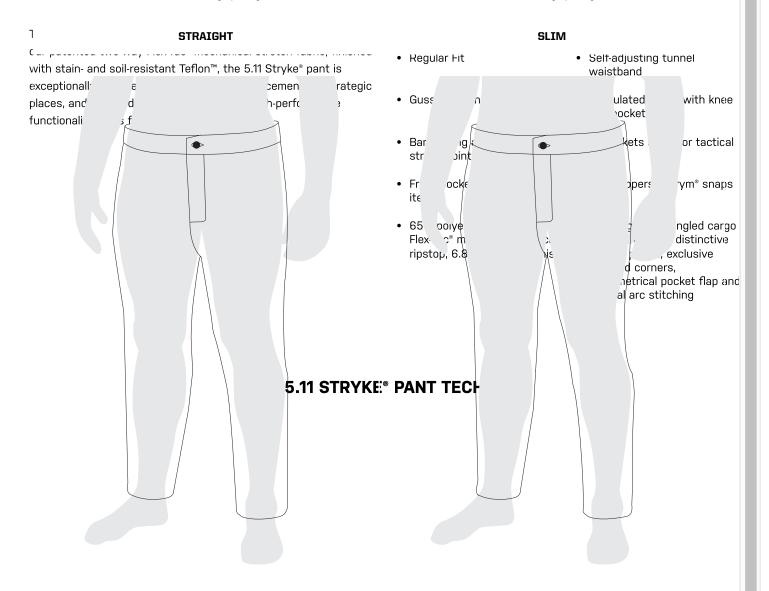
Mid-rise straight fit from waist to thigh, slight taper to leg

Mid-rise slim fit from waist to knee. Tapered to leg opening for trimmest fit.

്രു day pickup at your locad ക്വ്വിട്ടെtore.



Mid-rise with our most generous fit from waist **5.41eSTRMKE® PANT**ris**DETALLS**o move without being baggy. Straight fit from from knee to leg opening.



Mid-rise straight fit from waist to thigh, slight taper to leg opening.



 $\label{eq:mid-rise} \mbox{Mid-rise straight fit from waist to thigh, slight taper to leg} \\ \mbox{opening.}$ 



4.7 \* Midrise with gurrenget generous fit from waist to knee. Straight from knee to leg opening.

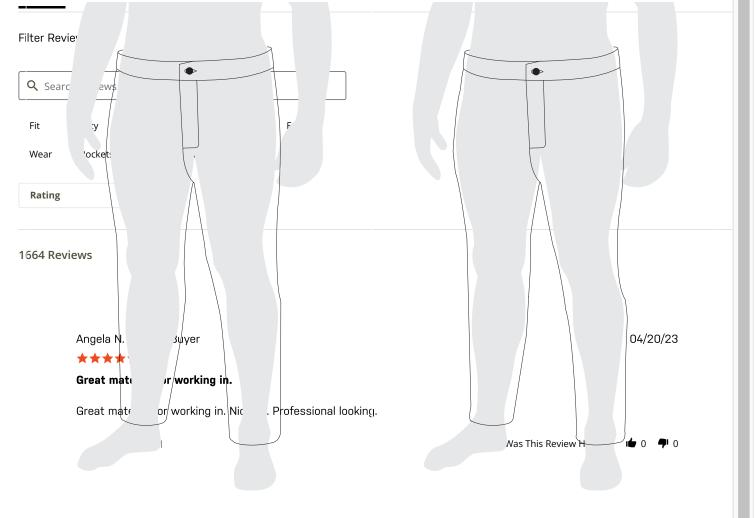
Mid-rise with room to move without being baggy. Straight fit from knee to leg opening.

Write A Review

**STRAIGHT** 

SLIM

## **REVIEWS**



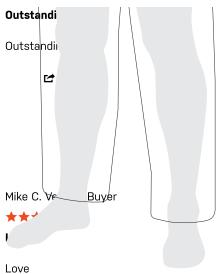
 $\label{eq:mid-rise} \mbox{Mid-rise straight fit from waist to thigh, slight taper to leg} \\ \mbox{opening.}$ 

Mid-rise slim fit from waist to knee. Tapered to leg opening for trimmest fit.

04/19/23

Barrie K. Verified Buyer

★★★★



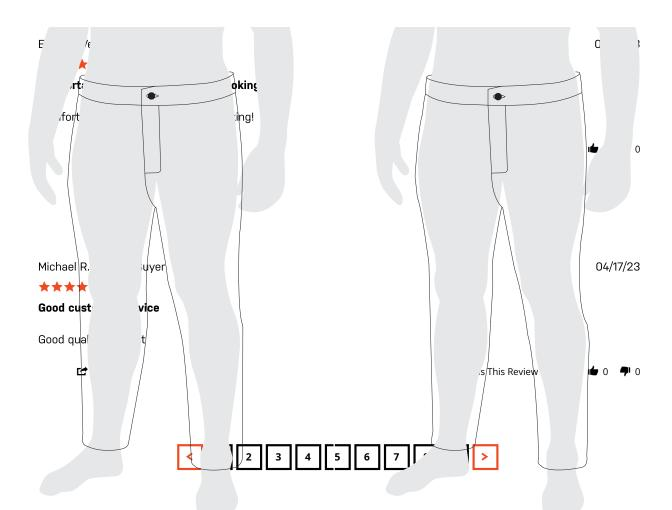
This Reviev 0 🕶 0 🕶 0

Mid-rise with from waist to knee. Straight from knee to leg opening.

Mid-rise with room to m**ðVesWitisिRtviennhj tlaggi**ў. St**h**aight **মা** from knee to leg opening.

SLIM

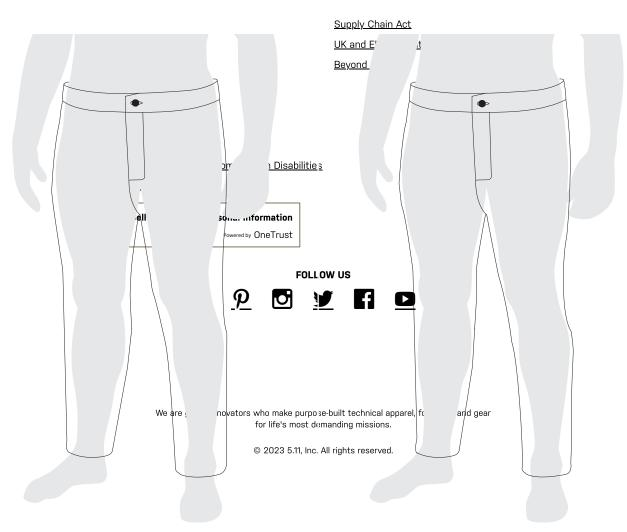
## STRAIGHT



 $\label{eq:mid-rise} \mbox{Mid-rise straight fit from waist to thigh, slight taper to leg} \\ \mbox{opening.}$ 



STRAIGHT SLIM



Mid-rise straight fit from waist to thigh, slight taper to leg opening.