


Activity: Sorting insects into two categories - 'bee' and 'not a bee'.

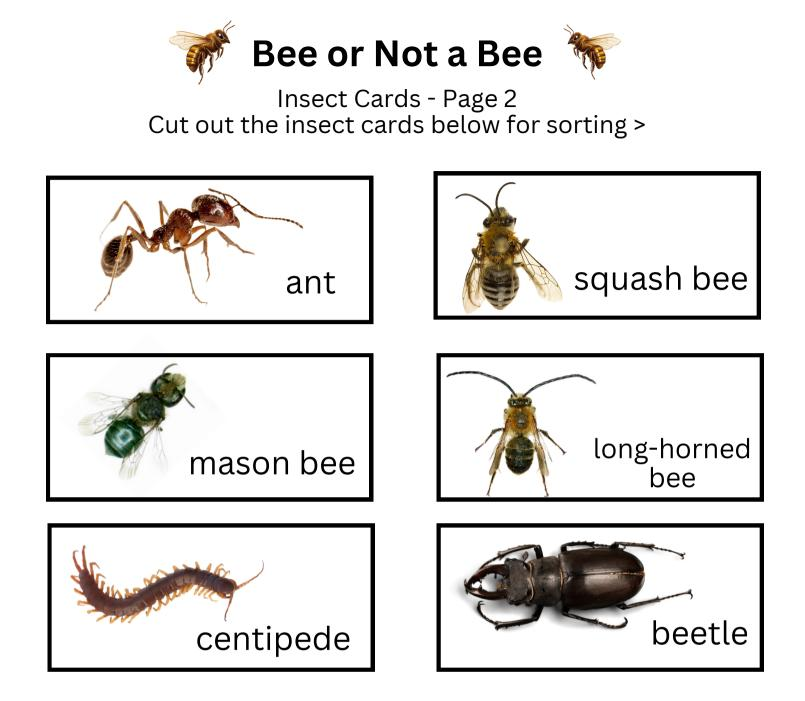
Purpose: To help children identify what makes a bee, a bee and to recognize that there are a variety of bees.

Recommended age: 3.5+

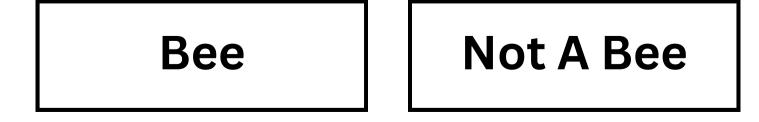
Instructions:

- 1. Print pages 2-5. Cut out the insect cards and sorting titles on page 2 and 3.
- 2. Allow the child to sort the insect cards into the two categories by placing them under the correct title ('Bee' or 'Not a Bee')
- 3. Offer the two control sheets (page 4 and 5) so the child can check their work.





Sort the insect cards into one of two cateogies: bee, if it's any type of bee, or 'not a bee', if it's any other type of insect. Print out the labels below for children to sort underneath.






Bee or Not a Bee



Control Sheet 1





Bee or Not a Bee



Control Sheet 2

