



EASTER COLORING BOOKMARKS

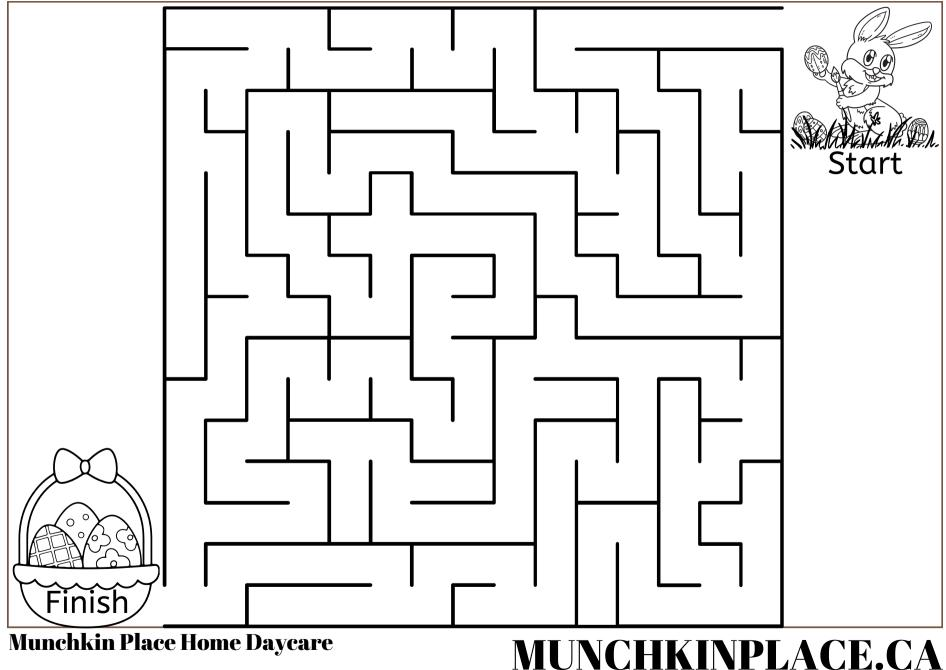


Munchkin Place Home Daycare

MUNCHKINPLACE.CA



Help the Easter Bunny find his way through the maze to reach his basket of eggs.




Munchkin Place Home Daycare

<u>1 Dozen Eggs Game</u>

1)Colour and cut out the front eggs. 2) Cut out the back eggs. 3) Paste the front and back eggs together. 4) Hide them. Have a fun

EGG HUNT. 5) Use your eggs to count and to do Munchkin Math. E.g. Add the numbers of 2 eggs together. What do they equal too?




Munchkin Place Home Daycare

MUNCHKINPLACE.CA

<u>1 Dozen Eggs Game</u>

1)Colour and cut out the front eggs. 2) Cut out the back eggs. 3) Paste the front and back eggs together. 4) Hide them. Have a fun

EGG HUNT. 5) Use your eggs to count and to do Munchkin Math. E.g. Add the numbers of 2 eggs together. What do they equal too?



Munchkin Place Home Daycare

<u>1 Dozen Eggs Game</u>


1)Colour and cut out the front eggs. 2) Cut out the back eggs. 3) Paste the front and back eggs together. 4) Hide them. Have a fun

EGG HUNT. 5) Use your eggs to count and to do Munchkin Math. E.g. Add the numbers of 2 eggs together. What do they equal too?



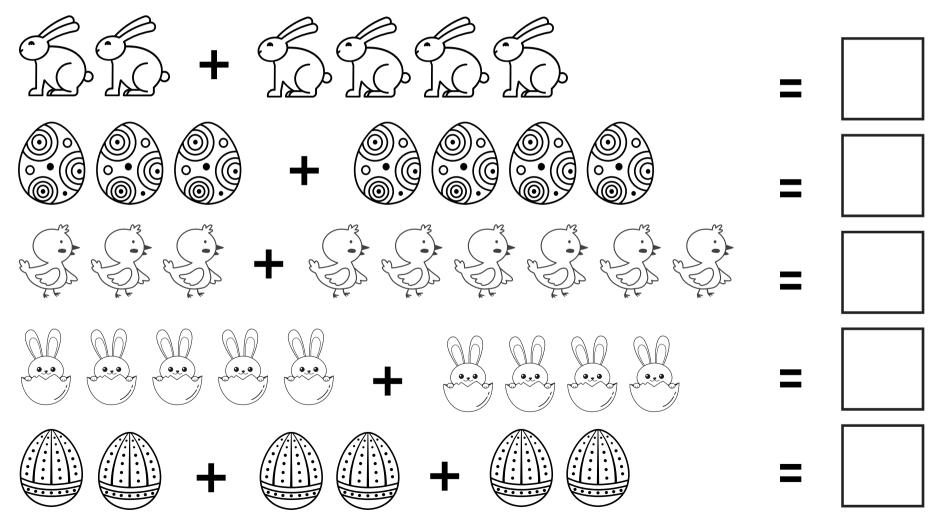
MUNCHKINPLACE.CA







Count to find the total:



Munchkin Place Home Daycare

MUNCHKINPLACE.CA


Instructions:


- I. Colour your Easter Bunny Crown craft.
- 2. Ask an adult to help you with the next step.
- 3. Cut out your crown and staple or glue the back piece to the front piece to fit around the top of your head.

















Instructions:

- I. Colour your Easter Bunny Crown craft.
- 2. Ask an adult to help you with the next step.
- 3. Cut out your crown and staple or glue the back piece to the front piece to fit around the top of your head.

MUNCHKINPLACE.CA Page 2 of 2

Back

