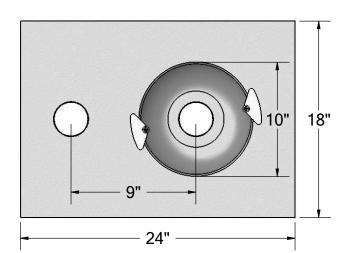
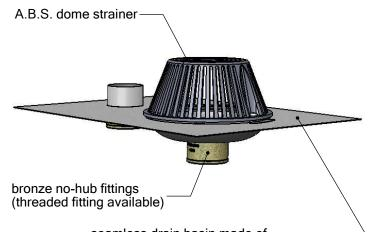


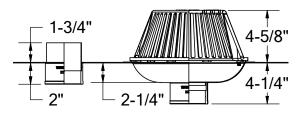
TPO or PVC-CLAD STAINLESS STEEL BOTTOM OUTLET ROOF DRAIN W/ OVERFLOW

TPO or PVC-clad 316 grade stainless steel seamless drain basin with bottom outlet and integrated overflow. Designed for fast and watertight installations. TPO-clad metal allows easy installation by heat welding. No glue or silicon is needed. Available in 2", 3", and 4" outlet sizes. Available with overflow offset from the centerline.





seamless drain basin made of TPO or PVC-clad 316 grade stainless steel



optional:

-AL



cast aluminum dome, powder coated





flat grate (in plastic, copper, or stainless)

PART #	
TPO-RDCB2TA	2" male thread
TPO-RDCB2NH	2" no-hub
TPO-RDCB3TA	3" male thread
TPO-RDCB3NH	3" no-hub
TPO-RDCB4NH	4" no-hub
OPTIONS	
	TPO-clad 316 stainless steel flange
	dome, A.B.S.
PVC-	PVC-clad stainless flange
-AL	dome, cast aluminum
-FG	flat grate, plastic
-FGC	flat grate, copper
-FGS	flat grate, stainless
-NCL	non-centerline overflow