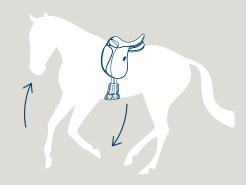

Reduction of defensive reactions during girthing

How to put on the Equi-Soft® girth/pad correctly: Make sure that the pad completely covers the girth, especially on the front to protect the horse's skin. Always tighten the girth by having the buckles in the same holes on both sides so that the girth is symmetric on the horse's body. Do not tighten the girth too much, otherwise, the chest will not expand properly and the function of the girth will be limited.




Considerably lower heart rate

A comparative study of different girths certifies: All horses, without exception, had a lower heart rate with the Equi-Soft girth.



You can find more leather products on our website. Discover our complete range on







Equi-Soft®

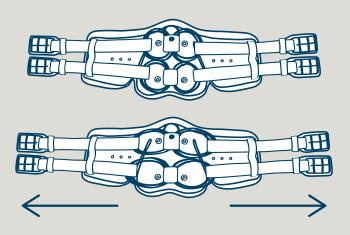
Design and innovation for the well-being of the horse



www.stuebben.com

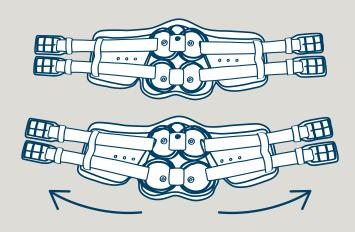
Joh's Stübben GmbH & Co. KG Heinrich-Horten-Straße 5 47906 Kempen Germany





Unrestricted expansion of the chest

The elastic rings allow your horse to breathe better. They expand and contract with the horse's rib cage and maintain an even and comfortable tension.



Perfect girth pressure distribution

The Equi-Soft girth has an ergonomic shape and is flexible. This special design provides freedom of movement to your horse and significantly reduces girthiness.



Different styles available

The special design allows to change the pad in seconds. The girth exists in many different colors and lengths.

Pads are available in three different materials.





The Equi-Soft® stud protection girth should be used for jumping and cross-country.





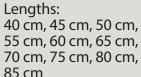








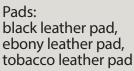






100 cm, 105 cm, 110 cm, 115 cm, 120 cm, 125 cm, 130 cm, 135 cm, 140 cm, 145 cm, 150 cm







black neoprene pad







