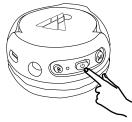
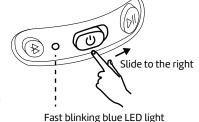
## **Quick Start Guide**

## Get started in 4 steps

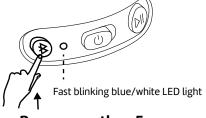
Turn on the headphones





Enter pairing mode





Press more than 5 secs

Connect to BlueTooth device



Control your music from the connected device

## POGS BlueTooth 'The Gecko'

## What else can I do?

Play/ Pause music on your POGS headphones

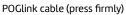




Press to play/ pause music

Share music using POGlink





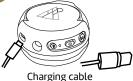
- 1 Connect the triangular  $\bigcirc$  plug to the left can of your POGS headphones
- 2 Connect the other end of the POGlink cable to the left can of another POGS headphones

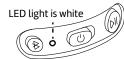


- 1 Connect the round ( ) plug to the right
  - 2 Connect the angled plug to your device (phone, tablet, Playstation ect.)

QuickSafe cable (press firmly)

Charge the battery





- 1 Connect the charging cable with the headphones and your own USB adapter
- 2 Plug the adapter in the socket