

TN3215-R-5 Cavity-ferrite Transmitter Combiner, 8.5" Cavities, 459-512 MHz

- Minimum Tx-Tx separation of 0.1 MHz
- · Low loss broad band dual stage isolators
- · Uses high 'Q' 1/4 wave bandpass cavity filters that are horizontally mounted
- Expandable for more channels

Sinclair's 'TN321x-R-y' series cavity ferrite transmitter combiners are available in 2 to 5 channel configurations for use in systems from 406-512 MHz. Each channel on these combiners includes a low-loss, broad band single or dual-stage isolator and High 'Q' 1/4 wave bandpass cavity filter suitable for close channel separations, typically 100 KHz.

The 'TN321x-R-y' series combiners can be expanded to 20 channels. For expansion please contact the Sinclair Systems group.

The model naming convention is described below:

x= Number of channels:

x=2	2 channels
X -2	
x=3	3 channels


- x=3 3 channels x=4 4 channels
- x=5 5 channels
- x=6 6 channels

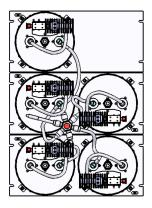
y= Sub-Band:

y=3 y=4

y=5

406-440 MHz 430-470 MHz 459-512 MHz





Region	United States	Europe, Middle East and Africa	Caribbean and Latin America	Canada and rest of the world
Telephone	USA: 1 800 263 3275	International: +44 (0) 1487 84 28 19	International: +1 905 726 7676	Canada: 1 800 263 3275 International: +1 905 727 0165
E-mail	salesusa@sinctech.com	salesuk@sinctech.com	salesla@sinctech.com	salescan@sinctech.com
Product Specificatio EPR 018638 Customer Tech Mar		TN3215-R-5	Issue: 3	Dated: 15-03-18 Dated: 21-11-11
		Sinclair's commitment to product leadership may result in improvement or change to this product		

r's commitment to product leadership may result in improvement or change to this proc Copyright © Sinclair Technologies



A Norsat Company 🔟 Norsat

Transmitter Combiners UHF and Tetra Transmitter Combiners TN321x-R-y Series

Electrical Specifications			
Frequency Range	MHz 459 to 512		
Number of channels		5	
Input Connectors		N-Female	
Output Connectors	N-Female		
Input VSWR (max)	1.25:1		
Output VSWR	2:1		
Maximum Input Power (per channel)	W	125	*1
Frequency separation (min)	MHz	0.1	
Isolation Tx to Tx	dB	60	
Isolation antenna to Tx	dB 50		
Cavity electrical length		1/4	

Notes

*1 : 80 Watts at 100KHz spacing 125 Watts at >= 150KHz spacing

Ordering Information

Specify one Tx frequency per channel.

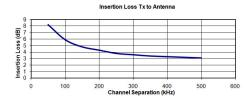
Mechanical Specifications

Width	in (mm)	19 (483)		
Depth	in (mm)	21.5 (546)		
Length/ Height	in (mm)	26.25 (667)		
Finish		Black		
Weight	lbs (kg)	60 (27.24)		
Shipping dimensions	in (mm)	17x22x22 (432x559x559)		

°F (°C)

Environmental Specifications

Temperature range



Region	United States	Europe, Middle East and Africa	Caribbean and Latin America	Canada and rest of the world
Telephone	USA: 1 800 263 3275	International: +44 (0) 1487 84 28 19	International: +1 905 726 7676	Canada: 1 800 263 3275 International: +1 905 727 0165
E-mail	salesusa@sinctech.com	salesuk@sinctech.com	salesla@sinctech.com	salescan@sinctech.com
Product Specification Sheet EPR 018638 Customer Tech Manual 006273		TN3215-R-5	Issue: 3	Dated: 15-03-18 Dated: 21-11-11
		Sinclair's commitment to product leadership may result in improvement or change to this product		

-22 to +140 (-30 to +60)

Copyright © Sinclair Technologies