


Transmitter Combiners 700 -1000 MHz Transmitter Combiners TJ4 Series

### TJ4233 Cavity-Ferrite Transmitter Combiner, 3 channel, 7" Cavities, 806-960 MHz

- Allows for minimum Tx-Tx spacings of 250 KHz
- · Expandable for more channels
- · High Q bandpass cavity filters with dual low-loss isolators
- Enclosed cabinet

Sinclair's 'TJ' series cavity ferrite transmitter combiners are available in 2- to 6channel configurations for use in systems from 132-960 MHz. Each channel on these combiners includes a low-loss single or dual-stage isolator and Sinclair-developed High 'Q' bandpass cavity filter. The 806-960 MHz 'TJ' series utilizes very high 'Q' three-quarter wavelength cavities, and is especially suitable for close channel separations, typically 250 kHz. All models are 19-inch rack mountable. The 'TJ' series combiner is easily expanded to 20 channels, and is the building block used in many Sinclair combining systems. Common electrical specifications are shown below. To select the combiner ideally suited to your application, please consult your Sinclair representative. Sinclair has developed an extensive range of cellular combiners, designed to meet the operational requirements of both large and small cellular systems.



Region	United States	Europe, Middle East and Africa	Caribbean and Latin America	Canada and rest of the world
Telephone	USA: 1 800 263 3275	International: +44 (0) 1487 84 28 19	International: +1 905 726 7676	Canada: 1 800 263 3275 International: +1 905 727 0165
E-mail	salesusa@sinctech.com	salesuk@sinctech.com	salesla@sinctech.com	salescan@sinctech.com
Product Specification Sheet EPR 017767		TJ4233	Issue: 11	Dated: 22-10-15 Dated: 22-10-15
Customer Tech Manual 006647		Sinclair's commitment to product leadership may result in improvement or change to this product		



## A Norsat Company 🔟 Norsat

# Transmitter Combiners 700 -1000 MHz Transmitter Combiners TJ4 Series

Electrical Specifications			
Frequency Range	MHz	806 to 960	
Input VSWR (max)		1.25:1	
Input Connectors		N-Female	
Output Connectors		N-Female	
Power (Per Channel)	W	125	
Frequency separation (min)	MHz	0.25	
Insertion Loss (max) Tx to Ant	dB	3.7	
Isolation Tx to Tx	dB	70	
Isolation antenna to Tx	dB	60	
Output VSWR		2:1	
Number of channels		3	

#### Notes

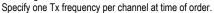
Ordering Information

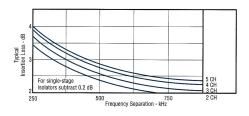
**Mechanical Specifications** 

Width	in (mm)	19 (483)	
Depth	in (mm)	18.5 (470)	
Length/ Height	in (mm)	12.25 (311)	
Weight	lbs (kg)	20 (9.08)	
Actual Shipping weight	lbs (kg)	45 (20.43)	
Shipping dimensions	in (mm)	23x23x18 (584x584x457)	*1

### **Environmental Specifications**

 Temperature range
 °F (°C)
 -22 to +140 (-30 to +60)





Region	United States	Europe, Middle East and Africa	Caribbean and Latin America	Canada and rest of the world	
Telephone	USA: 1 800 263 3275	International: +44 (0) 1487 84 28 19	International: +1 905 726 7676	Canada: 1 800 263 3275 International: +1 905 727 0165	
E-mail	salesusa@sinctech.com	salesuk@sinctech.com	salesla@sinctech.com	salescan@sinctech.com	
Product Specification Sheet EPR 017767		TJ4233	Issue: 11	Dated: 22-10-15 Dated: 22-10-15	
Customer Tech Manual 006647		Sinclair's commitment to product leadership may result in improvement or change to this product			

If s commitment to product leadership may result in improvement or change to this product Copyright © Sinclair Technologies

<sup>\*1 :</sup> Usually 2 packages,2nd is 23x23x12"