



SD212-SF3P2LDF(D00) 2 dipole, 4.5 dBd, bi-directional, low PIM, 190-225 MHz

- · 2-bay dipole antenna that covers the 190-225 MHz band
- · 4.5 dBd gain with bi-directional pattern
- · 250W power handling
- · Can be top or side mounted (Universal Mount)


## Recommend SMK-125-A3 or SMK-125-A7 for Offset Side Mount. Available from Sinclair separately.

The SD212-L series is an extremely rugged 2-bay exposed dipole antenna designed for applications where moderate gain is required and Passive Intermodulation interference (PIM) is a consideration. These premium-quality antennas are well suited for public safety applications.

The SD212-L provides industry leading -150 dBc Passive Intermodulation (PIM) performance.

## **Application Notes**

- The SD212-L is a rugged low-PIM, medium gain dipole antenna designed to provide coverage for public safety applications. The SD212-L is especially well suited to multicoupled applications where PIM is a consideration.
- Sub bands: 118-138 MHz (F1) 138-174 MHz (F2) 190-225 MHz (F3)



Region	United States	Europe, Middle East and Africa	Caribbean and Latin America	Canada and rest of the world
Telephone	USA: 1 800 263 3275	International: +44 (0) 1487 84 28 19	International: +1 905 726 7676	Canada: 1 800 263 3275 International: +1 905 727 0165
E-mail	salesusa@sinctech.com	salesuk@sinctech.com	salesla@sinctech.com	salescan@sinctech.com
Product Specification Sheet EPR 017975-2		SD212-SF3P2LDF(D00)	Issue: 5	Dated: 05-06-17 Dated: 30-09-13





## Antennas Low Band, Aviation, and VHF Antennas SD212-L - PIM Certified Series

A Norsat Company in Norsat

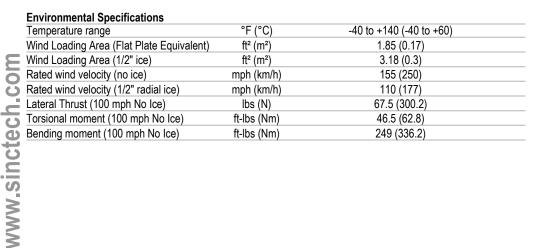
Electrical Specifications		
Frequency Range	MHz	190 to 225
Connector		7/16 DIN-Female
Gain (nominal)	dBd (dBi)	4.5 (6.6)
Input VSWR (max)		1.5:1
Polarization		vertical
Impedance	Ω	50
Pattern		Bi-directional
Vertical beamwidth (typ)	degrees	36
Average Power Input (max)	W	250
Passive intermod. (2x20W, 3rd ord.)	dBc	-150
Lightning protection		DC ground
Electrical tilt (available)	0,2,4,6,8, or 10 degrees	

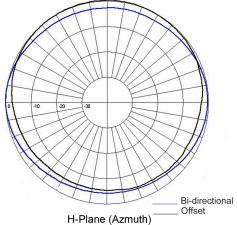
Notes \*1 : Qty 2

Machanical Specifications

wechanical Specifications			
Width	in (mm)	30.3 (770)	
Depth	in (mm)	3 (76)	
Length/ Height	in (mm)	120 (3048)	
Base pipe diameter	in (mm)	1.9 (48)	
Radiating element material		aluminum	
Base pipe material		aluminum	
Weight	lbs (kg)	23.6 (10.71)	
Weight iced (1/2" ice)	lbs (kg)	55.9 (25.38)	
Mounting Hardware (Optional)		Clamp005, Clamp015, or Clamp130	**
Recommended For Offset Side Mount:		SMK-125-A3 or SMK-125-A7	
Mounting configurations		Universal Mount	
Actual shipping weight	lbs (kg)	41.4 (18.8)	
Shipping dimensions	in (mm)	124x36x4 (3150x914x102)	

**Ordering Information** Clamps must be orderd separately.





Region	United States	Europe, Middle East and Africa	Caribbean and Latin America	Canada and rest of the world
Telephone	USA: 1 800 263 3275	International: +44 (0) 1487 84 28 19	International: +1 905 726 7676	Canada: 1 800 263 3275 International: +1 905 727 0165
E-mail	salesusa@sinctech.com	salesuk@sinctech.com	salesla@sinctech.com	salescan@sinctech.com
Product Specification Sheet EPR 017975-2		SD212-SF3P2LDF(D00)	Issue: 5	Dated: 05-06-17 Dated: 30-09-13