

Antennas Low Band, Aviation, and VHF Antennas SD210-H Series

A Norsat Company 🕡 Norsat

SD210-HF1P2SNM

1 dipole, 2.0 dBd, bi-directional, HD,118-138 MHz

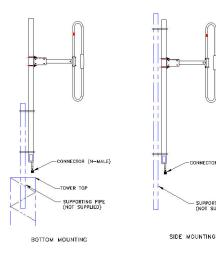
Also referred as: SRL210CNM*1-2

- Covers the entire 118-138 MHz band
- 2 dBd gain with bi-directional pattern
- · Heavy duty with 200 Watt power handling
- Can be top or side mounted (Universal mount)

Recommend SMK-425-A3-T3 or SMK-425-A7-T3 for Offset Side Mount. Available from Sinclair separately.

The SD210-H series of antennas is unique in its high efficiency and exceptionally wide bandwidth, covering the frequency ranges of 118-138, and 138-174 MHz with a VSWR of 1.5:1 or better. Because of its bandwidth, the SD210 series is perfectly suited for multicoupled systems.

Two model variants of this rugged antenna are available (Offset which offers 2.5 dBd of gain, and bi-directional with 2.0 dBd of gain).



Region	United States	Europe, Middle East and Africa	Caribbean and Latin America	Canada and rest of the world
Telephone	USA: 1 800 263 3275	International: +44 (0) 1487 84 28 19	International: +1 905 726 7676	Canada: 1 800 263 3275 International: +1 905 727 0165
E-mail	salesusa@sinctech.com	salesuk@sinctech.com	salesla@sinctech.com	salescan@sinctech.com

Product Specification Sheet EPR 018424 Customer Tech Manual 005035 SD210-HF1P2SNM

Issue: 3

Dated: 14-12-16 Dated: 30-09-13



Mounting configurations

Recommended For Offset Side Mount:



Antennas Low Band, Aviation, and VHF Antennas SD210-H Series

A Norsat Company in Norsat

Electrical Specifications			
Frequency Range	MHz	118 to 138	
Connector		N-Male	*1
Gain (nominal)	dBd (dBi)	2 (4.1)	
VSWR (max)		1.5:1	
Polarization		vertical	
Impedance	Ω	50	
Pattern		Bi- directional	
Vertical beamwidth (typ)	degrees	68	
Average Power Input (max)	W	200	
Lightning protection		DC ground	
Main Beam Electrical Tilt (Downtilt)	degrees	Not available	

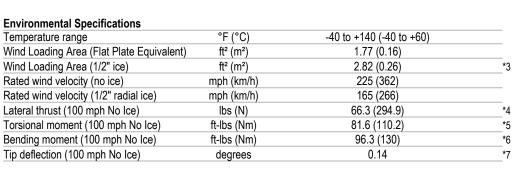
Notes

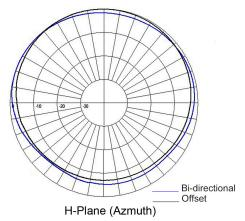
- *1 : N-Female available
- *2 : Qty 2
- *3:0.5" radial ice
- *4 : Value based on 100 mph with 0" ice
- *5 : Value based on 100 mph with 0" ice
- *6 : Value based on 100 mph with 0" ice
- *7: Value based on 100 mph with 0" ice

Mechanical Specifications	
Width	n (mm) 51 (1295)
Depth in	n (mm) 3.5 (89)
Length/ Height in	n (mm) 72 (1829)
Base pipe diameter in	n (mm) 2.38 (60)
Base pipe mounting length in	n (mm) 36 (914)
Radiating element material	aluminum
Weight	bs (kg) 23 (10.44)
Weight iced (1/2" ice)	bs (kg) 45.3 (20.57)
Mounting Hardware (Optional)	Clamp147 or Clamp015 *2
Estimated Shipping Weight Ibs	bs (kg) 38 (17.25)
Shipping dimensions in	n (mm) 84x48x6 (2134x1219x152)

Ordering Information

Clamps must be ordered separately.





Region	United States	Europe, Middle East and Africa	Caribbean and Latin America	Canada and rest of the world
Telephone	USA: 1 800 263 3275	International: +44 (0) 1487 84 28 19	International: +1 905 726 7676	Canada: 1 800 263 3275 International: +1 905 727 0165
E-mail	salesusa@sinctech.com	salesuk@sinctech.com	salesla@sinctech.com	salescan@sinctech.com
Product Specification Sheet		SD210-HF1P2SNM	Issue: 3	Dated: 14-12-16

Universal Mount

SMK-425-A3-T3 or SMK-425-A7-T3