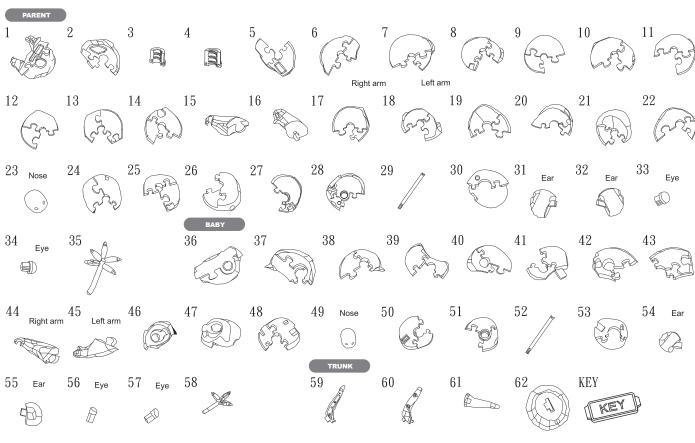
INSTRUCTIONS

AGES 12+

INSTRUCTIONS

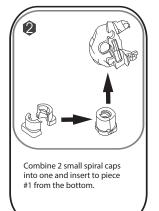
item # 31222

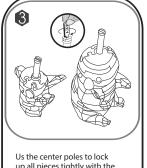
- 1. Please count and make sure all pieces are present before assembly.
- 2. The pole pieces are delicate. To prevent damage, do not use excessive force.
- 3. Assemble crystal puzzle by putting the puzzle pieces together in the order shown below.
- 4. Missing a piece? Email info@ugames.com or call (415) 503-1600 with missing piece number.



HINTS







Us the center poles to lock up all pieces tightly with the key enclosed.



