Supreme Stands

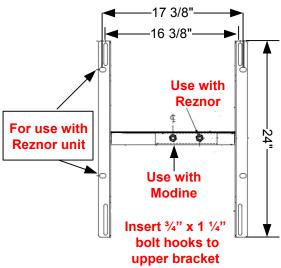
for HVAC Equipment

18550 County Rd. 81 Maple Grove, MN 55369 763-428-3677

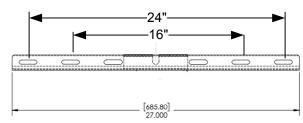
Unit Heater Bracket

Part Number: UH24-UNV

- Mount upper bracket to ceiling
- Attach lower bracket to unit
- Simply hook unit to upper bracket and tighten
- Hardware included with powder coat finish
- Rotates to any angle
- Carriers up to 400 lb.
- Works with Modine, Reznor, Sterling and most brands



Lower Bracket (bolts to unit) using 3/4 x 3/8" bolts & washers



Ceiling Bracket (bolts to ceiling)
Using 2 ½" x 3/8 lag bolts & washers

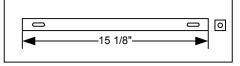
Hardware included

- 1- 1/2" x 1-1/4" flange bolt
- 2- 2 ½ x 3/8 lag bots
- 4- 3/4 x 3/8 bolts
- 4-3/8 locking nuts
- 10-3/8 bonded washers
- 2- safety brackets

to level unit

Available parts for Modine & Reznor

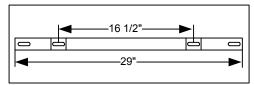
Part # R-Angle M-Angle Modine HD100 & 125 requires Part # M-Angle



Hardware included

- 4- 3/4 x 3/8 bolts
- 4-3/8 locking nuts
- 8- 3/8 bonded washers

Reznor UDX150-400 requires Part # R-Angle



Hardware included

- 4- 3/4 x 3/8 bolts
- 4-3/8 bonded washers



Modine Hot Dawg 30 to 75,000 btu



Modine Hot Dawg 100 to 125,000 btu Use M-Angle



Reznor UDX & UDZ 30 to 125,000 btu



Reznor UDX & UDZ 150 to 400,000 btu Use R-Angle