

### **B2B Transparency Report**

Reviewed by Saphe: 04/10/2023

Mighty Fine Manufacturing Producer:

Perfect Plant – 10mg Sugar Free Apple Cider Vinegar **Product Name:** 

Gummy Batch ID: (RE76)G89 03/01/2024 **Product Expiration:** 





### Seed/Clone

Verified Lab COA	Licensed Producer	Certified Seed









#### **Biomass**

Verified	Licensed	Cultivation
.ab COA	Producer	Practices









### Extract

Verified	Licensed	Extraction
Lab COA	Producer	Practices









### Final Formulation

THC Compliant (≥0.3%)	CBD Potency	Tested fo









Supplier Name:	Confidential
Lab Name:	N/A



Supplier Name:	Confidential
Lab Name:	Internal

ıtation	

03. Extract Documentation		
Supplier Name:	Confidential	
Lab Name:	Gobi Hemp, CO	

04. Final F	ormulation
	6 6 1 1 1

Supplier Name: Lab Name: Gobi Hemp, CO

License	Verified (Y/N)
Colorado Industrial Hemp	Yes

License	Verified (Y/N)
Colorado Industrial Hemp	Yes

License	Verified (Y/N)
- Colorado Food Manufacturer - Tennessee Food Processor License	Yes

License	Verified (Y/N)
Tennessee Food Processor License	Yes

Testing Documentation	Verified (Y/N)

Testing Documentation	Verified (Y/N)	
Potency	Yes	

Testing Documentation	Verified (Y/N)
Potency: THC & CBD	Yes

Testing Documentation	Verified (Y/N)
Potency: THC & CBD	Yes
Pesticides	Yes
Heavy Metals	Yes
Mycotoxins	Yes
Mold/Microbials	Yes

Certifications	Verified (Y/N)
USDA Organic	Yes

Certifications	Verified (Y/N)
USDA Organic	Yes

Certifications	Verified (Y/N)
GMP Certified	Yes
Kosher	Yes
ISO 9001:2015	Yes
FDA Registered	Yes
Non-GMO	Yes

Certifications	Verified (Y/N)

### **Gobi Hemp - Certificate of Analysis**



Manifest: 2303280009

Sample ID: 1A-GHEMP-2303280009-0002 Sample Name: Sugar Free ACV 10mg - (RE76)G89

Sample Type: Infused (edible) Client ID: CID-50292

Client: Mighty Fine Manufacturing

Address: 423 Houston Street, Suite 100, Nashville, TN 37203 **Test Performed:** Potency

Report No: P-2303280009-V1

Receive Date: 2023-03-28 **Test Date:** 2023-03-28 Report Date: 2023-03-30 Sample Condition: Good Method Reference: GH-OP-06

Scope: The content of 21 cannabinoids was determined by an in-house developed method certified by CDPHE for solvent extraction followed by High Performance Liquid Chromatography with Diode Array Detection.

	mg/unit	mg/g
Total THC	10.10	2.02
Total CBD	1.03	0.21
Total CBG	0.08	0.02
Total Cannabinoids	11.47 2.29	
Total THC:CBD Ratio	9.81 : 1	
Net Weight (g)	5.00	

Total CBD = CBD + (CBDA x 0.877); Total CBG = CBG + (CBGA x 0.877)

Total THC = $\Delta^9$ THC + (THCA x 0.877)		
Cannabinoids	mg/unit	mg/g
CBDVA	ND	ND
CBDV	ND	ND
CBDA	ND	ND
CBGA	ND	ND
CBG	0.08	0.02
CBD	1.03	0.21
Δ9 THCV	ND	ND
Δ9 THCVA	ND	ND
CBN	ND	ND
CBNA	ND	ND
EXO-THC	0.18	0.04
Δ9 THC	10.10	2.02
Δ8 THC	ND	ND
Δ10-S THC	ND	ND
CBL	ND	ND
Δ10-R THC	ND	ND
CBC	ND	ND
Δ9 THCA	ND	ND
CBCA	ND	ND
CBLA	ND	ND
CBT	0.08	0.02
ND - not detected; T - trace; ULOQ - upper limit of quantitation		

Lab Comments:

2023-03-30 Dave Wells Laboratory Manager Date



This report has been prepared by Gobi Hemp Laboratory exclusively for our Client and their Authorized Representatives. All analytical work is conducted in accordance with a mutually agreed upon scope of work and the terms and conditions as expressed in the Gobi Hemp Laboratory Service Agreement. This report is not to be reproduced in whole or in part without prior written approval. The results shown on this report relate only to the samples submitted to the laboratory. Estimated Uncertainty available upon request. Only cannabinoids included in the table above are ISO/IEC 17025:2017 accredited.



# Gobi Hemp

## **Analytical Report - Certificate of Analysis**



Manifest: 2303280009

**Sample ID:** 1A-GHEMP-2303280009-0002 **Sample Name:** Sugar Free ACV 10mg - (RE76)G89

**Sample Type:** Infused (edible) **Client ID:** CID-50292

Client: Mighty Fine Manufacturing

Address: 423 Houston Street, Suite 100, Nashville, TN 37203

Test Performed: Hemp Lab

Intended Use: Oral Consumption or Audited

Product

**Report No:** MT-2303280009-V1

 Receive Date:
 2023-03-28

 Test Date:
 2023-03-29

 Report Date:
 2023-03-30

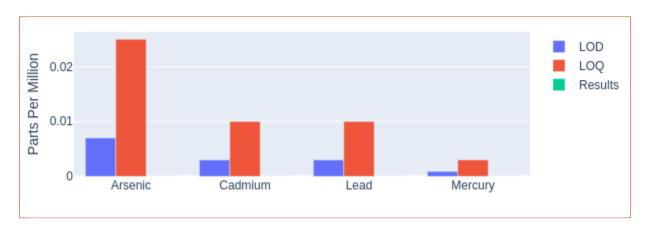
 Sample Condition:
 Good

Method Reference: GH-OP-17

Scope: Arsenic, Cadmium, Lead and Mercury were determined by an Inductively Coupled Plasma Mass Spectrometer (ICP-MS) using an in-house developed method.

Elemental Impurities	LOD (ppm)	LOQ (ppm)	Parts Per Million (ppm)
Arsenic	0.007	0.025	ND
Cadmium	0.003	0.01	ND
Lead	0.003	0.01	ND
Mercury	0.0009	0.003	ND

ND - not detected; T - trace; ULOQ - upper limit of quantitation; LOD - limit of detection; LOQ - limit of quantitation



Lab Comments:

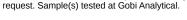
Jn lean

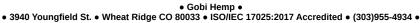
2023-03-30

Date

Jon Person Client Relations Manager

This report has been prepared by Gobi Hemp Laboratory exclusively for our Client and their Authorized Representatives. All analytical work is conducted in accordance with a mutually agreed upon scope of work and the terms and conditions as expressed in the Gobi Hemp Laboratory Service Agreement. This report is not to be reproduced in whole or in part without prior written approval. The results shown on this report relate only to the samples submitted to the laboratory. Estimated Uncertainty available upon







## **Gobi Hemp**

### **Microbial Contaminant Report - Certificate of Analysis**



Manifest: 2303280009

1A-GHEMP-2303280009-0002 Sample ID: Sample Name: Sugar Free ACV 10mg - (RE76)G89

Sample Type: Infused (edible) Client ID: CID-50292

Client: Mighty Fine Manufacturing

423 Houston Street, Suite 100, Nashville, TN 37203 Address:

**Test Performed:** Hemp Lab Report No:

Report Date:

M-2303280009-V1

Receive Date: 2023-03-28 Test Date: 2023-03-28

Sample Condition: Good

Method Reference: MBH-OP-02, MBH-OP-03,

MBH-OP-05, MBH-OP-10,

MBH-OP-11

2023-03-31

Scope: Contaminant testing for the identified pathogens Salmonella spp. and Shiga Toxin Virulence Genes, O26,O45, O103, O111, O121, O145 and O157:H7 serogroups of Escherichia coli (STEC) was performed through Polymerase Chain Reaction (PCR) presumptive experimentation, and confirmed through cultural methodology where applicable. Results for Salmonella spp. and STEC are represented as a negative or positive determination, a negative result indicating no detection of the respective contaminant.

Total Yeast and Mold Count (TYMC)/Total Aerobic Count(TAC)/Total Coliform Count (TCC) were determined through 3M™ Petrifilm™ plating technology. The TYMC/ TAC/TCC is represented as a count in colony forming units per gram (cfu/g).

Microbial Contaminants	Results
Salmonella spp.	ND
STEC	ND
Total Yeast and Mold	<100 CFU/g
Total Aerobic	<100 CFU/g
Total Coliform	<100 CFU/g

STEC - shiga toxin-producing *Escherichia coli*; TYMC - total yeast and mold count; TAC - Total Aerobic Count; TCC - Total Coliform Count; NT - Not Tested;

Lab Comments:

Jon Person Client Relations Manager

2023-03-31



This report has been prepared by Gobi Hemp Laboratory exclusively for our Client and their Authorized Representatives. All analytical work is conducted in accordance with a mutually agreed upon scope of work and the terms and conditions as expressed in the Gobi Hemp Laboratory Service Agreement. This report is not to be reproduced in whole or in part without prior written approval. The results shown on this report relate only to the samples submitted to the laboratory. Estimated Uncertainty available upon



## **Gobi Hemp - Certificate of Analysis**



Manifest: 2303280009

1A-GHEMP-2303280009-0002 Sample ID:

Sample Name: Sugar Free ACV 10mg - (RE76)G89

Sample Type: Infused (edible) Client ID: CID-50292

Client: Mighty Fine Manufacturing

Address: 423 Houston Street, Suite 100, Nashville, TN 37203 Test Performed: Hemp Lab

PE-2303280009-V1 Report No:

Receive Date: 2023-03-28 Test Date: 2023-04-06 Report Date: 2023-04-06

Sample Condition: Good Method Reference: GH-OP-11

Scope: The content of 60 pesticides were quantified using liquid chromatography coupled to multiple mass spectrometry (LC-MS2) equipped with electrospray ionization (ESI) in positive mode after sample extraction using methodology based on AOAC 2007 and EN 15662 standard procedures. Identification was based on the retention time of each compound and the product mass generated using single reaction monitoring (SRM), and quantitation was determined using external standard calibration.

Analyte	Reporting Level µg/g	μg/g	Analyte	Reporting Level µg/g	μg/g
Avermectin B1a	0.1	ND	Hexythiazox	0.1	ND
Acephate	0.1	ND	lmazilil	0.1	ND
Acetamiprid	0.1	ND	Imidacloprid	0.1	ND
Aldicarb	0.1	ND	Kresoxim Methyl	0.1	ND
Azoxystrobin	0.1	ND	Malathion	0.1	ND
Bifenazate	0.1	ND	Metalaxyl	0.1	ND
Bifenthrin	0.1	ND	Methiocarb	0.1	ND
Boscalid	0.1	ND	Methomyl	0.1	ND
Captan	0.1	ND	Mevinphos*	0.1	ND
Carbaryl	0.1	ND	MGK-264	0.1	NT
Carbofuran	0.1	ND	Myclobutanil	0.1	ND
Chlorantraniliprole	0.1	ND	Oxamyl	0.1	ND
Chlordane	0.1	ND	Paclobutrazol	0.1	ND
Chlorpyrifos	0.1	ND	Pentachloronitrobenzene	0.1	ND
Clofentazine	0.1	ND	Permethrin*	0.1	ND
Coumaphos	0.1	ND	Imidan(Phosmet)	0.1	ND
Baythroid (Cyfluthrin)*	0.1	NT	Piperonyl Butoxide	0.1	ND
Cypermethrin*	0.1	NT	Propiconazole	0.1	ND
Dichlorvos	0.1	ND	Propuxor	0.1	ND
Diazinon	0.1	ND	Pyrethrin*	0.1	ND
Dimethoate	0.1	ND	Pyridaben	0.1	ND
Dimethomorph*	0.1	ND	Spinetoram	0.1	ND
Prophos	0.1	ND	Spinosad*	0.1	ND
Etofenprox	0.1	ND	Spiromefesin	0.1	ND
Etoxazole	0.1	ND	Spirotetramat	0.1	ND
Fenhexamid	0.1	ND	Spiroxamine	0.1	ND
Fenoxycarb	0.1	ND	Tebuconazole	0.1	ND
Fenpyroximate	0.1	ND	Thiacloprid	0.1	ND
Fipronil	0.1	ND	Thiamethoxam	0.1	ND
Flonicamid	0.1	ND	Trifloxystrobin	0.1	ND
Fludioxonil	0.1	ND			

Lab Comments:

2023-04-06

Date





# **Gobi Hemp**

## **Analytical Report - Certificate of Analysis**



Manifest: 2303280009

**Sample ID:** 1A-GHEMP-2303280009-0002 **Sample Name:** Sugar Free ACV 10mg - (RE76)G89

Sample Type: Infused (edible)
Client ID: CID-50292

Client: Mighty Fine Manufacturing

Address: 423 Houston Street, Suite 100, Nashville, TN 37203

Test Performed: Hemp Lab

**Report No:** R-2303280009-V1

 Receive Date:
 2023-03-28

 Test Date:
 2023-04-04

 Report Date:
 2023-04-07

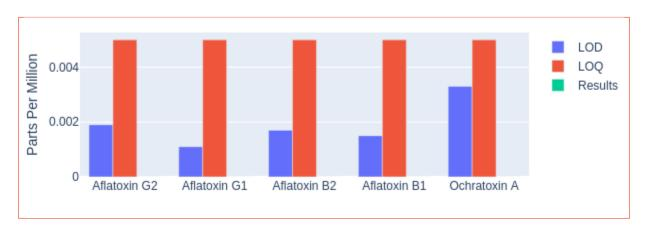
Sample Condition: Good

Method Reference: GH-OP-16

Scope: Ochratoxin and Total Aflatoxin were quantified using liquid chromatography coupled to multiple mass spectrometry (LC-MS/MS) equipped with electrospray ionization (ESI) in positive mode after sample extraction. Identification was based on the retention time of each compound and the product mass generated using single reaction monitoring (SRM). Quantitation was determined using external calibration.

Mycotoxins	LOD (ppm)	LOQ (ppm)	Reporting Limits (ppm)	Parts Per Million (ppm)
Aflatoxin G2	0.0019	0.0050	0.0050	ND
Aflatoxin G1	0.0011	0.0050	0.0050	ND
Aflatoxin B2	0.0017	0.0050	0.0050	ND
Aflatoxin B1	0.0015	0.0050	0.0050	ND
Ochratoxin A	0.0033	0.0050	0.0050	ND

ND - not detected; T - trace; ULOQ - upper limit of quantitation; LOD - limit of detection; LOQ - limit of quantitation



Lab Comments:

Kristen Kenworthy, Laboratory Operations Manager

2023-04-07

Date



This report has been prepared by Gobi Hemp Laboratory exclusively for our Client and their Authorized Representatives. All analytical work is conducted in accordance with a mutually agreed upon scope of work and the terms and conditions as expressed in the Gobi Hemp Laboratory Service Agreement. This report is not to be reproduced in whole or in part without prior written approval. The results shown on this report relate only to the samples submitted to the laboratory. Estimated Uncertainty available upon request.

