

B2B Transparency Report

Reviewed by Saphe: 10/06/2023

Producer: Mighty Fine Manufacturing

Product Name: Perfect Plant – 10mg Delta 9 Passion Fruit Shot

Batch ID: (RE60)(RE76)(E35)H40

Product Expiration: 02/25/2024





Seed/Clone

| beed, Oldlie | | |
|---------------------|----------------------|-------------------|
| Verified Lab COA | Licensed Producer | Certified Seed |
| N/A | | N/A |



Biomass

| Verified | Licensed | Cultivation |
|----------|----------|-------------|
| Lab COA | Producer | Practices |
| | | |



| Verified | Licensed | Extraction |
|----------|----------|------------|
| Lab COA | Producer | Practices |
| | | |







Final Formulation

CBD

THC

Compliant

(≥0.3%)



01. Seed/Clone Documentation

| Supplier Name: | Confidential |
|----------------|--------------|
| Lab Name: | N/A |



| Lab Name: | Internal |
|-----------|-----------|
| Lab Name. | IIICIIIai |

| 03. Extract De | ocumentation |
|----------------|--------------|
| Supplier Name: | Confidential |

Gobi Hemp, CO

| 04. Final Formulation | | |
|-----------------------|---------------|--|
| Supplier Name: | Confidential | |
| Lab Name: | Gobi Hemp, CO | |

| License | Verified (Y/N) |
|-----------------------------|----------------|
| Colorado Industrial Hemp | Yes |

| License | Verified (Y/N) |
|-----------------------------|----------------|
| Colorado Industrial Hemp | Yes |

| License | Verified (Y/N) |
|--|----------------|
| - Colorado Food Manufacturer - Tennessee Food Processor License | Yes |

| License | Verified (Y/N) |
|-------------------------------------|----------------|
| Tennessee Food Processor License | Yes |

| Testing Documentation | Verified (Y/N) |
|--------------------------|----------------|
| | |

| Testing Documentation | Verified (Y/N) |
|--------------------------|----------------|
| Potency | Yes |

| Testing Documentation | Verified (Y/N) |
|--------------------------|----------------|
| Potency: THC & CBD | Yes |

| Testing Documentation | Verified (Y/N) |
|--------------------------|----------------|
| Potency: THC & CBD | Yes |
| Pesticides | Yes |
| Heavy Metals | Yes |
| Mycotoxins | Yes |
| Mold/Microbials | Yes |

| Certifications | Verified (Y/N) |
|----------------|----------------|
| USDA Organic | Yes |

| Certifications | Verified (Y/N) | |
|----------------|----------------|--|
| USDA Organic | Yes | |

| Certifications | Verified (Y/N) |
|----------------|----------------|
| GMP Certified | Yes |
| Kosher | Yes |
| ISO 9001:2015 | Yes |
| FDA Registered | Yes |
| Non-GMO | Yes |

| Certifications | Verified (Y/N) |
|----------------|----------------|
| | |

Gobi Hemp -Amended Report For: Certificate of Analysis



Manifest: 2308290006

Sample ID: 1A-GHEMP-2308290006-0001

Sample Name: 10mg Delta 9 Passion Fruit Shot - (RE76)(RE78)(E35)H40

Sample Type: Infused (edible) Client ID: CID-50292

Client: Mighty Fine Manufacturing

Address: 423 Houston Street, Suite 100, Nashville, TN 37203 Test Performed: Potency

Report No: A-P-2308290006-V1

Receive Date: 2023-08-29 **Test Date:** 2023-08-30 Report Date: 2023-10-02 Sample Condition: Good Method Reference: GH-OP-06

Scope: The content of 21 cannabinoids was determined by an in-house developed method certified by CDPHE for solvent extraction followed by High Performance Liquid Chromatography with Diode Array Detection.

| | mg/unit | mg/g |
|---------------------|---------|------|
| Total THC | 9.43 | 0.10 |
| Total CBD | 11.16 | 0.12 |
| Total CBG | ND | ND |
| Total Cannabinoids | 20.59 | 0.23 |
| Total THC:CBD Ratio | 1:1.18 | |
| Net Weight (g) | 90.00 | |

Total CBD = CBD + (CBDA x 0.877); Total CBG = CBG + (CBGA x 0.877)

| Total THC = Δ^9 THC + (THCA x 0.877) | | | | |
|---|---------|------|--|--|
| Cannabinoids | mg/unit | mg/g | | |
| CBDVA | ND | ND | | |
| CBDV | ND | ND | | |
| CBDA | ND | ND | | |
| CBGA | ND | ND | | |
| CBG | ND | ND | | |
| CBD | 11.16 | 0.12 | | |
| Δ9 THCV | ND | ND | | |
| Δ9 THCVA | ND | ND | | |
| CBN | ND | ND | | |
| CBNA | ND | ND | | |
| EXO-THC | ND | ND | | |
| Δ9 THC | 9.43 | 0.10 | | |
| Δ8 THC | ND | ND | | |
| Δ10-S THC | ND | ND | | |
| CBL | ND | ND | | |
| Δ10-R THC | ND | ND | | |
| CBC | ND | ND | | |
| Δ9 THCA | ND | ND | | |
| CBCA | ND | ND | | |
| CBLA | ND | ND | | |
| CBT | ND | ND | | |
| ND - not detected; T - trace; ULOQ - upper limit of quantitation; | | | | |

Lab Comments: Name corrected

Kristen Kenworthy, Laboratory Operations Manager

2023-10-02

Date



This report has been prepared by Gobi Hemp Laboratory exclusively for our Client and their Authorized Representatives. All analytical work is conducted in accordance with a mutually agreed upon scope of work and the terms and conditions as expressed in the Gobi Hemp Laboratory Service Agreement. This report is not to be reproduced in whole or in part without prior written approval. The results shown on this report relate only to the samples submitted to the laboratory. Estimated Uncertainty available upon request. Only cannabinoids included in the table above are ISO/IEC 17025:2017 accredited.





Gobi Hemp

Amended Report For: Microbial Contaminant Report 2308290006-V1 - Certificate of Analysis



Manifest: 2308290006

Sample ID: 1A-GHEMP-2308290006-0001

Sample Name: 10mg Delta 9 Passion Fruit Shot - (RE76)(RE78)(E35)H40

Sample Type: Infused (edible) **Client ID:** CID-50292

Client: Mighty Fine Manufacturing

Address: 423 Houston Street, Suite 100, Nashville, TN 37203

Test Performed: Hemp Lab

Report No: A-M-2308290006-V1

 Receive Date:
 2023-08-29

 Test Date:
 2023-08-29

 Report Date:
 2023-10-02

Sample Condition: Good

Method Reference: MBH-OP-02, MBH-OP-03,

MBH-OP-05, MBH-OP-10,

MBH-OP-11

Scope: Contaminant testing for the identified pathogens Salmonella spp. and Shiga Toxin Virulence Genes, O26,O45, O103, O111, O121, O145 and O157:H7 serogroups of Escherichia coli (STEC) was performed through Polymerase Chain Reaction (PCR) presumptive experimentation, and confirmed through cultural methodology where applicable. Results for Salmonella spp. and STEC are represented as a negative or positive determination, a negative result indicating no detection of the respective contaminant.

Total Yeast and Mold Count (TYMC)/Total Aerobic Count(TAC)/Total Coliform Count (TCC) were determined through $3M^{TM}$ Petrifilm plating technology. The TYMC/TAC/TCC is represented as a count in colony forming units per gram (cfu/g).

| Microbial Contaminants | Results |
|------------------------|------------|
| Salmonella spp. | ND |
| STEC | ND |
| Total Yeast and Mold | <100 CFU/g |
| Total Aerobic | <100 CFU/g |
| Total Coliform | <100 CFU/g |

STEC - shiga toxin-producing *Escherichia coli*; TYMC - total yeast and mold count; TAC - Total Aerobic Count; TCC - Total Coliform Count; NT - Not Tested;

Lab Comments: Name corrected

Jan Jan

2023-10-02

Date

Kristen Kenworthy, Laboratory Operations Manager



This report has been prepared by Gobi Hemp Laboratory exclusively for our Client and their Authorized Representatives. All analytical work is conducted in accordance with a mutually agreed upon scope of work and the terms and conditions as expressed in the Gobi Hemp Laboratory Service Agreement. This report is not to be reproduced in whole or in part without prior written approval. The results shown on this report relate only to the samples submitted to the laboratory. Estimated Uncertainty available upon request.



Gobi Hemp -Amended Report For: Certificate of Analysis



Manifest: 2308290006

1A-GHEMP-2308290006-0001 Sample ID:

Sample Name: 10mg Delta 9 Passion Fruit Shot - (RE76)(RE78)(E35)H40

Sample Type: Infused (edible) Client ID: CID-50292

Client: Mighty Fine Manufacturing

Address: 423 Houston Street, Suite 100, Nashville, TN 37203 Test Performed: Hemp Lab

A-PE-2308290006-V1 Report No:

Receive Date: 2023-08-29 Test Date: 2023-09-05 Report Date: 2023-10-02 Sample Condition: Good

Method Reference: GH-OP-11

Scope: The content of 60 pesticides were quantified using liquid chromatography coupled to multiple mass spectrometry (LC-MS2) equipped with electrospray ionization (ESI) in positive mode after sample extraction using methodology based on AOAC 2007 and EN 15662 standard procedures. Identification was based on the retention time of each compound and the product mass generated using single reaction monitoring (SRM), and quantitation was determined using external standard calibration.

| Analyte | Reporting Level μg/g | μg/g | Analyte | Reporting Level µg/g | μg/g |
|-------------------------|----------------------|------|-------------------------|----------------------|------|
| Avermectin B1a | 0.1 | ND | Hexythiazox | 0.1 | ND |
| Acephate | 0.1 | ND | Imazilil | 0.1 | ND |
| Acetamiprid | 0.1 | ND | Imidacloprid | 0.1 | ND |
| Aldicarb | 0.1 | ND | Kresoxim Methyl | 0.1 | ND |
| Azoxystrobin | 0.1 | ND | Malathion | 0.1 | ND |
| Bifenazate | 0.1 | ND | Metalaxyl | 0.1 | ND |
| Bifenthrin | 0.1 | ND | Methiocarb | 0.1 | ND |
| Boscalid | 0.1 | ND | Methomyl | 0.1 | ND |
| Captan | 0.1 | ND | Mevinphos* | 0.1 | ND |
| Carbaryl | 0.1 | ND | MGK-264 | 0.1 | NT |
| Carbofuran | 0.1 | ND | Myclobutanil | 0.1 | ND |
| Chlorantraniliprole | 0.1 | ND | Oxamyl | 0.1 | ND |
| Chlordane | 0.1 | ND | Paclobutrazol | 0.1 | ND |
| Chlorpyrifos | 0.1 | ND | Pentachloronitrobenzene | 0.1 | ND |
| Clofentazine | 0.1 | ND | Permethrin* | 0.1 | ND |
| Coumaphos | 0.1 | ND | Imidan(Phosmet) | 0.1 | ND |
| Baythroid (Cyfluthrin)* | 0.1 | NT | Piperonyl Butoxide | 0.1 | ND |
| Cypermethrin* | 0.1 | NT | Propiconazole | 0.1 | ND |
| Dichlorvos | 0.1 | ND | Propuxor | 0.1 | ND |
| Diazinon | 0.1 | ND | Pyrethrin* | 0.1 | ND |
| Dimethoate | 0.1 | ND | Pyridaben | 0.1 | ND |
| Dimethomorph* | 0.1 | ND | Spinetoram | 0.1 | ND |
| Prophos | 0.1 | ND | Spinosad* | 0.1 | ND |
| Etofenprox | 0.1 | ND | Spiromefesin | 0.1 | ND |
| Etoxazole | 0.1 | ND | Spirotetramat | 0.1 | ND |
| Fenhexamid | 0.1 | ND | Spiroxamine | 0.1 | ND |
| Fenoxycarb | 0.1 | ND | Tebuconazole | 0.1 | ND |
| Fenpyroximate | 0.1 | ND | Thiacloprid | 0.1 | ND |
| Fipronil | 0.1 | ND | Thiamethoxam | 0.1 | ND |
| Flonicamid | 0.1 | ND | Trifloxystrobin | 0.1 | ND |
| Fludioxonil | 0.1 | ND | | | |

Lab Comments: Name corrected

2023-10-02

Date

Kristen Kenworthy, Laboratory Operations Manager



Gobi Hemp

Amended Report For: Analytical Report 2308290006-V1 - Certificate of Analysis



Manifest: 2308290006

Sample ID: 1A-GHEMP-2308290006-0001

Sample Name: 10mg Delta 9 Passion Fruit Shot - (RE76)(RE78)(E35)H40

Sample Type: Infused (edible)
Client ID: CID-50292

Client: Mighty Fine Manufacturing

Address: 423 Houston Street, Suite 100, Nashville, TN 37203

Test Performed: Hemp Lab

Intended Use: Oral Consumption or Audited

Product

Report No: A-MT-2308290006-V1

 Receive Date:
 2023-08-29

 Test Date:
 2023-08-30

 Report Date:
 2023-10-02


 Sample Condition:
 Good

Method Reference: GH-OP-17

Scope: Arsenic, Cadmium, Lead and Mercury were determined by an Inductively Coupled Plasma Mass Spectrometer (ICP-MS) using an in-house developed method.

| Elemental Impurities | LOD (ppm) | LOQ (ppm) | Parts Per Million (ppm) |
|----------------------|-----------|-----------|-------------------------|
| Arsenic | 0.007 | 0.025 | ND |
| Cadmium | 0.003 | 0.01 | ND |
| Lead | 0.003 | 0.01 | ND |
| Mercury | 0.0009 | 0.003 | ND |

ND - not detected; T - trace; ULOQ - upper limit of quantitation; LOD - limit of detection; LOQ - limit of quantitation



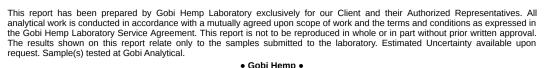
Lab Comments: Name corrected

Kristen Kenworthy, Laboratory Operations Manager

2023-10-02

Date







Gobi Hemp

Amended Report For: Analytical Report 2308290006-V1 - Certificate of Analysis



Manifest: 2308290006

Sample ID: 1A-GHEMP-2308290006-0001

Sample Name: 10mg Delta 9 Passion Fruit Shot - (RE76)(RE78)(E35)H40

Sample Type: Infused (edible)
Client ID: CID-50292

Client:

Mighty Fine Manufacturing

Address: 423 Houston Street, Suite 100, Nashville, TN 37203

Test Performed: Hemp Lab


Report No: A-R-2308290006-V1

Receive Date: 2023-08-29
Test Date: 2023-09-05
Report Date: 2023-10-02
Sample Condition: Good
Method Reference: GH-OP-16

Scope: Ochratoxin and Total Aflatoxin were quantified using liquid chromatography coupled to multiple mass spectrometry (LC-MS/MS) equipped with electrospray ionization (ESI) in positive mode after sample extraction. Identification was based on the retention time of each compound and the product mass generated using single reaction monitoring (SRM). Quantitation was determined using external calibration.

| Mycotoxins | LOD (ppm) | LOQ (ppm) | Reporting Limits (ppm) | Parts Per Million (ppm) |
|--------------|-----------|-----------|------------------------|-------------------------|
| Aflatoxin G2 | 0.0019 | 0.0050 | 0.0050 | ND |
| Aflatoxin G1 | 0.0011 | 0.0050 | 0.0050 | ND |
| Aflatoxin B2 | 0.0017 | 0.0050 | 0.0050 | ND |
| Aflatoxin B1 | 0.0015 | 0.0050 | 0.0050 | ND |
| Ochratoxin A | 0.0033 | 0.0050 | 0.0050 | ND |

ND - not detected; T - trace; ULOQ - upper limit of quantitation; LOD - limit of detection; LOQ - limit of quantitation

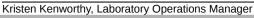


Lab Comments: Name corrected

Just James

2023-10-02

Date





This report has been prepared by Gobi Hemp Laboratory exclusively for our Client and their Authorized Representatives. All analytical work is conducted in accordance with a mutually agreed upon scope of work and the terms and conditions as expressed in the Gobi Hemp Laboratory Service Agreement. This report is not to be reproduced in whole or in part without prior written approval. The results shown on this report relate only to the samples submitted to the laboratory. Estimated Uncertainty available upon request.

