Legal Liability

Juice® Airphones can only be used with compatible products. Please read your devices instructions to determine whether this product matches your devices requirements. The manufacturer will not be liable for any damage to your electronic equipment during the use of this product. Juice will not be held responsible for any equipment or accessories not suitable for use with these earphones. The manufacturer will not be held liable for damage caused by misuse or damage incurred by the buyer or the third party rising from any intentional or unintentional use of this product.



Caution: If the batch code is removed from the product, the warranty will be void.

Designed in the UK. Ethically made in China. Please retain packaging & instructions for future reference. Design & specification may be subject to change without prior notice. Juice@Airphones Go is part of the @Juice@brand.



WASTE ELECTRICAL PRODUCTS SHOULD NOT BE DISPOSED OF WITH HOUSEHOLD WASTE. PLEASE RECYCLE WHERE FACILITIES EXIST. CHECK WITH YOUR LOCAL AUTHORITY FOR RECYCLING ADVICE.

customerservices@juice.co.uk Unit 10 Haslemere Way. OX16 5RW. UK. Juice®

Box 133, 3 Lombard Street East, Dublin 2, D02 HC78, Ireland. Helpline number: +35315256712

juice airphones go

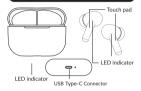
Package contents

- Juice®Airphones Go earbuds
- Charging case
- Ear tips (small large) 0000
- USB Type-C charge cable
- Instruction booklet

Specifications

| Bluetooth® Version | V5.3 |
|----------------------------|--|
| Bluetooth® Range | 10 Metres |
| Bluetooth® profile support | A2DP, AVROP, HFP, HSP |
| Audio CODEC support | SBC |
| Battery life | Up to 6 hours, additional 18 hours with charging case |
| Charging time (case) | 2 hours |
| Charging time (buds) | 1.2 hours |
| Water resistance rating | IPX4 (for earbuds only) |

Overview



Pairing device

1. Take the earbuds from the charging case.

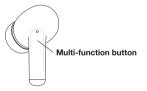
2. Select 'Juice Airphones Go' on Bluetooth® device list to pair the earbuds automatically. Once completed, you can use the earbuds.

*To reset, when power on status, press the touch pad on each earbud 7 times

Power on/off earbuds

Take out the earbuds from the charging case to power on automatically. Place back in the case to power off, or long press each bud for over 5 seconds.

How to use



One-press: Music - Increase volume (R) Decrease volume (L)

Two-press: Music - Play/pause (L/R)



Previous sona (L)

Three-press: Next song (R).

...

Long-press: Reject call (L/R). Activate Siri

Charging your case

To charge your case, insert the provided USB Type-C cable into a power adapter or computer and plug in to the USB Type-C port on the base of the case. A completed charge time from empty battery is 2 hours.

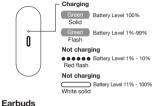
You can also charge your Juice® Airphones Go wirelessly, using a 5W (or above) wireless charging pad.

Charging your earbuds

To charge your earbuds, simply place them into their corresponding slots within the case. The case holds up to 3 charges.

LED indicators

Charging case



Light off Connected with device Blue/red flash Entered pairing mode ••••• Red flash Battery low Red solid Charging battery Light off Battery fully charged

Precautions

1. Please do not put the earbuds under heavy pressure, or expose them to heat or wet conditions

2. Keep away from WiFi routers or others high frequency transmitting equipment to prevent interruption of signals receiving.

3. Please use the earbuds within 10 metres of your device.

4. Keep the device away from heat sources, direct sunlight, humidity and exposure to water. Do not operate the device if it has been exposed to water, moisture or any other liquids to prevent against electric shock explosion and/or injury to yourself and damage to the device. Do not use the device if it has been dropped or damaged in any way. Do not puncture or harm the exterior surface of the product in any way.