venetobath.com



 $\overline{}$

4 3/4"

PRODUCT CODE MC 600E

-23 3/4" _-8/2

O

19 1/4"

 \sim

00

σ

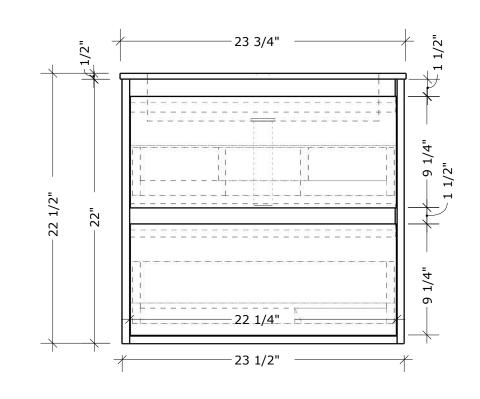
19"

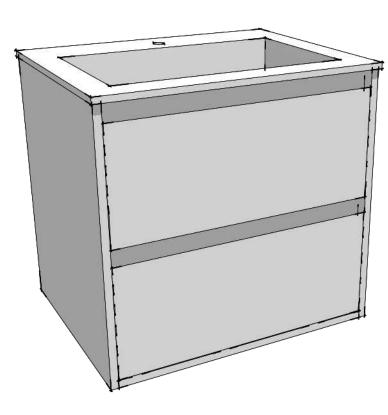
[\] 2 1/4"

-11 3/4"



2 1/4"



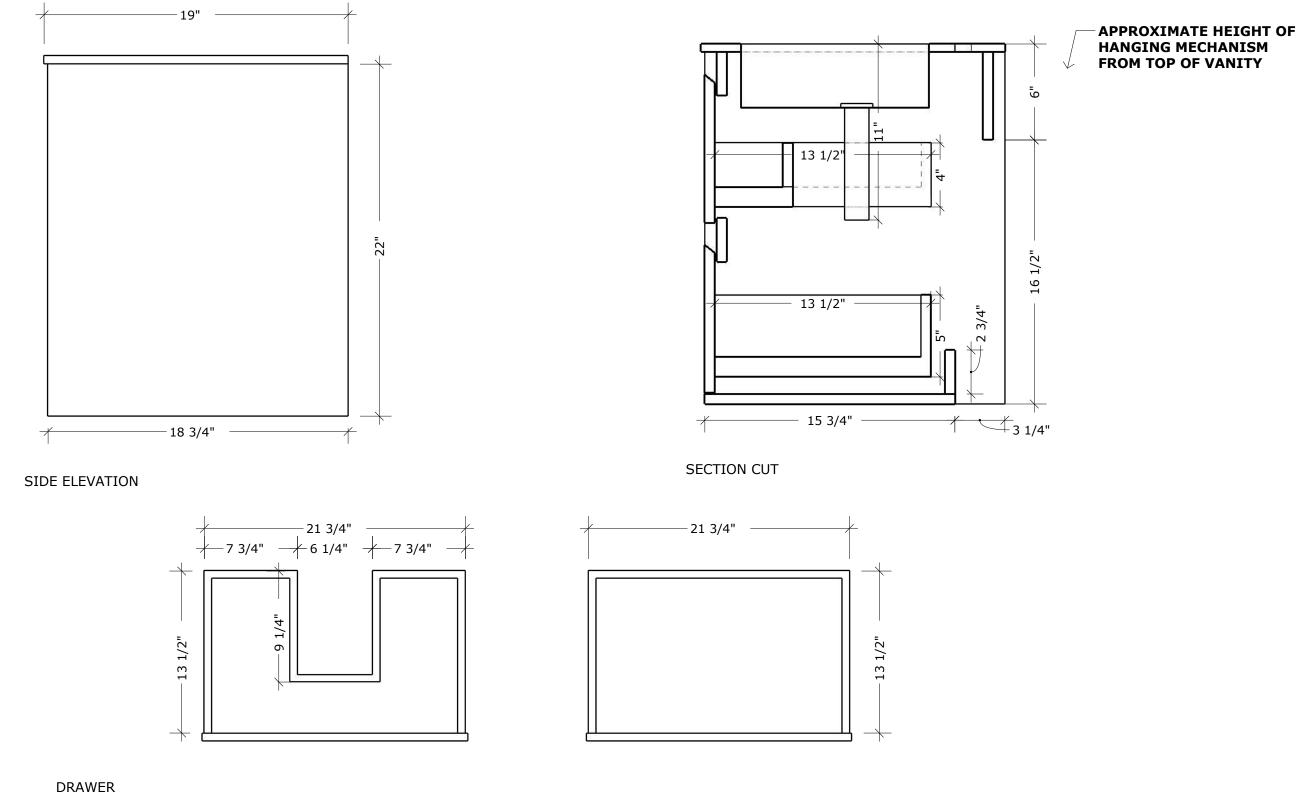


FRONT ELEVATION

OVERALL DIMENSIONS

W23.75" X H22.5" X D19"

LAST EDITED 08/21/21



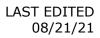


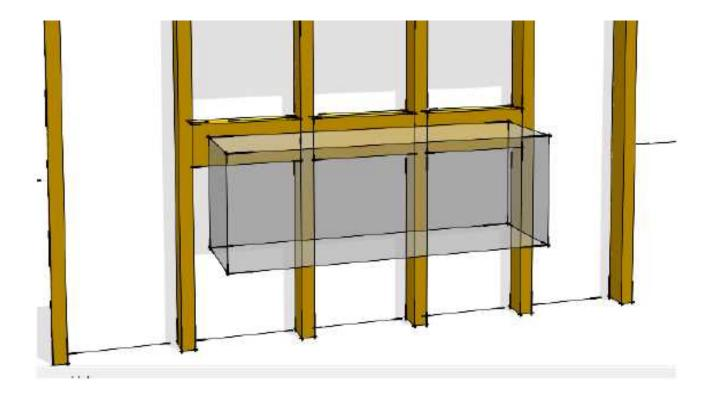
PRODUCT CODE MC 600E

venetobath.com

OVERALL DIMENSIONS

W23.5" X H22.5" X D19"





FLOATING VANITY

FLOATING CABINETRY ARE REQUIRED TO BE REINFORCED WITH TWO OR THREE LAYERS OF 2X6 STUDS BETWEEN THE STUDS.

FOR VANITY, HEIGHT OF BLOCKING SHOULD BE AT THE TOP OF THE **CABINETRY (NOT INCLUDING** COUNTERTOP)



PRODUCT CODE MC 600E

venetobath.com

OVERALL DIMENSIONS

W23.5" X H22.5" X D19"

