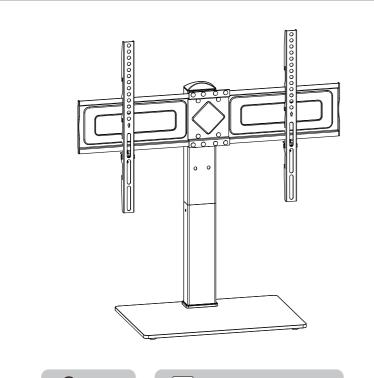
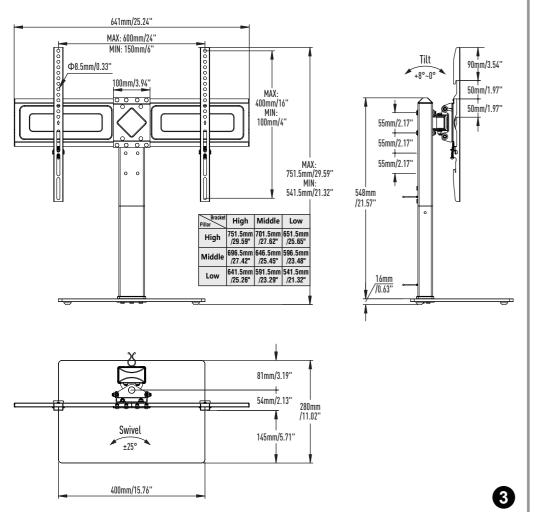
INSTALLATION INSTRUCTION



88 lbs Min: 150x100mm / 6x4" 40 kg Max: 600x400mm / 24x16" RATED

If you have any questions, please feel free to contact us via Amazon.

Product Dimensions



Safety Caution BEFORE ASSEMBLY · Layout all components and hardware. Check all parts are included and undamaged. 000 · Should anybody intends to install or use this TV stand, please read and understand this manual carefully. • If you do not understand these instructions or have any doubt about the safety instructions, assembly or use of this product, please contact our customer service. 1 (×1) WARNING • This product contains small items that could be a choking hazard if swallowed. 8 • KEEP AWAY FROM CHILDREN UNDER 3 YEARS OLD. ADULT SUPERVISION IS REQUIRED. • Improper installation, such as using the product for monitors over its load capacity or for any Bolt M6x30mm purpose not explicitly specified, may cause damage or serious injury. We would not be liable for any damage or injury caused by improper mounting or inappropriate use. A x3 **CAUTION AND MAINTENANCE** · Never allow children to climb, stand, hang, or play on any part of TV or stand. • This product is intended for indoor use only. Using this product outdoors could lead to product failure and personal injury. Plastic Cover · Check that the bracket is secure and safe to use at regular intervals (at least every three months). **G** x2 **E**x1 Installation Tools (Not Included) M6 x 15mm 21 (YZ2210-US1) Band Tape MA x4 Screwdriver **Bubble Level** 2m 0 STEP 1: Attach the Brackets to TV STEP 1: (Continued) 1-1 Select TV Screw Length Thread screws by hand into the threaded holes on the back of your TV after selecting which screw diameter fits your TV. M-A (M-B (M-C (M-D (M-E M8 M6 M-F С \bigcirc M-G(M-H May be needed 1-2 Select TV Screw Length 0 When attaching plate to the flat screen, be careful not to over tighten screws and be sure that screws do not bottom out in the mounting holes. 0





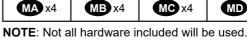


4

0 Washer Bx1

P Safety Lock

Hardware (TV) Philips Screws Philips Screws M6 x 30mm S



1-3 Attach the TV Brackets

