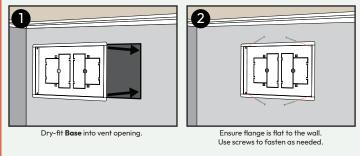


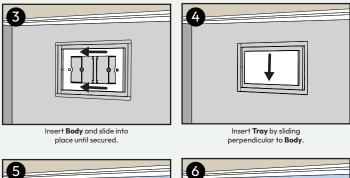
Materials Needed

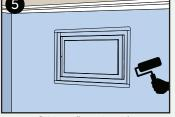
- Screw driver or drill
- Mounting screws included in box

IMPORTANT

- For wall and ceiling surfaces ONLY
- DO NOT Install on floors!







Paint or wallpaper to match surrounding surface and enjoy!

To adjust airflow, remove **Trays** and bend dampers located in **Base** to desired position.

Control Air Flow

Slide to remove Tray and adjust dampers open and closed. For optimal air flow, push flanges past 90°

Additional Support

support@ariavent.com / www.ariavent.com

Patent Information

www.ariavent.com/pages/patents

