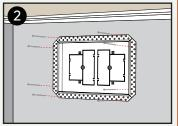
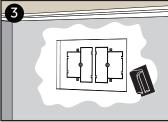


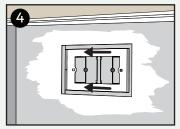
Dry-fit Base into vent opening.



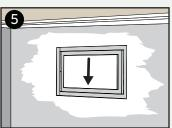
Ensure flange is flat to the wall. Use screws to fasten as needed.



Use mud to cover flange surface. Once dry, sand. Repeat as needed.



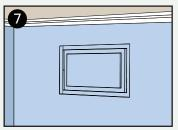
Insert **Body** and slide into place until secured.



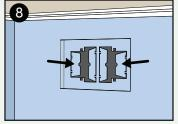
Insert **Tray** by sliding perpendicular to **Body**



Paint to match surrounding surfaces.
*Can paint inner surfaces as well,
or use wallpaper.



Enjoy!



To adjust airflow, remove Trays and bend dampers located in **Base** to desired position.

Control Air Flow

Slide to remove Tray and adjust dampers open and closed. For optimal air flow, push flanges past 90°

Additional Support

support@ariavent.com / www.ariavent.com

