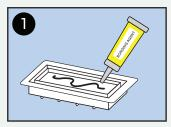


Materials Needed

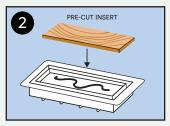
- Pre-cut piece of surface material for tray insert. (Size will vary for vent sizes).
- Bonding material (will vary for flooring materials).

NOTE

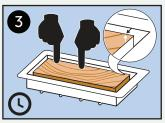
- If duct opening is larger than the Base of the vent, use additional screws to add strength.



Apply adhesive bond in **Tray**.

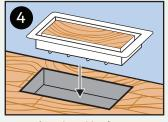


Insert pre-cut flooring material.

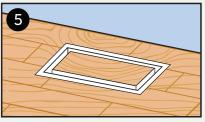


Apply even pressure so the floor material is level to rim of **Tray**.

Let cure.



Insert vent in place.



Enjoy!

Control Air Flow

No airflow included with this model. See which **Lite Dampers** are compatable with this product at www.ariavent.com

Additional Support

support@ariavent.com / www.ariavent.com

