

# **KUNKLE** MODELS 264/265/266/267 SAFETY AND RELIEF VALVES SAFETY AND RELIEF PRODUCTS

Safety and relief valves for non-code liquid relief that meet ASME Section VIII and XIII for air/gas and steam and are National Board certified



MODEL 264

### **GENERAL APPLICATION**

These valves are suitable for the protection of pumps, compressors, pressure vessels or systems handling corrosive fluids or vapors at high pressure and/or temperature. Also for sentinel (warning) services on steam equipment.

### **CALIFORNIA PROPOSITION 65 WARNING**

This product can expose you to chemicals including nickel, which is known to the State of California to cause cancer, birth defects or other reproductive harm. For more information, go to www.P65Warnings.ca.gov.

### **TECHNICAL DATA**

Connections: Threaded NPT or BSPT Temperature range Model 264: -20 to 550°F (-29 to 288°C) Model 266: -320 to 550°F (-195 to 288°C) Model 265: -20 to 750°F (-29 to 399°C) Model 267: -320 to 750°F (-195 to 399°C) Pressure ranges<sup>[3]</sup>

Air, gas and liquid: 4 to 3300 psig (0.28 to 227 barg)

Steam: To 2000 psig (137.9 barg)

Code: ASME section VIII and section XIII



### **FEATURES**

- Extra heavy rugged construction.
- Top guided design offers high capacity with 0.110 in<sup>2</sup> (0.710 cm<sup>2</sup>) orifice area.
- Seats lapped to optical flatness.
- Ball pivot between disc and spring corrects misalignment and compensates for spring side thrust.
- Standard outlet with 1" female NPT.
- O-ring soft seat available.
- Each valve tested and inspected for pressure setting and leakage.
- Maximum back pressure 400 psig (27.6 barg)4.

### NOTES

- 1. ASME standard valves for air or steam service must have a lift lever.
- Due to the capacity of these valves, thrust calculations should be reviewed and valve supported accordingly.
- 3. Pressures are for female NPT inlets only. For male NPT inlets see page 5.
- Back pressure increases set pressure on a one to one basis, and reduces capacity. Back pressure in excess of 10% of set pressure is not recommended.

### SAFETY AND RELIEF PRODUCTS

### Parts and materials

### **MODELS 264, 265, 266 AND 267 - THREADED CAP**

TODEL	204, 200, 200 AIID 207	IIIILADED OAI		
No.	Part name	264, 265	266, 267	
1	Nozzle <sup>[1]</sup>	SS SA351-CF8M	SS SA351-CF8M	
2	Lock screw	SS commercial 18-8	SS commercial 18-8	
3	Gasket	PTFE	PTFE	
4	Spring pin	SS commercial	SS commercial	
5	Guide	SS A743-CF8M	SS A743-CF8M	
7	Disc	SS A479-316	SS A479-316	
9	Stem retainer	SS A479-316	SS A479-316	
10	Stem	SS A479-316	SS A479-316	
11	Spring <sup>[2]</sup>	A313-316 or 6312 <sup>[2]</sup>	SS A313-316 or 6312 <sup>[2]</sup>	
12	Spring step	SS A479-316	SS A479-316	
13	Bonnet	Steel SA216-WCB	SS A351-CF8M	
14	Jam nut	SS A479-316	SS A479-316	
15	Compression screw	SS A479-316	SS A479-316	
16	Сар	Steel A108	SS A479-316	
17	Cap gasket	PTFE	PTFE	
18	Soft seat disc	SS A479-316	SS A479-316	
19	Disc insert	SS A479-316	SS A479-316	
20	O-ring <sup>[3]</sup>			

### NOTES

- 1. SA479-316 for female inlet.
- 2. Tungsten alloy steel (X750 B637 or ASM5699) for models 265, 267  $\,$
- 3. Material letter designation

Buna-N (NBR) - B

Ethylene propylene (EPR/EPDM) - E

Neoprene - N Silicone - S Viton®\* (FKM) - V

### SPECIFICATIONS

O O							
Size		Dim	Dimensions, in inch (mm)				
Inlet	Outlet	Α	В	С	Weight lb (kg)		
1/2", 3/4", 1"	3/4", 1"	31/16 (77.8)	1¾ (44.5)	71/2 (190.5)	41/2 (2.3)		

Dimensions are for reference only

### **MODELS OVERVIEW**

Model 264:	Carbon steel (CS) housing with 316 stainless steel (SS) trim (nozzle and disc),
	SS spring. Pressure-tight cap. For temperatures -20 to 550°F (-29 to 288°C).

Model 264P: With pressure-tight packed lift lever.

Model 265: As model 264 except high-temperature alloy spring.

For temperatures -20 to 750°F (-29 to 399°C).

Model 265P: With pressure-tight packed lift lever.
Model 266: As model 264 except all 316 SS materials.

For temperatures -320 to 550°F (-195 to 288°C)

Model 266P: With pressure-tight packed lift lever.

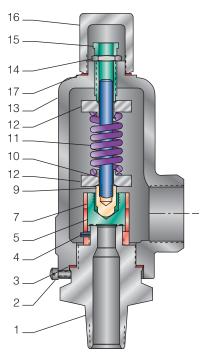
Model 267: As model 266 except high-temperature alloy spring.

For temperatures -320 to 750°F (-195 to 399°C).

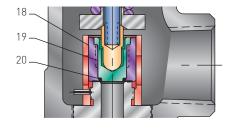
Model 267P: With pressure-tight packed lift lever.

### NOTE

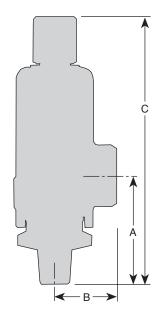
\* Viton® is a mark owned by E.I. du Pont de Nemours and Co.



MODELS 264, 265, 266 AND 267 Metal seat



ALL MODELS SOFT SEAT



MODELS 264, 265, 266 AND 267

SAFETY AND RELIEF PRODUCTS

### Parts and materials

### MODELS 264P, 265P, 266P AND 267P - PACKED LEVER

No.	Part name	264P/265P	266P/267P
1	Nozzle <sup>[1]</sup>	SS SA479-316	SS SA479-316
2	Lock screw	SS commercial	SS commercial
3	Bonnet	Steel SA216-WCB	SS A351-CF8M
4	Spring pin	SS commercial	SS commercial
5	Guide	SS A743-CF8M	SS A743-CF8M
7	Disc	SS A479-316	SS A479-316
8	Stem retainer	SS A479-316	SS A479-316
9	Retainer nut	SS A479-316	SS A479-316
10	Spring step	SS A479-316	SS A479-316
11	Stem	SS A479-316	SS A479-316
12	Spring <sup>[2]</sup>	SS A313-316, optional 6312	SS A313-316, optional 6312
13	Compression screw	SS A479-316	SS A479-316
14	Gasket - body	PTFE	PTFE
15	Сар	SS A743-CF8M	SS A473-CF8M
16	Jam nut	SS A479-316	SS A479-316
17	Lift cam	SS A743-CF8M	SS A743-CF8M
18	Cotter pin	Steel commercial	Steel commercial
19	Lever	Steel A108 zinc plated	Steel A108 zinc plated
20	Drive screw	SS commercial	SS commercial
21	O-ring	NBR	NBR
22	Lift nut	SS A479-316	SS A479-316
23	Lift washer	SS A756-440C	SS A756-440C
24	Cap gasket	PTFE	PTFE

# 

### MODELS 264P, 265P, 266P AND 267P

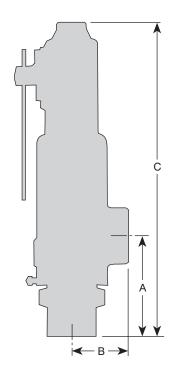
### NOTES

- 1. SA351-CF8M for male inlet.
- 2. Tungsten alloy steel for models 265, 267.

### **SPECIFICATIONS**

Size		Dim	Dimensions, in inch (mm)			
Inlet	Outlet	Α	В	С	Weight (lb) (kg)	
1/2", 3/4", 1"	3/4", 1"	31/16 (77.8)	13/4 (44.5)	9 (228.6)	41/2 (2.3)	

Dimensions are for reference only



MODELS 264P, 265P, 266P AND 267P

SAFETY AND RELIEF PRODUCTS

### Capacities

### ASME SECTION VIII AND XIII, AIR/GAS AND STEAM, NON-CODE LIQUID

Set pressure	Water non-code	Air	Steam
psig (barg)	GPM (m³/h)	SCFM (Nm³/h)	lb/h (kg/h)
4 (0.3)	5 (1)	25 (44)	79 (37)
6 (0.4)	5 (1)	31 (50)	96 (42)
8 (0.6)	6 (1)	36 (61)	109 (51)
10 (0.7)	6 (1)	40 (66)	120 (55)
20 (1.4)	8 (2)	58 (97)	164 (75)
30 (2.1)	10 (2)	74 (123)	207 (95)
40 (2.8)	11 (3)	91 (152)	255 (117)
50 (3.5)	13 (3)	108 (180)	302 (139)
75 (5.2)	15 (4)	150 (249)	422 (192)
100 (6.9)	18 (4)	193 (319)	541 (246)
125 (8.6)	20 (5)	235 (388)	660 (299)
150 (10.3)	22 (5)	278 (457)	780 (353)
200 (13.8)	25 (6)	363 (600)	1018 (463)
250 (17.2)	28 (6)	447 (738)	1257 (570)
300 (20.7)	31 (7)	532 (881)	1496 (680)
350 (24.1)	33 (8)	617 (1020)	1734 (787)
400 (27.6)	36 (8)	702 (1162)	1973 (897)
500 (34.5)	40 (9)	872 (1444)	2450 (1113)
600 (41.4)	44 (10)	1042 (1725)	2928 (1330)
700 (48.3)	47 (11)	1212 (2006)	3405 (1547)
800 (55.2)	51 (11)	1382 (2287)	3882 (1764)
900 (62.1)	54 (12)	1552 (2569)	4360 (1981)
1000 (69.0)	57 (13)	1722 (2850)	4837 (2198)
1200 (83.0)	62 (14)	2062 (3421)	5792 (2638)
1400 (96.5)	67 (15)	2401 (3971)	6746 (3063)
1600 (111)	72 (16)	2741 (4562)	7789 (3561)
1800 (124)	76 (17)	3081 (5092)	8885 (4031)
2000 (138)	80 (18)	3421 (5662)	10036 (4541)
2250 (155)	85 (19)	3846 (6355)	-
2500 (173)	89 (20)	4270 (7089)	-
2750 (190)	94 (21)	4695 (7782)	-
3000 (207)	98 (22)	5120 (8475)	-
3300 (227)	103 (23)	5630 (9290)	-

### NOTES

- 1. 10% or 3 psig (0.2 barg) accumulation, whichever is greater.
- 2. Below 15 psig is non-code.
- 3. Orifice area = 0.110 square inch

SAFETY AND RELIEF PRODUCTS

### **MAXIMUM PRESSURE AND TEMPERATURE LIMITS -**

### Male inlet connections

Temperature	Air, steam, water - psig (barg)		Air - psig (barg)	Steam, water - psig (barg)		
°F (°C)	1/2" (15)	3/4" (18)	1" (25)	1" (25)		
100 (38)	1950 (134.4)	3299 (227.5)	3300 (227.5)	3300 (227.5)		
200 (93)	1675 (115.5)	2836 (195.5)	3300 (227.5)	2933 (202.2)		
300 (149)	1508 (104)	2554 (176.1)	3300 (227.5)	2643 (182.2)		
350 (177)	1435 (98.9)	2432 (167.7)	3300 (227.5)	2539 (175.1)		
400 (204)	1334 (92)	2269 (156.4)	3300 (227.5)	2421 (166.9)		
450 (232)	1257 (86.7)	2146 (148)	3300 (227.5)	2335 (161)		
500 (260)	1186 (81.8)	2030 (140)	3300 (227.5)	2268 (156.4)		
550 (288)	1127 (77.7)	1935 (133.4)	3300 (227.5)	2186 (150.7)		
600 (316)	1108 (76.4)	1844 (127)	3300 (227.5)	2148 (148.1)		
650 (343)	1095 (75.5)	1805 (124.5)	3300 (227.5)	2090 (144.1)		
700 (371)	1084 (74.7)	1779 (122.7)	3211 (221.4)	2063 (142.2)		
750 (399)	1055 (72.7)	1770 (122)	3157 (217.7)	2029 (139.9)		

### NOTE

### SERVICE RECOMMENDATIONS FOR RESILIENT SEAT/SEAL MATERIALS

SERVICE RECUMMENDATIONS FOR RESILIENT SEAT/SEAL MATERIALS					
Seat/seal materials	Service recommendation				
Buna-N (NBR) (-30 to 250°F) (-34 to 121°C)	Air, anhydrous ammonia, butane, carbon dioxide, diesel oil, ethyl chloride, ethyl ether, freons #11 and 12, fuel oil, gasoline, helium, hydrogen sulphide, kerosene, lube oil, natural gas, nitrogen, oxygen (gas), propane, propylene, sulphur dioxide, vinyl chloride				
Viton®* (FKM) (-10 to 406°F) (-23 to 208°C)	Acetone, air, amyl alcohol, aniline, benzine, butane, carbon disulphide, carbon tetrachloride Dowtherm 'A' and 'J,' ethyl chloride, ethylene, ethylene glycol, ethyl alcohol, gasoline, hexane, hydrogen sulphide, isobutyl alcohol, JP - 4 fuel, JP - 5 fuel, kerosene, lube oil, natural gas, naphtha, nitrogen, propane, propylene, propyl alcohol, sulphur dioxide, toluene, trichloroethylene, turpentine, water, xylene				
Silicone (-100 to 406°F) (-73 to 208°C)	Air, helium, nitrogen, oxygen (gas)				
Ethylene propylene (-70 to 400°F) (-57 to 205°C)	Steam, hot water				
Neoprene (-45 to 300°F) (-43 to 149°C)	Air, anhydrous ammonia, butane, butyl alcohol, castor oil, denatured alcohol, ethanol, ethyl alcohol, freons (12, 13, 14 and 22), glycols, natural gas and silicate esters				

### NOTE

<sup>1.</sup> Female inlet is rated to 3300 psi at 550°F for 264/266 and 750°F for 265/267.

<sup>\*</sup> Viton $^{\circ}$  is a mark owned by E.I. du Pont de Nemours and Co.

### SAFETY AND RELIEF PRODUCTS

### **SELECTION GUIDE**

SELEC Examp	TION GUIDE	0264		D	01		K	
Model	<u></u>	0204		U	UI		K	
1264	264P							
0265	265P							
0266	266P							
0267	267P							
Seat m	aterial							
М	Metal							
В	Buna-N (NBR) <sup>[1,2]</sup>							
E	EPR <sup>[1,2]</sup>							
S	Silicone <sup>[1,2]</sup>							
٧	Viton® (FKM)[1,2,6]							
N	Neoprene <sup>[1]</sup> , <sup>[2]</sup>							
Inlet si	•							
С	½" (12.7 mm)							
D	<sup>3</sup> / <sub>4</sub> " (19.0 mm)							
E	1" (25.4 mm)							
Variatio	'n							
01	MNPT x 1" FNPT							
02	MNPT x ¾" FNPT							
03	FNPT x 1" FNPT							
04	FNPT x ¾" FNPT							
60	MBSPT x 1" FBSPT							
Design	revision							
	s non-interchangeable revision							
Dash (-	if original design							
Valve s								
K	Air/gas ASME section VIII and XIII r code service	models 264	P, 265P,	266P, 26	7P requi	ired for a	air	
L	Steam ASME section VIII and XIII mo code service	odels 264P,	265P, 26	6P, 267P	required	d for stea	ım	
М	Non-code liquid, all models							
N	Non-code air/gas, all models							
Р	Non-code steam, all models							
Spring	material							
F <sup>[3]</sup>	High-temperature (tungsten alloy	steel), (ter	mperatur	res abov	e 550°F)			
<b>G</b> <sup>[4]</sup>	SS (ASTM A313-316 or T631, 17-7)							
M <sup>[5]</sup>	SS (ASTM A313-316 or T631, 17-7)	)						
Set pre	ssure							
4 psig (I	0.3 barg) (0004) to 3300 psig (227 bar	rg) (3300)						

### NOTES

- 1. Soft seat not available below 150 psi.
- 2. Not available for Section VIII and XIII steam service.
- 3. Required for steam service ≥1030 psig.
- 4. For air service ≤ 2700 psig.

For steam service ≤ 1029 psig.

For liquid service ≤ 2699 psig.

5. For air service ≥ 2701 psig.

For liquid service ≥ 2700 psig.

6.  $\,$  Viton  $^{\! \otimes}$  is a mark owned by E.I. du Pont de Nemours and Co.

SAFETY AND RELIEF PRODUCTS

# KUNKLE MODELS 264/265/266/267 SAFETY AND RELIEF VALVES SAFETY AND RELIEF PRODUCTS

VCTDS-00385 © 2016, 2022 Emerson Electric Co. All rights reserved 08/22. Kunkle Valve is a mark owned by one of the companies in the Emerson Automation Solutions business unit of Emerson Electric Co. The Emerson logo is a trademark and service mark of Emerson Electric Co. All other marks are the property of their prospective owners.

The contents of this publication are presented for informational purposes only, and while every effort has been made to ensure their accuracy, they are not to be construed as warranties or guarantees, express or implied, regarding the products or services described herein or their use or applicability. All sales are governed by our terms and conditions, which are available upon request. We reserve the right to modify or improve the designs or specifications of such products at any time without notice.

Emerson Electric Co. does not assume responsibility for the selection, use or maintenance of any product. Responsibility for proper selection, use and maintenance of any Emerson Electric Co. product remains solely with the purchaser.

Emerson.com