

Inbuilt installations



# Fire integrated architecture.

Manufactured in Belgium, Stûv fireplaces are designed to blend into the decor, allowing the fire to be the centre of attraction. The Stûv 21 range of models offer a unique combination of optimum performance and atmosphere. A delicate steel edge frames the combustion chamber providing an extra large wider view of the flame. Featuring a retractable glass window the Stûv 21 is both safe and efficient, heralding a new simplicity and sophistication in fireplace design.

## **Key Features**



Extra large heating capacity



Minimalist thin edge steel frame



Connects directly to outside air



Fully rectractable glass window



Ducted convection heat

NOTE: Some regional councils have bylaws that prohibit the installation of open-fronted fireplaces. Please check with your local retailer.

#### **Product Specifications**

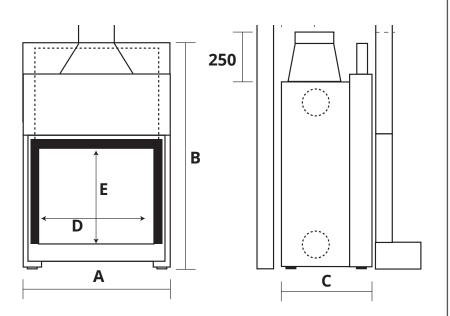
(All dimensions in millimetres)

Firebox Model # 10021009 (Stuv 21/105)

Average Heat Output 19kW Fuel Source Wood Weight 224kg

DESCRIPTION	Α	В	С	D	Е
STUV 21 / 105	1050	1040	496	870	400
STUV 21 / 95*	950	1225	590	770	615
STUV 21 / 125*	1250	1115	563	1070	535
STUV 21 / 135*	1350	1040	500	1170	400

Note: \* Indent only



#### **Installation Information**

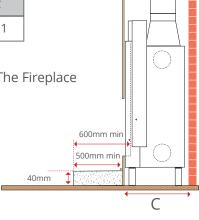
IMPORTANT: PLEASE REFER TO COMPREHENSIVE INSTALLATION INSTRUCTIONS PRIOR TO CONSTRUCTION AND INSTALLATION DOWNLOAD FROM: www.thefireplace.co.nz

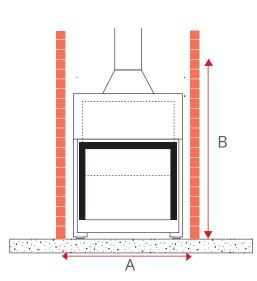
### Cavity Dimensions (minimum)

DESCRIPTION	Α	В	С
STÛV 21 / 105	1450	1500	711

Tested to AS/NZS 2918:2001

\*Please discuss alternative models with The Fireplace





#### **Options & Accessories**



Steel box allows air intake from outside the house to be connected directly to the combustion chamber of the fireplace.



Damper prevents outside air from coming into the house when the unit is not in use. This accessory is reccommended for airtight homes.



Adjustable steel legs for adjusting the desired height of the fireplace.



**Exclusive New Zealand Distributor** 

The Fireplace Ltd Ph: 09 623 6990

12 Tawari Street, Mt Eden Email: sales@thefireplace.co.nz Auckland 1024, New Zealand www.thefireplace.co.nz **Your Local Retailer**