Mutina

Diarama ^{by} Hella Jongerius



ΕN

General information Laying and maintenance tips Colors Technical features Packing

Via Ghiarola Nuova 16 41042 Fiorano MO, Italia T +39 0536812800 F +39 0536812808 info@mutina.it – www.mutina.it

Contract Division arch@mutina.it

General information

collection	Diarama	
design	Hella Jongerius, 2018	
production	Industrial	
material	Glazed homogeneous porcelain stoneware	
thickness	9 mm	
sizes	9,4·18,7 cm (345/64"·723/64")	
specification	 7 matt color base 2 main color: Chalk and Iron 4 color families: Ash, Sky, Maize, Blush all in light and dark version 3 mix: Dusk (Chalk+Iron), Grey Chroma and Black Chroma (9 different colors on the same base) Glazed stripes on a unglazed surface applied with high-thickness serigraphic printing technology Color nuances deliberately shaded through the interaction between the base color and the glaze 	
patent	Registered design n° 006336608-0001/0037 – date of registration: 26/03/2019	
category	UNI EN 14411 App G (BIA group) GL	



9,4·18,7 cm (345/64″·723/64″)

Laying and maintenance tips


use	Floor, wall – indoor, outdoor.
installation	The material is deliberately shaded. Take the material of the same box and mix randomly.
recommended adhesive	Adhesive for porcelain stoneware.
recommended joints	2mm joints. Use wedges to fix the caliber differences in work size between tiles.
recommended fillers	Fine-grain cement-based grout / epoxy grout.
cleaning at the end of installation	CEMENT-BASED GROUT: Buffered acid (e.g. DETERDEK PRO by FILA, or similar). Wet the floor with water, dilute the product 1:5 with water and pour it on the floor. Wait for 2 or 3 minutes then use a white scotch brite pad and rinse well with clean water. EPOXY GROUT: Alkaline detergent (e.g. FILA CR10 by FILA). FILA CR10: apply pure, wait for 30 minutes then use a green scotch brite pad. SILICONE: Solvent for silicone (e.g. FILA ZERO SIL.). Pour it straight onto the stain, wait for 20 minutes and remove the mark using scotch brite. PAINT: Can usually be removed using water, but if resin-based paints or particular enamels have been used, it is best to ask the manufacturer which solvent is most suitable. RUST: stain remover es. FILA NO RUST. Apply the product onto the stain, leave for 15 minutes, remove the residue and rinse thoroughly.
general cleaning (installed tiles)	You are recommended to use ordinary neutral detergent diluted in water. Avoid using acid or alkaline products, waxes and/or impregnants. During ordinary cleaning it is recommended to use extremely abrasive items (such as scourers and iron or steel sponges) as little as possible. This recommendation must be adhered to rigorously in the case of tiles with a glossy surface finishing as they are more susceptible to the risk of scuffs, scratches and loss of shine, etc. In the event of heavy dirt or particularly textured surfaces, use an alkaline detergent and rinse after washing. For large surfaces, the use of a floor washing machine is recommended. During every-day cleaning procedures, it is necessary to remember that certain types of dirt (dust, sand) increase the abrasive effect of foot-traffic. Therefore we recommend that you avoid bringing in this type of dirt, which comes in from the outside, by placing a door-mat at the entrance.
calibers (real size)	9,4 cm x 18,7 cm with 1 mm tolerance

Colors

BLACK AND WHITE







grout: calce 01



MIX

Grey Chroma

grout: cenere 62



Black Chroma

grout: nero 06



grout: calce 01

grout: nero 06

Ash Dark

grout: cenere 62



Maize Dark

grout: cenere 62

Sky Light

grout: Kerakoll Lissoni 6




Blush Light

grout: Kerakoll Lissoni 6



Sky Dark

grout: cenere 62



Blush Dark

grout: cenere 62

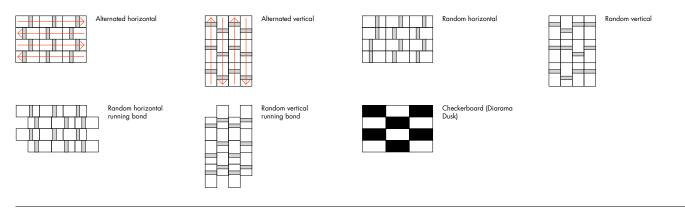




Maize Light

grout: Kerakoll Lissoni 6

installation ideas



Technical features

STANDARD	FEATURES	VALUE REQUIRED	DIARAMA in conformity with standard		
ISO 10545/3	water absorption	< 0,5%			
ISO 10545/4	breaking strength	Sp> 7,5 min 1300	in conformity with standard		
ISO 10545/9	resistance to thermal shock	no visible alteration	resistant		
ASTM C484		no samples must show visible defects	unaffected		
ISO 10545/12	frost resistance	no visible alteration	resistant		
ISO 10545/13	resistance to chemical attacks	no visible alteration	resistant		
ISO 10545/14	stains resistance	minimum 3	5		
DIN 51130-04	slip resistance	-	-		
DIN 51097		-	-		
DCOF		-	-		
Pendulum AS/NSZ 4586-13			-		
LEED CERTIFICATION 4.1			24% pre-consumer recycled material		
Robinson Test		-	· · · · · · · · · · · · · · · · · · ·		
VOC Emission			available upon request		
Declaration of Contents			available upon request		
SDS			available upon request		
BPD3			available upon request		
HPD			available upon request		



Packing

SIZE	PCS-SQM	PCS-BOX	SQM·BOX	BOX-PAL	KG·BOX	KG·PAL	SQM-PAL
all colors 9,4x18,7 cm	56,89	45	0,79	48	16,95	813,60	37,92
dusk, chalk, iron 9,4x18,7 cm	56,89	42	0,74	48	15,82	759,36	35,52