Bathroom Taps



HOTELS



Description

Wall mounted exposed bath shower mixer 1/2". Ø35 mm ceramic cartridge. Automatic diverter and "plus" aerator. Centre distance 150 +/- 15 mm.

Finish

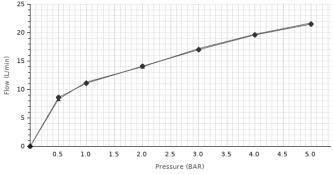


chrome 100107941

Flow rate diagramme

Pressure (bar)	0	0.5	1	2	3	4	5
Flow - Handshower (I/min) (±15%)	0	8.6	11.1	14.1	17	19.6	21.5
Flow - Spout (I/min) (±15%)	0	8.3	11.3	14	17.2	19.7	21.7

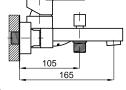
Handshower (I/min) ★ Spout (I/min)

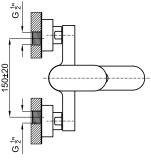


Technical drawing



Dimensions in mm







Warranty:For a warranty or other information on this product, visit our Web address: www.noken.com

Legal disclaimer: All details provided by the NOKEN's Product has an information purpose without any contractual value. In order to obtain further information about the materials and their installation please visit our showrooms. NOKEN reserves the right to modify or delete any information on this site. The images and colours shown in this site may differ from the real ones.