# 

# FireProtect 2 (Heat/Smoke/CO) Jeweller







Wireless fire detector with heat, smoke, and CO sensors. Features a built-in siren for alarms and events notification. Operates as part of the Ajax system or without pairing with an Ajax hub.



Find the detailed information

on the device at:

https://ajax.systems/support/devices/fireprotect-2-heat-smoke-co/

The device is available in two versions: with replaceable or sealed batteries. The name

- of a detector with replaceable batteries contains the RB mark, and with sealed batteries SB.
  - FireProtect 2 RB (Heat/Smoke/CO) Jeweller
  - FireProtect 2 SB (Heat/Smoke/CO) Jeweller





Accurate detection of threats

1. HazeFlow 2 smoke detection algorithm to filter false alarms

2. Dual-spectrum optical sensor ignores vapour and water steam

3. Maintenance-free smoke chamber that does not require regular clean-ups



- 1. An interconnected alarm of all fire detectors at the facility in 20 seconds
- 2. Built-in siren with a volume of 85 dB at a distance of 3 meters
- 3. Ability to operate autonomously without an Ajax hub
- 4. 10 years of operation with sealed batteries, and up to 7 years with replaceable batteries




1. SmartBracket mounting panel with the ability to align the detector after installation

- 2. Remote control and configuring via Ajax apps
- 3. Pairing with the Ajax hub via QR code

## **Operating principle**







### **Smoke detection**


FireProtect 2 detects smoke and does not react to water vapour thanks to a dual-spectrum optical sensor with blue and infrared LEDs. LEDs emit light with different wavelengths, which allows the detector to determine the size of the volatile particles and react only to smoke.


The detector's smoke chamber is protected from dust, dirt, and insects. Even if dust enters and settles in the smoke chamber, it does not threaten or impair the detection. The optical system is designed so that non-volatile particles or insects cannot be in two beams simultaneously and cause a false alarm.

### **Detection of a rapid** temperature rise

Two built-in thermistors are responsible for the reaction to temperature rise. Thermistors are located outside the detector for faster threat detection.

If the room temperature exceeds +64°C or increases at more than 10°C within a minute, the detector recognizes this as a rapid temperature rise and raises the alarm.





### **Detection of dangerous CO concentration** level

A built-in chemical sensor with a service life of at least 10 years is responsible for detecting a dangerous concentration of carbon monoxide in FireProtect 2.

2

Carbon monoxide (CO) is a colourless, tasteless, and odourless gas produced due to incomplete fuel combustion in automobile engines and heating appliances that use coal or other natural fuels. For example, it can be made by fireplaces, boilers, or heating systems. In airtight or closed rooms with poor ventilation, life-threatening concentrations of carbon monoxide can accumulate.

### Interconnected fire detectors alarms

The detector supports interconnected fire alarms. The feature activates built-in sirens of all Ajax fire detectors at the facility if at least one of them is triggered. In case of a fire, this allows alerting as many people as possible.



FireProtect 2 detectors have an improved interconnected fire alarm algorithm that activates all fire detectors' sirens within 20 seconds. The function is available only when detectors operate with the hub.



### Operation without a hub



FireProtect 2 detectors can be used without pairing with an Ajax hub. In this case, the detector notifies fire alarms with a built-in siren and LED indication, and does not send a notification to the user's smartphone, Ajax Translator, or PRO Desktop.

3


### Manual and automatic testing

FireProtect 2 regularly checks the status of batteries and built-in sensors. If a malfunction is detected, the hub will notify users and the monitoring station instantly. And the detector will turn on the light and sound alert by the built-in siren and LEDs. All detector states can be checked at any time in Ajax apps.

The detector supports manual testing mode. It is activated by pressing the device's front panel. The front panel has a mechanical button, which can be pressed either manually or with a floor mop. During the test, the built-in siren and testing of sensors are run. This allows the installer to test the device at any time and to demonstrate to the customer the light and sound indication of the detector for various types of alarms.

### Autonomous operation

FireProtect 2 (Heat/Smoke/CO) is available in two versions: with replaceable or sealed batteries. Detectors with replaceable batteries operate for up to 7 years with pre-installed CR123A batteries. After discharge, the batteries can be replaced with new ones. The model with sealed lithium batteries operates for at least 10 years. After the batteries are discharged, the detector should be replaced with a new one.





**Jeweller** is a radio protocol for fast and reliable two-way communication between hubs and connected devices. The protocol provides a wireless radio communication range with FireProtect 2 up to 1,700 meters. This communication range allows you to install detectors even on large-scale objects.

Jeweller is responsible for transmitting alarms and events. The radio protocol also provides an interconnected

fire detectors alarm activation within 20 seconds in a system with any number of FireProtect 2. Thanks to Jeweller, users and the monitoring station can always see the current status of detectors in Ajax apps.

## Quick pairing and installation



There is no need to disassemble the detector during installation. With an improved SmartBracket panel, an installer can effortlessly fix the detector on ceilings and level it at 90° angles after mounting. The Ajax apps help

quickly make the device a part of the system. And it can always be reconfigured remotely without site visits.

### **Technical specifications**

Communication with the hub or range extender

Jeweller communication technology

Frequency bands 866.0-866.5 MHz 868.0-868.6 MHz Compatibility

Hubs Hub\* Hub Plus Hub 2 (2G) Hub 2 (4G) Hub 2 Plus Hub Hybrid (2G)

868.7-869.2 MHz 905.0-926.5 MHz 915.85-926.5 MHz 921.0-922.0 MHz Depends on the region of sale.

Maximum effective radiated power (ERP) Up to 20 mW

**Communication range** up to 1,700 m In an open space.

#### Hub Hybrid (4G)

\* only for the FireProtect 2 RB (Heat/Smoke/CO) detectors and Hub with firmware version OS Malevich 2.15.4 or higher

Range extenders ReX ReX 2

Compliance with regulations

#### EN 14604:2005/AC:2008 EN 50291-1:2018

Smoke detection

Sensitive element dual-spectrum optical sensor

#### False alarms prevention

- optical sensor ignores cooking fumes and water steam
- patented smoke chamber is dustproof and impenetrable for insects

HazeFlow 2 smoke
detection algorithm to filter
false alarms

Heat detection

Sensitive element two thermistors According to the requirements for heat A1R-class detectors of EN 54-5 standard.

#### Heat alarm

- 10°C increase in
  - temperature within 1

Carbon monoxide (CO) detection

#### Sensitive element chemical CO sensor

#### CO alarm

- 50 ppm (0.005%) in no more than 90 minutes
- 100 ppm (0.01%) in no more than 40 minutes
- 300 ppm (0.03%) in no more than 3 minutes

	minute <ul> <li>exceeding +64°C</li> </ul>		<b>Sensor service life</b> 10 years
Additional features	Built-in siren volume of 85 dB	Anti-sabotage protection	Tampering alarm
	at a distance of 3 meters		Protection against spoofing
	Interconnected fire alarm All fire detectors		device authentication
	in the system turn on built-in sirens if at least one of the detectors		Detection of communication failure within 15 minutes

registers an alarm. The interconnected alarm is activated after no more than 20 seconds.

#### **LED** indication

green is a power indication Lights up once every minute.

yellow is an indication of malfunctions Lights up when malfunctions are detected. For example, in the case of discharged batteries, contamination of the smoke chamber, or end of the service life. The time to detect
communication loss
depends on the number
of undelivered data
packages setting
(specified in the Jeweller
or Jeweller/Fibra settings).
The polling interval
is fixed at 300 seconds.

Additional features

red is an indication of fire alarms Lights up when the detector detects a fire alarm.

Button on the front panel of the detector In normal mode, when pressed, it starts Power supply

RB version 2 replaceable CR123A batteries Up to 7 years of battery life.

SB version2 sealed lithium batteries10 years of battery life.

	the detector test.		
	In the event of an alarm or malfunction, the pressing turns off the detector sound notification.		
Enclosure and	Dimensions	Complete set	RB version
installation	124 × 124 × 45 mm		FireProtect 2 RB (Heat/Smoke/CO) Jeweller
	Weight		SmartBracket mounting
	274.5 g		panel

For RB version.

270 g For SB version.

Operating temperature range from 0°C to +50°C

**Operating humidity** up to 80%

Protection class IP20 Colours Black White

Installation kit 2 × CR123A batteries (pre-installed) Quick start guide

SB version
FireProtect 2 SB
(Heat/Smoke/CO) Jeweller
SmartBracket mounting
panel
Installation kit
Quick start guide