#### PRODUCT SIZING Ref No. 7630-XXX Measure circumference of leg 6" above mid-patella with leg fully extended Size Ref No. Max Max Universal Knee Wrap 7630-XXX 25" 63cm Extender Strap 152-00-01 32" 81cm XXX **Bundle Options** Pack Size Packs Wrap Only 0 000 First Ice® System 6" x 12" 4 102 (Wrap, Packs, & Tote-Bag) First Gel® System 202 6" x 12" (Wrap, Packs, & Tote-Bag)

Note: All options are available in single and 6-pack case quantites, wraps only in 24 packs

# FIRST ICE $^{8}$ & FIRST GEL $^{8}$ (PACK ONLY)

Intergrated Hot or Cold Therapy					
Product Name		Pack Size	Storage	Packs	Ref No.
First Ice® Direct Stic	ct Stick™	6" x 12" -	Zip-Lock	2	130-0612
Cold Therapy	Packs		Direct Freeze Package (DFP)	4	144-0612
First Gel® Dire		6" x 12"	Zip-Lock	4	230-0612

Note: DFP decreases pack freeze time and facilitates freezer storage

© 2023 Professional Products, Inc. www.ezywrap.com

Internated Heter Oald Theorem

Made in the USA R&ID# \*286724\*

54 Hugh Adams Rd., Defuniak Springs, FL 32435 National: (800) 234-9004

International: (850) 892-5731

Fax: (800) 274-9006



# UNIVERSAL KNEF WRAP

### INDICATIONS:

Patient Population: Adults and Children with identified indications

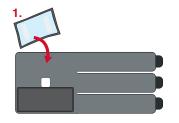
- Post-Operative pain and inflammation
- · Post-Injury pain and inflammation
- · Rehabiliation pain and inflammation
- Acute knee injuries (muscle sprains, strains, contusions, ligament tear, meniscus tear)
- · Chronic knee conditions (arthritis, tendonitis, bursitis, instability, ligament tightness)

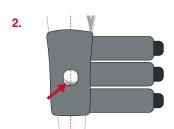
WARNING: This product is intended for single-patient use at the direction of a medical professional and does not prevent or reduce the risk of injury. Do Not Over Tighten. If you experience a sudden increase in pain, numbness, or unusual activity with this device, discontinue use immediately and consult your healthcare provider.

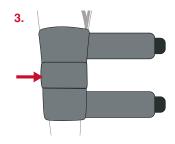
CAUTION: Review all instructions included with Hot or Cold Therapy, First Ice® or First Gel® before use. Hot or Cold Therapy is intended for external use only.

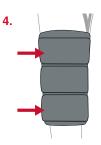
CARE: Hand-wash using a mild detergent. Rinse thoroughly. Air Dry only. Do not tumble dry.











6.



- Place Direct Stick<sup>™</sup> pack(s) on desired wrap area with a black barrier facing the skin
- 2. Place wrap with hole centered on kneecap
- 3. Wrap middle strap around leg and secure
- 4. Wrap calf and thigh straps
- **5.** Adjust the straps to desired compression

## **Optional Adjustments**

6. Place extender strap for additional size

**Note:** This system is intended to be applied over any post-operative dressing when present.