

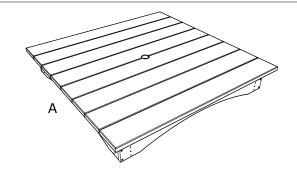
Tools Required

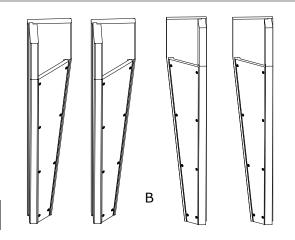
#2 Square Drive Bit (Not Included)

Parts List

- 1 (A) Top
- 4 (B) Legs Hardware

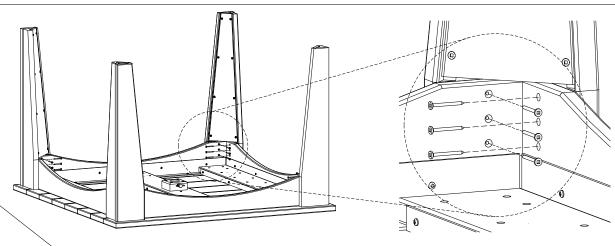
24 - 1 1/2" Screws

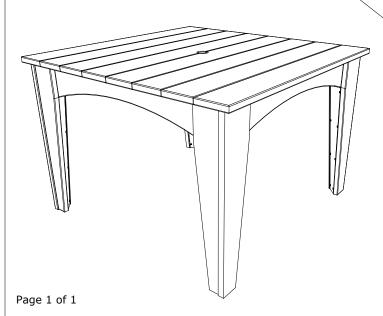






Place (A) Top on a soft Blanket to prevent Scratching, Assemble (B) Legs to (A) Top using 6 - 1 1/2" Screws per Corner in predrilled Holes, Be sure to match all Numbers & or Letters.







44 Square Island Dining Table Assembly Instructions

12/13/ 2017

R.M.