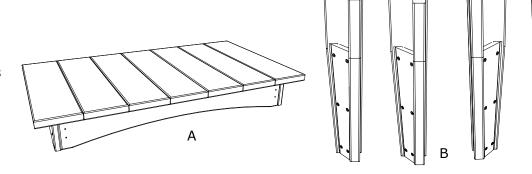


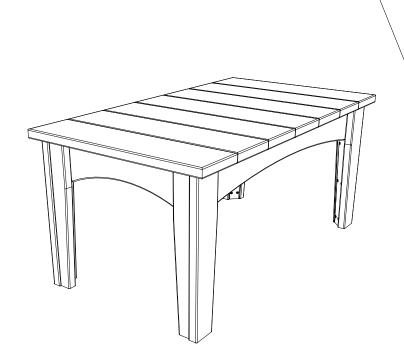
**Tools Required** 

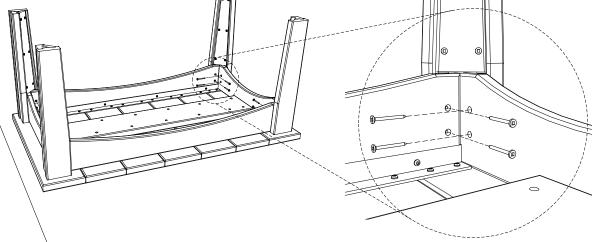
#2 Square Drive Bit (Not Included) Parts List 1 - (A) Top 4 - (B) Legs

Hardware 16 - 1 1/2" Screws



1. Lay (A) Top on a Soft Blanket to Prevent Scratches. Assemble (B) Legs to (A) Top using 4 - 1 1/2" Screws per Corner in predrilled holes. Be sure to match all Numbers & or Letters.







Island Coffee Table Assembly Instructions

10/18/ 2017

R.M.

Page 1 of 1