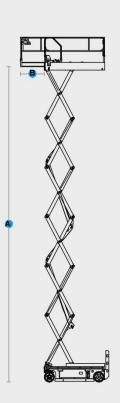
## **Electric Series Scissor Lifts 1012SE (3346SE)** Complies with ISO/CE/ANSI/AS/CU-TR/KCS standards

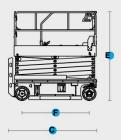


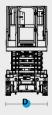
| Model   |               | 1012E (3346SE)      |
|---|---------------|---------------------|
| Dimension                                     | าร            |                     |
| Max Working Height                            |               | 12m                 |
| A Max Platform Height                         |               | 10m                 |
| B Max Horizontal Extension                    |               | 0.9m                |
| C Length-Stowed                               |               | 2.45m               |
| D Width-Stowed                                |               | 1.17m               |
| Height-<br>Stowed                             | Rail Folded   | 1.86m               |
|   | E Fixed Rails | 2.48m               |
| F Wheelbase                                   |               | 1.88m               |
| Ground Clearance<br>(Pothole Guard Stowed)    |               | 0.1m                |
| Ground Clearance<br>(Pothole Guard Deployed)  |               | 25mm                |
| Platform Dimensions (LxWxH)                   |               | 2.30m x 1.5m x 1.1m |
| Performance                                   |               |                     |
| Platform Allowable Occupants (Indoor/Outdoor) |               | 2 Persons/1 Persons |
| Platform Capacity                             |               | 320kg               |
| Drive Speed-Stowed                            |               | 4km/h               |
| Drive Speed-Raised                            |               | 0.8km/h             |
| Elevation Time (Unloaded)                     |               | 53s~58s             |
| Decent Time (Unloaded)                        |               | 40s~45s             |
| Gradeability                                  |               | 25%                 |
| Turning Radius<br>(Inside/Outside)            |               | 0/2.35m             |
| Tilt Rating (Front to Back/Side to Side)      |               | 3°/1.5°             |
| Tyres-soli                                    | d             | 380x125mm           |
| Power   |               |                     |
| Batteries                                     |               | 6V x 4/240Ah        |
| Power Source                                  |               | 24V DC              |
| Drive Mode                                    |               | Motor, front-wheel  |
| Charger Input/Output                          |               | 100~240V AC/30A     |
| Hydraulic System Capacity                     |               | 34L                 |
| Weight  |               |                     |
| Weight (Indoor/Outdoor)                       |               | 2,645kg/2,815kg     |

| Sta               | indard Features                                |  |
|-------------------|--|--|
| •                 | Maintenance-free battery                       |  |
| •                 | Proportional control                           |  |
| 1                 | Bumper rail                                    |  |
| •                 | 4 x 2 drive                                    |  |
| 1                 | Non-marking tyres                              |  |
| •                 | Integrated hand shield                         |  |
| 1                 | Automatic braking system                       |  |
| •                 | Emergency lowering system                      |  |
| •                 | Emergency stop (at platform & ground controls) |  |
| •                 | Fault diagnosis system                         |  |
| 1                 | Tilt protection                                |  |
| •                 | Automatic pothole guard                        |  |
| 1                 | Drive at full height                           |  |
| •                 | Forklift pocket and lifting eyes               |  |
| 1                 | Electrophoresic paint technology               |  |
| 1                 | Foldable guardrail                             |  |
| •                 | Overloading sensing system                     |  |
| Optional Features |  |  |
| •                 | Overhead anti-collision device                 |  |

- AC power to platform
- Headlight
- RCBO









Auslift Equipment Pty. Ltd. (Australia) Factory 2/2-4 Souffi Place Dandenong South, Vic 3175 T: (03) 9702 7977 E: sales@auslift.com.au www.auslift.com.au

## SINOBOOM