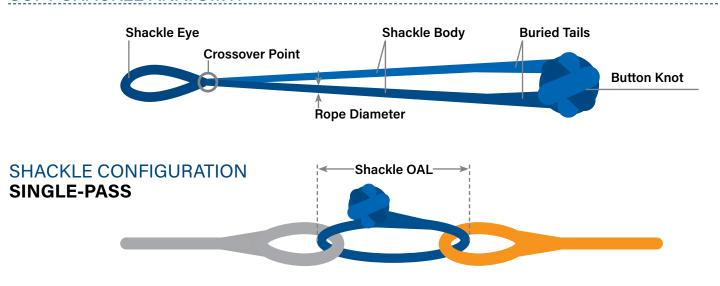
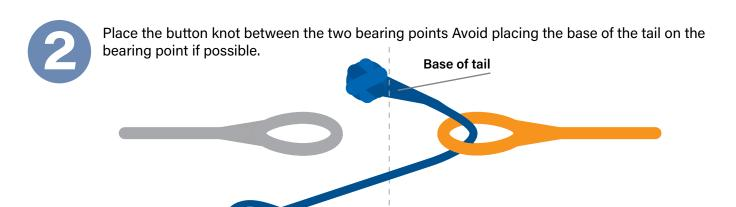
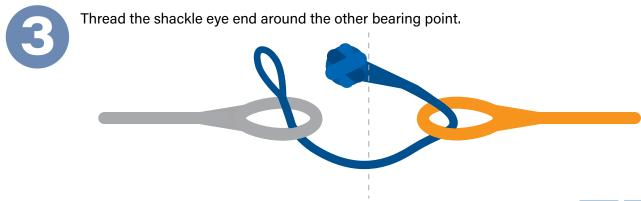
Link-It installation instructions

SOFT SHACKLE ANATOMY:











Widen the shackle eye by pulling on the penetrating leg at the crossover point. Pull until the eye can fit over the button knot.





5

Place the eye over the knot and rest the knot close to the crossover point. Secure the eye by pulling the same body leg in the opposite direction. Tighten the eye by hand.





6

FINISHED SINGLE PASS INSTALLATION. As the shackle is loaded the legs will adjust and balance.



