

Men's





Upon arrival to Lake Atitlán, the local handcrafted artisan work attracts each and every eye. One of many things Mayans are rightly proud of is their artisan work which is sold in many forms worldwide. For some Guatemalan business owners, this line of work is an unreliable source of income, as it ebbs and flows with tourism.

Atitlán Leather was founded in attempt to alleviate this vulnerability workers experience, by facilitating the creation and worldwide distribution of these unmatched leather products. To this end, Atitlán Leather unites very affordable quality handcrafted leather goods with logistics expertise and great customer service, to ensure every purchase is an enjoyable experience.

Please follow all instructions very carefully, fill out the form, and send it back to walter@atitlanleather.com

If you have any questions please don't hesitate to ask.

1 Client details

	First Name:	Surname:
	Address:	
	City:	State:
	Zip Code:	Country:
	Shipping phone number:	Email:

5 Atitlán Leather


Which type of leather would you like?

suede, Soft to the touch, a bit more malleable.

full grain, If you want a tough shoe, this is for you.

Please choose at least two different types of leather just in case your first preference is not available. Indicate this by entering the number in the space provided.





4 Sizing

a. Stand up straight with your feet close together while someone else traces the outline of your foot on a blank sheet of paper. Make sure to keep the pencil straight up and down.

* I would like to customize the size of both shoes because one of my feet is much bigger than the other. (There is an additional \$10 fee):

Yes (\$10,00)

No (\$0,00)

Feet swell throughout the day. It's best to measure in the middle of the day.

Measure both feet. Make sure to give us the measurement for the larger foot.

Just in case you're in desperate need of a measuring tape we've included one on page 13. Simply print it out, cut, and tape together!

Don't forget to indicate unit of measurement inches or cm.

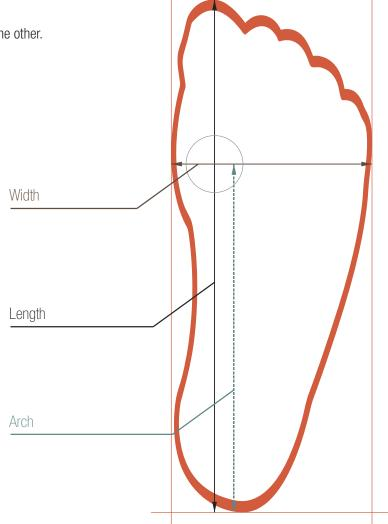
cm

inches

Width

Length

Arch



Special Sizing for Both Shoes / Feet

(There is an additional \$10 fee)

a. Stand up straight with your feet close together while someone else traces the outline of your foot on a blank sheet of paper. Make sure to keep the pencil straight up and down.

Feet swell throughout the day. It's best to measure in the middle of the day.

Just in case you're in desperate need of a measuring tape we've included one on page 13. Simply print it out, cut, and tape together!

Don't forget to indicate unit of measurement inches or cm.

cm

inches

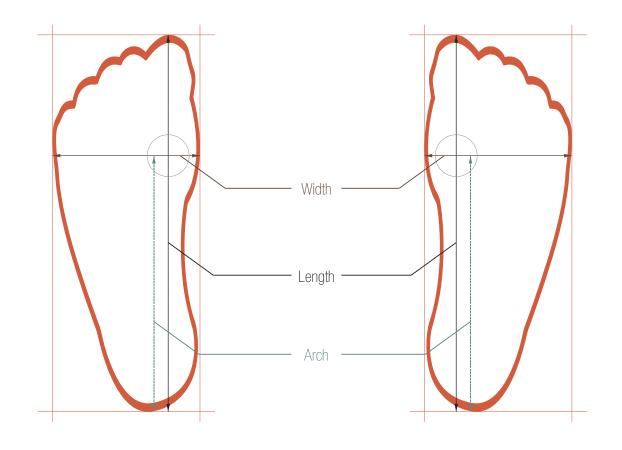
Left Foot:

Right Foot:

Width

Length

Arch





Yes

No

6 Other requests

If you have any specific requests please mention them in the box below:

To complete the form, please save the PDF document and send it to walter@atitlanleather.com

"File > Save as "

0	1	2	3	4	5	6	7	8	9	10	11	1	12	13	14	15	16	17	18	19	20	21	22	
o 			1		2			3						5		6			7		8			

