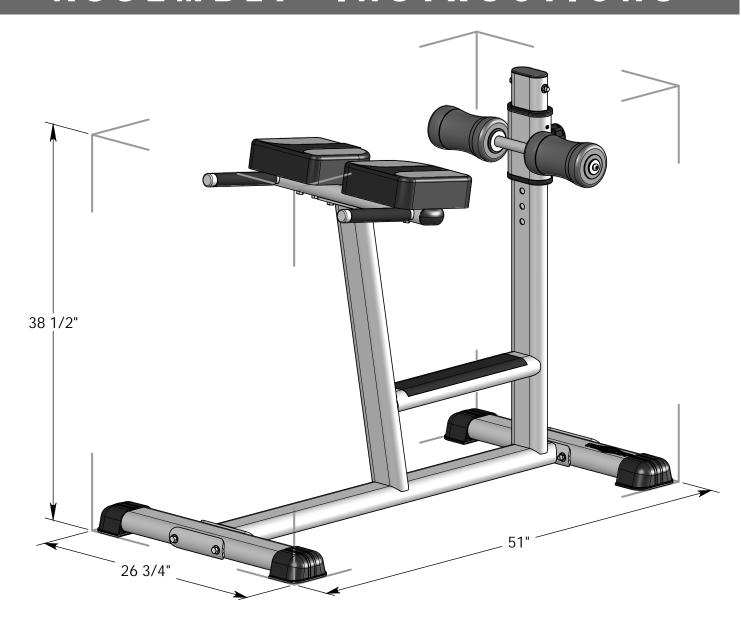
# ASSEMBLY INSTRUCTIONS



# **RRC-315**

# **Roman Chair**

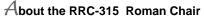


TuffStuff Fitness Equipment, Inc. 1325 E. Franklin Avenue

1325 E. Franklin Avenue Pomona, CA 91766, USA 09-629-1600 Fax: 909-629

Ph: 909-629-1600 Fax: 909-629-4967 E-mail: service@tuffstuff.net Net: www.tuffstuff.net

#### Introduction



Congratulations on your new purchase of the **Roman Chair**. We hope you are completely satisfied with this product and wish you many years of enjoyment.

### TuffStuff Equipment

This Tuffstuff product has been built to precise quality standards and has been carefully packaged to ensure that damage will not occur during shipment. The Home Lifetime Warranty and signature indicating final inspection has been conducted by our line foreman, is an expression of our confidence in the completeness, the materials, and workmanship of this product.

### $\mathcal{R}$ egistration Card

To avoid unnecessary delays in warranty service and to insure that a permanent record of your purchase is on file with our factory, be sure to complete the warranty registration card and send it to TuffStuff Fitness Equipment today.

# Specifications

Maximum Wt. Capacity - 230 lbs.
 Total Machine Weight - 85 lbs.

Footprint (LWH) - See Front Cover.

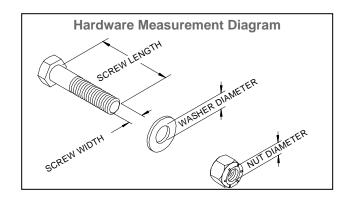
**Note:** Due to continuing product improvements, specifications and designs are subject to change without notice.

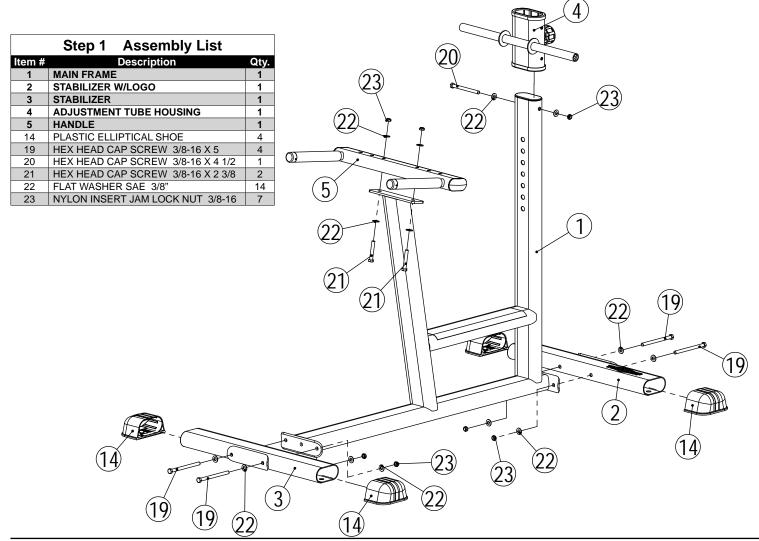
#### ${\cal P}$ rior to the Assembly of the Roman Chair

We advise you to consult your local TuffStuff retailer if you should have a question or problem regarding the proper assembly of this unit.

#### $\mathcal{T}$ ool Requirements

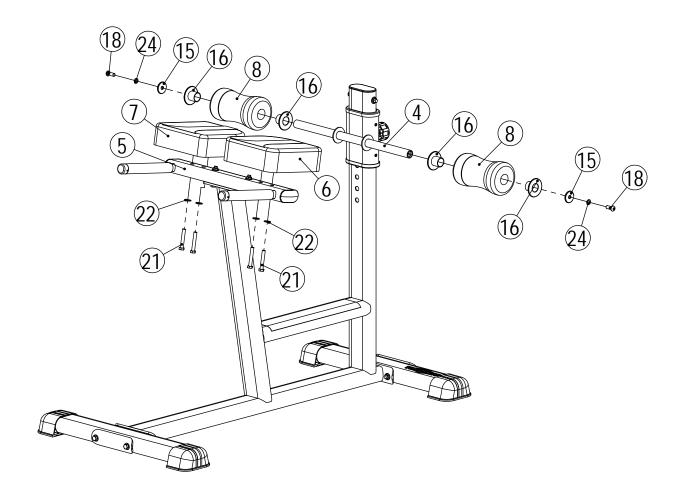
- 1. One 9/16" combination wrench
- 2. One ratchet
- 3. One 9/16" socket
- 4. Rubber Mallet
- 5. Windex or household glass cleaner
- 6. Measuring tape
- 7. Utility knife







	Step 2 Assembly List	
Item #	Description	Qty.
6	ABDOMEN PAD LEFT SIDE	1
7	ABDOMEN PAD RIGHT SIDE	1
8	FOAM FOOT ROLL 1 X 4 X 7 W/VINYL	2
15	ALUMINUM WASHER .390 X 1.500 X .150	2
16	FOAM ROLL 1" NYLINER BUSHING	4
18	BUTTON HEAD SCREW 3/8-16 X 1	2
21	HEX HEAD CAP SCREW 3/8-16 X 2 3/8	4
22	FLAT WASHER SAE 3/8"	4
24	SPLIT LOCK WASHER 3/8"	2



RRC-315 Roman Chair 3

# COLOR CHART BOLD FONT = SUB-ASSEMBLY PARTS BLACK= HARDWARE

# RRC-315 Parts List

TURESTUFF

ITEM	DESCRIPTION	REV	PART NO.	QTY
1	MAIN FRAME	0	UP5342	1
2	STABILIZER W/LOGO	0	UP5343	1
3	STABILIZER	0	UP5344	1
4	ADJUSTMENT TUBE HOUSING	0	UP5345	1
5	HANDLE	0	UP5346	1
6	ABDOMEN PAD LEFT SIDE	0	UP5347	1
7	ABDOMEN PAD RIGHT SIDE	0	UP5348	1
8	FOAM FOOT ROLL 1 X 4 X 7 W/VINYL	0	UP3785	2
9	RUBBER GRIP 1 ID X .125 X 8		BNH0966	2
10	PLASTIC INSERT ELLIPTICAL GUIDE (2 3/8 X 4 3/4)		BNH2062	2
11	PLASTIC INSERT CAP ELLIPTICAL 2 X 4		BNH1794	1
12	PLASTIC INSERT CAP ELLIPTICAL 1 1/2 X 3		BNH1795	2
13	ALUMINUM CAP 1.020" RD (CAP-100)		BNH0537	2
14	PLASTIC HORIZONTAL ELLIPTICAL SHOE		BNH1847	4
15	ALUMINUM WASHER .390 X 1.500 X .150		BNH1541	2
16	FOAM ROLL 1" NYLINER BUSHING		BNH2025	4
17	SOCKET SET SCREW ALLOY 10-32 X 1/8		BNH0473	4

ITEM	DESCRIPTION	PART NO.	QTY
18	BUTTON HEAD SOCKET CAP SCREW Z/P 3/8-16 X 1	BNH2033	2
19	HEX HEAD CAP SCREW GR-5 Z/P 3/8-16 X 5	BNH2051	4
20	HEX HEAD CAP SCREW GR-5 Z/P 3/8-16 X 4 1/2	BNH2052	1
21	HEX HEAD CAP SCREW GR-5 Z/P 3/8-16 X 2 3/8	BNH2043	6
22	FLAT WASHER SAE Z/P 3/8"	BNH2030	18
23	NYLON INSERT JAM LOCK NUT Z/P 3/8-16	BNH2026	7
24	SPLIT LOCK WASHER Z/P 3/8"	BNH2032	2
25	HEX KEY ALLOY 3/32"	BNH0372	1
26	HEX KEY ALLOY 7/32"	BNH0575	1
27	FLAT PHILLIPS MACHINE SCREW 8-32 X 1/4	BNH0408	1
28	FLAT PHILLIPS SCREW ZINC # 2 X 1/2	BNH1480	2
29	SAFETY TAPE ANTI-SLIP 4 X 15 3/4	BNH2115	1
30	TURN/PULL PIN W/KNOB AND LOCK	BNH0989	1
31	TUFFSTUFF LOGO ALUMINUM SMALL	BNH1323	1
32	DECAL-CAUTION WEIGHT TRAINING SAFETY	BNH0126	1
33	DECAL-IMPORTANT FOR BEST PERFORMANCE	BNH1894	1
34	DECAL-DANGER INSTALL SAFETY BOLT	BNH0622	1

