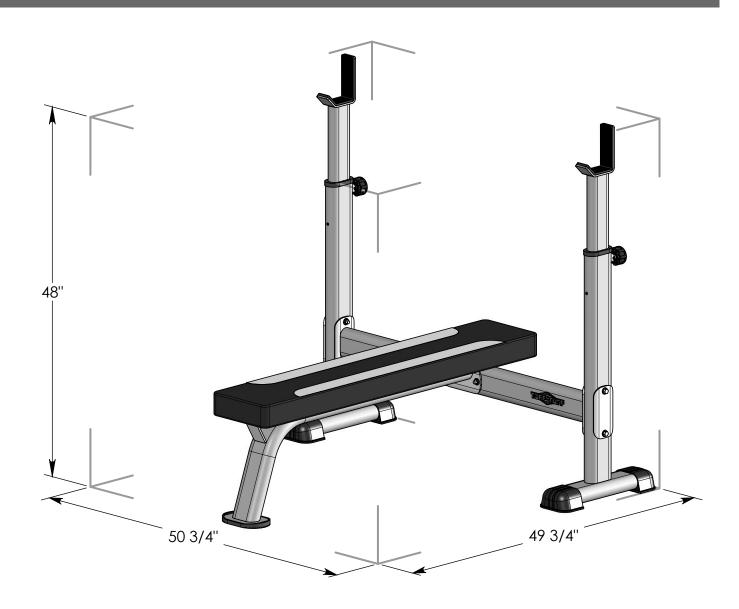
# ASSEMBLY INSTRUCTIONS



## **ROB-311**

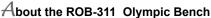
# **Olympic Bench**



TuffStuff Fitness Equipment, Inc. 1325 E. Franklin Avenue

1325 E. Franklin Avenue
Pomona, CA 91766, USA
Ph: 909-629-1600 Fax: 909-629-4967
E-mail: service@tuffstuff.net Net: www.tuffstuff.net

#### Introduction



Congratulations on your new purchase of the **Olympic Bench**. We hope you are completely satisfied with this product and wish you many years of enjoyment.

#### TuffStuff Equipment

This Tuffstuff product has been built to precise quality standards and has been carefully packaged to ensure that damage will not occur during shipment. The Home Lifetime Warranty and signature indicating final inspection has been conducted by our line foreman, is an expression of our confidence in the completeness, the materials, and workmanship of this product.

#### $\mathcal{R}$ egistration Card

To avoid unnecessary delays in warranty service and to insure that a permanent record of your purchase is on file with our factory, be sure to complete the warranty registration card and send it to TuffStuff Fitness Equipment today.

#### Specifications

Maximum Wt. Capacity - 600 lbs.
 Total Machine Weight - 100 lbs.

3. Footprint (LWH) - See Front Cover.

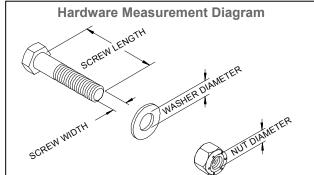
**Note:** Due to continuing product improvements, specifications and designs are subject to change without notice.

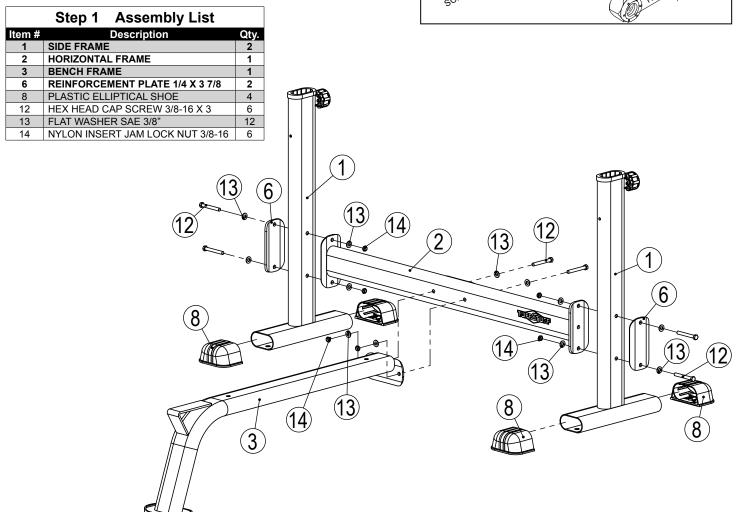
#### ${\mathcal P}$ rior to the Assembly of the Olympic Bench

We advise you to consult your local TuffStuff retailer if you should have a question or problem regarding the proper assembly of this unit.

#### $\mathcal{T}$ ool Requirements

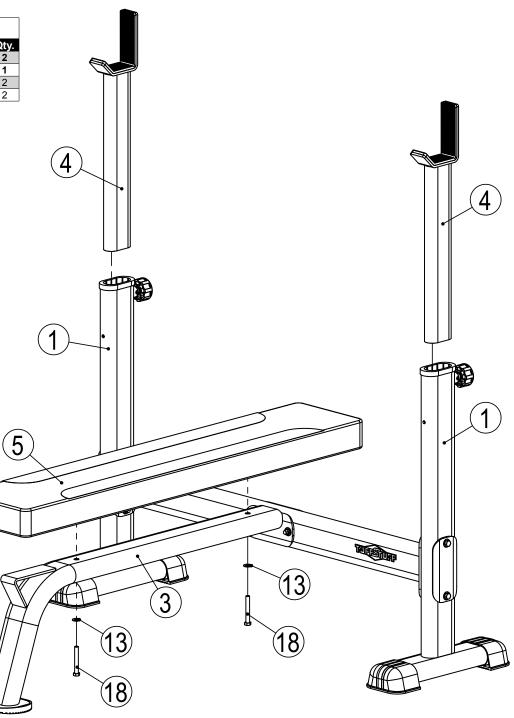
- 1. One 9/16" combination wrench
- 2. One ratchet
- 3. One 9/16" socket
- 4. Rubber Mallet
- 5. Windex or household glass cleaner
- 6. Utility knife







	Step 2 Assembly List	
Item #	Description	Qty.
4	ADJUSTABLE SADDLE	2
5	UPH PAD	1
13	FLAT WASHER SAE 3/8"	2
18	HEX HEAD CAP SCREW 3/8-16 X 2 3/4	2



### COLOR CHART

BOLD FONT = SUB-ASSEMBLY PARTS

BLACK= HARDWARE

### ROB-311 Parts List

REVO

ITEM	DESCRIPTION	REV	PART NO.	QTY	ľ
1	SIDE FRAME	0	UP4980	2	
2	HORIZONTAL FRAME	0	UP4981	1	
3	BENCH FRAME	0	UP4982	1	
4	ADJUSTABLE SADDLE	0	UP4983	2	
5	UPH PAD	0	UP3839	1	
6	REINFORCEMENT PLATE 1/4 X 3 7/8 X 6 3/4	0	UP3722	2	
7	PLASTIC INSERT ELLIPTICAL GUIDE (2X4)		BNH1760	2	
8	PLASTIC HORIZONTAL ELLIPTICAL SHOE		BNH1847	4	
9	RUBBER FOOT FOR 6 X 4 1/4 PLATE		BNH1647	1	
10	PREVENT SLIDE BUMPER		BNH02092	2	
11	TURN/PULL PIN W/KNOB AND LOCK		BNH0989	2	

ITEM	DESCRIPTION	PART NO.	QTY
12	HEX HEAD CAP SCREW GR-5 Z/P 3/8-16 X 3	BNH2046	6
13	FLAT WASHER SAE Z/P 3/8"	BNH2030	14
14	NYLON INSERT JAM LOCK NUT Z/P 3/8-16	BNH2026	6
15	FLAT PHILLIPS MACHINE SCREW 8-32 X 1/4	BNH0408	2
16	FLAT PHILLIPS SCREW ZINC # 2 X 1/2	BNH1480	2
17	LITHIUM GREASE SMALL CONTAINER	BNH0705	1
18	HEX HEAD CAP SCREW GR-5 Z/P 3/8-16 X 2 3/4	BNH2045	2
19	TUFFSTUFF LOGO ALUMINUM SMALL	BNH1323	1
20	DECAL-CAUTION WEIGHT TRAINING SAFETY	BNH0126	1
21	DECAL-IMPORTANT FOR BEST PERFORMANCE	BNH1894	2

