

# Flat / Incline Ladder Bench



Ph: 909-629-1600 Fax: 909-629-4967 E-mail: service@tuffstuff.net Net: www.tuffstuff.net

# AMERICA'S PREMIER EXERCISE EQUIPMENT

#### Introduction

#### About the RLB-325 Flat / Incline Ladder Bench

Congratulations on your new purchase of the **Flat / Incline Ladder Bench**. We hope you are completely satisfied with this product and wish you many years of enjoyment.

#### $\mathcal{T}$ uffStuff Equipment

This Tuffstuff product has been built to precise quality standards and has been carefully packaged to ensure that damage will not occur during shipment. The Home Lifetime Warranty and signature indicating final inspection has been conducted by our line foreman, is an expression of our confidence in the completeness, the materials, and workmanship of this product.

### ${\cal R}$ egistration Card

To avoid unnecessary delays in warranty service and to insure that a permanent record of your purchase is on file with our factory, be sure to complete the warranty registration card and send it to TuffStuff Fitness Equipment today.

## $\mathcal{S}$ pecifications

- 1. Maximum Wt. Capacity 250 lbs.
- 2. Total Machine Weight 82 lbs.
- 3. Footprint (LWH) See Front Cover.

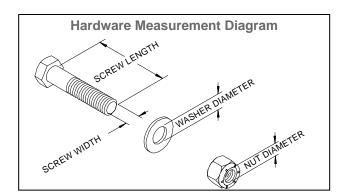
Note: Due to continuing product improvements, specifications and designs are subject to change without notice.

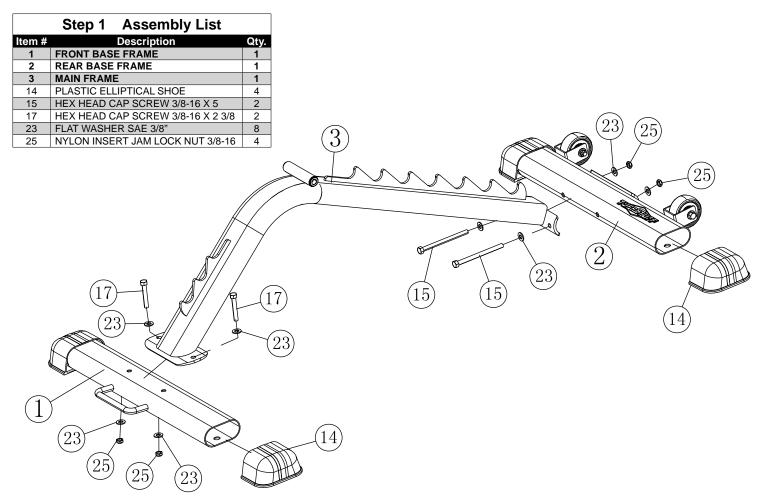
### ${\cal P}$ rior to the Assembly of the Flat / Incline Ladder Bench

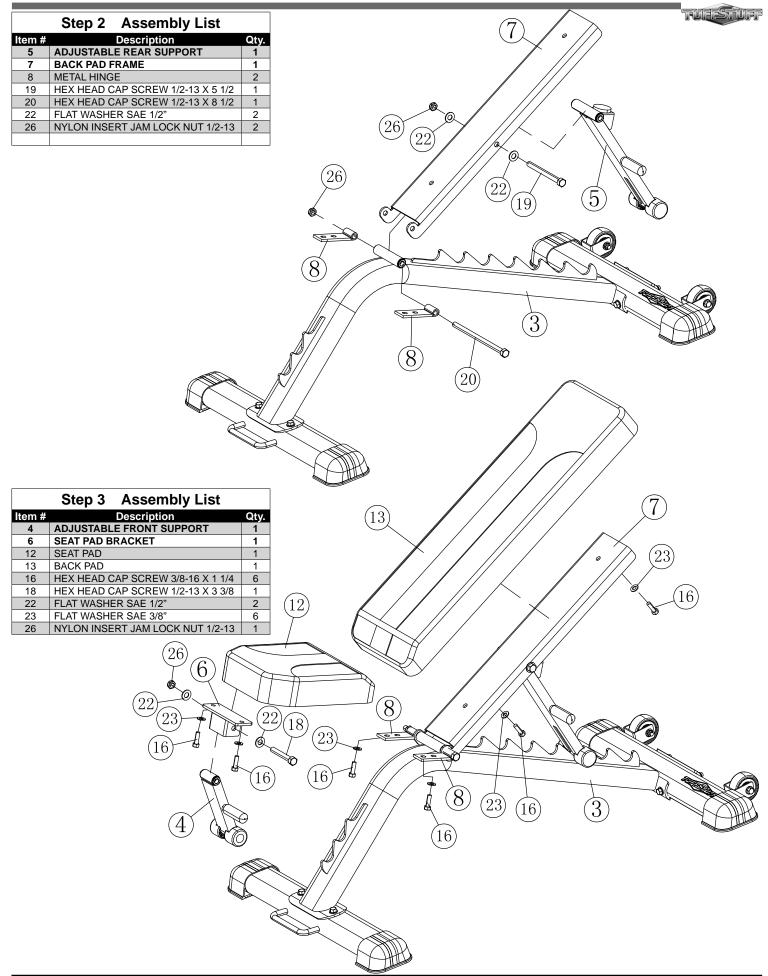
We advise you to consult your local TuffStuff retailer if you should have a question or problem regarding the proper assembly of this unit.

#### Tool Requirements

- 1. One 3/4" combination wrench
- 2. One 9/16" combination wrench
- 3. One ratchet
- 4. One 3/4" socket
- 5. One 9/16" socket
- 6. Rubber Mallet
- 7. Windex or household glass cleaner
- 8. Utility knife







#### **COLOR CHART BOLD FONT = SUB-ASSEMBLY PARTS BLACK= HARDWARE**

HEX HEAD CAP SCREW GR-5 Z/P 3/8-16 X 5

1

2

3

4

5

6

7

8

9

15

## **RLB-325** Parts List

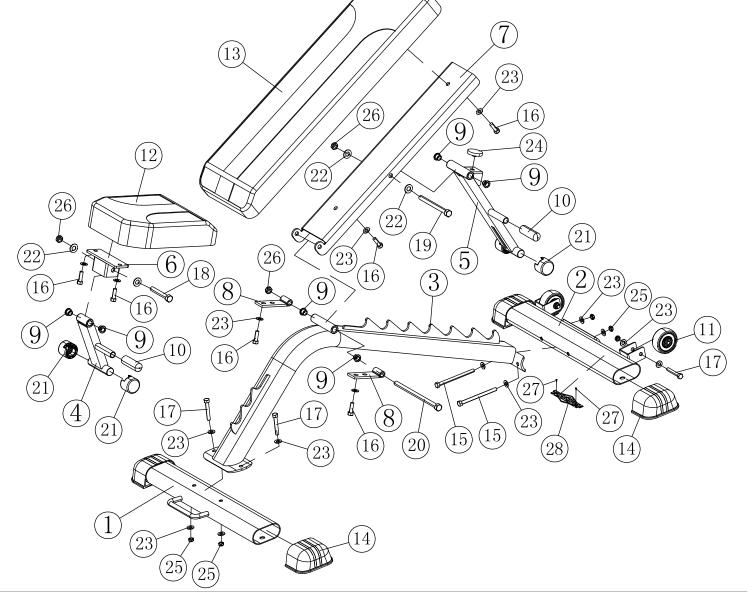
REV0 PART NO. QTY ITEM ITEM DESCRIPTION REV DESCRIPTION PART NO. FRONT BASE FRAME 0 UP5362 1 16 HEX HEAD CAP SCREW GR-5 Z/P 3/8-16 X 1 1/4 BNH2038 1 17 REAR BASE FRAME 0 UP5363 HEX HEAD CAP SCREW GR-5 Z/P 3/8-16 X 2 3/8 BNH2043 18 MAIN FRAME 0 UP5364 1 HEX HEAD CAP SCREW GR-5 Z/P 1/2-13 X 3 3/8 BNH2047 ADJUSTABLE FRONT SUPPORT UP5365 1 19 0 HEX HEAD CAP SCREW GR-5 Z/P 1/2-13 X 5 1/2 BNH2066 ADJUSTABLE REAR SUPPORT UP5366 1 20 HEX HEAD CAP SCREW GR-5 Z/P 1/2-13 X 8 1/2 BNH2087 0 SEAT PAD BRACKET 0 UP5367 1 21 NYLON GUIDE Ø1 X 1 13/16 X 1 3/8 BNH2118 BACK PAD FRAME 1 22 FLAT WASHER SAE Z/P 1/2 BNH2031 0 UP5313 METAL HINGE BNH0046 2 23 FLAT WASHER SAE Z/P 3/8" BNH2030 BRONZE BUSHING 1/2 X 5/8 X 1/2 X 7/8 X 1/8 BNH0528 6 24 URETHANE BUMPER 1 3/4 BNH0229 10 RUBBER GRIP 3/4 ID X .125 X 3 1/8 BNH2117 2 25 NYLON INSERT JAM LOCK NUT Z/P 3/8-16 BNH2026 11 BLACK WHEEL 3/8 X 3 X 1 1/4 W/BEARING BNH0300 2 26 NYLON INSERT JAM LOCK NUT Z/P 1/2-13 BNH2027 12 SEAT PAD UP5368 1 27 FLAT PHILLIPS SCREW ZINC # 2 X 1/2 BNH1480 BACK PAD UP4978 1 TUFFSTUFF LOGO ALUMINUM SMALL BNH1323 13 28 14 PLASTIC HORIZONTAL ELLIPTICAL SHOE BNH1847 4 29 DECAL-CAUTION WEIGHT TRAINING SAFETY ... BNH0126

BNH2051

2

30

DECAL-WARNING ATTENTION USERS! MOVING.



TURSIU

QTY

6

4

1

1

1

4 4

18

1

6

3

2

1

1

1

BNH1895