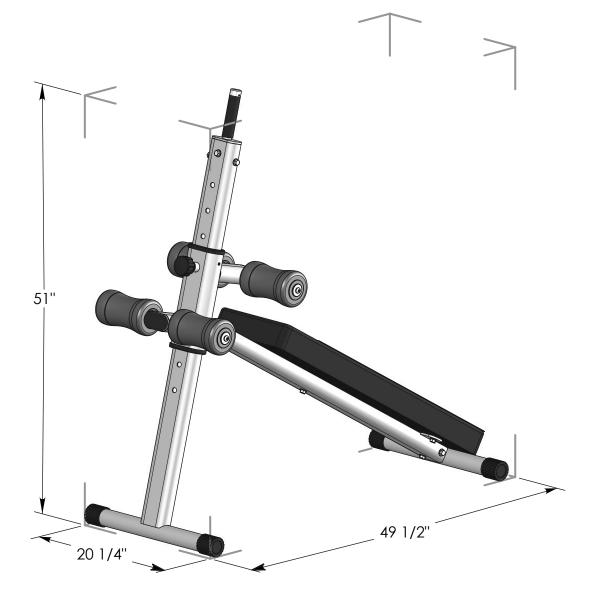
ASSEMBLY INSTRUCTIONS



RAB-335

Adjustable Abdominal Bench



E-mail: service@tuffstuff.net Net: www.tuffstuff.net

AMERICA'S PREMIER EXERCISE EQUIPMENT

Introduction

$\mathcal A$ bout the RAB-335 Adjustable Abdominal Bench

Congratulations on your new purchase of the **Adjustable Abdominal Bench**. We hope you are completely satisfied with this product and wish you many years of enjoyment.

\mathcal{T} uffStuff Equipment

This Tuffstuff product has been built to precise quality standards and has been carefully packaged to ensure that damage will not occur during shipment. The Home Lifetime Warranty and signature indicating final inspection has been conducted by our line foreman, is an expression of our confidence in the completeness, the materials, and workmanship of this product.

${\cal R}$ egistration Card

To avoid unnecessary delays in warranty service and to insure that a permanent record of your purchase is on file with our factory, be sure to complete the warranty registration card and send it to TuffStuff Fitness Equipment today.

Specifications

- 1. Maximum Wt. Capacity 200 lbs.
- 2. Total Machine Weight
- 3. Footprint (LWH)
- 72 lbs.
- H) See Front Cover.

Note: Due to continuing product improvements, specifications and designs are subject to change without notice.

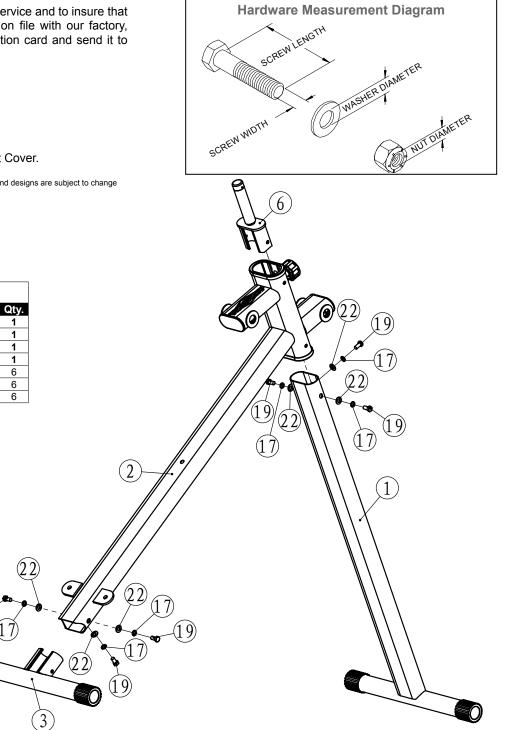
	Step 1 Assembly List			
Item #	Description	Qty.		
1	FRONT FRAME			
2	MAIN FRAME			
3	BASE FRAME	1		
6	HANDLE	1		
17	SPLIT LOCK WASHER 3/8"	6		
19	HEX HEAD CAP SCREW 3/8-16 X 3/4	6		
22	FLAT WASHER SAE 3/8"	6		

 $\mathcal P$ rior to the Assembly of the Adjustable Abdominal Bench

We advise you to consult your local TuffStuff retailer if you should have a question or problem regarding the proper assembly of this unit.

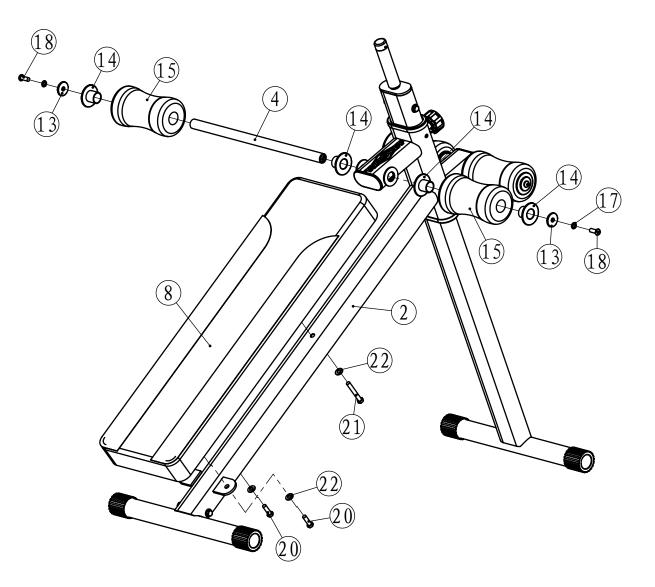
\mathcal{T} ool Requirements

- 1. One ratchet
- 2. One 9/16" socket
- 3. Rubber Mallet
- 4. Windex or household glass cleaner
- 5. Measuring tape
- 6. Utility knife





	Step 2 Assembly List	
Item #	Description	Qty.
4	FOOT ROLL TUBE 1 X 19 1/4	2
8	BACK PAD	1
13	ALUMINUM WASHER .390 ID X 1.5 OD	4
14	FOAM ROLL 1" NYLINER BUSHING	8
15	FOAM FOOT ROLL 1 X 4 X 7	4
17	SPLIT LOCK WASHER 3/8"	4
18	BUTTON HEAD SCREW 3/8-16 X 1	4
20	HEX HEAD CAP SCREW 3/8-16 X 1 1/4	2
21	HEX HEAD CAP SCREW 3/8-16 X 2 3/4	1
22	FLAT WASHER SAE 3/8"	3



COLOR CHART					
BOLD FONT = SUB-ASSEMBLY PARTS					
BLACK= HARDWARE					

RAB-335 Parts List

BLACK= HARDWARE			Par	REV0				
М	DESCRIPTION	REV	PART NO.	QTY	ITEM	DESCRIPTION	PART NO.	Q
-		0	UP3974	1		SOCKET SET SCREW ALLOY 10-32 X 1/8	BNH0473	
-		0	UP3975	1		SPLIT LOCK WASHER Z/P 3/8"	BNH2032	1
-		0	UP3976	1	18	BUTTON HEAD SOCKET CAP SCREW Z/P 3/8-16 X 1	BNH2033	
-	FOOT ROLL TUBE 1 X 19 1/4	0	UP3977	2	19	HEX HEAD CAP SCREW GR-5 Z/P 3/8-16 X 3/4	BNH2036	
-	PLASTIC INSERT ELLIPTICAL GUIDE (2 3/8	· · · · ·	BNH2062	2	20	HEX HEAD CAP SCREW GR-5 Z/P 3/8-16 X 1 1/4	BNH2038	
_		0	UP3978	1	21	HEX HEAD CAP SCREW GR-5 Z/P 3/8-16 X 2 3/4	BNH2045	
	TURN/PULL PIN W/KNOB AND LOCK	-	BNH0989	1	22	FLAT WASHER SAE Z/P 3/8"	BNH2030	
		0	UP3979	1	23	FLAT PHILLIPS MACHINE SCREW 8-32 X 1/4	BNH0408	
_	PLASTIC CAP W/GROOVE 2" RD BLACK		BNH0689	4		FLAT PHILLIPS SCREW ZINC # 2 X 1/2	BNH1480	-
10 PLASTIC INSERT CAP ELLIPTICAL 2 X 4 11 RUBBER GRIP 1 ID X .125 X 5 12 ALUMINUM CAP 1.020" RD (CAP-100)		BNH1794		25 26	HEX KEY ALLOY 3/32" HEX KEY ALLOY 7/32"	BNH0372 BNH0575		
		BNH0957 BNH0537	1	20	TUFFSTUFF LOGO ALUMINUM SMALL	BNH0373 BNH1323		
-	ALUMINUM WASHER .390 ID X 1.500 OD X .	150 THK		4	28	DECAL-CAUTION WEIGHT TRAINING SAFETY	BNH0126	
_		130 1110	BNH2025	8	29	DECAL-IMPORTANT FOR BEST PERFORMANCE	BNH1894	
4 FOAM ROLL 1" NYLINER BUSHING 5 FOAM FOOT ROLL 1 X 4 X 7 W/VINYL		UP3785	。 4	30	DECAL-IMPORTANT FOR DEST PERFORMANCE DECAL-WARNING ATTENTION USERS! MOVING PARTS.	BNH1894 BNH1895		
				١		6		
))	(4)			(5) (7) 23 10		
			4					
	$(\overline{8})$							
		$\not\vdash$			$\sqrt{19}$			
				$\overline{\mathcal{I}}$				
				(20			
				2	0)			
	3 2	≁Φ` 2)		9)				

TURESTURF